2477 Third Avenue Site

BRONX, NEW YORK

Remedial Investigation Work Plan

BCP Site No. C203047

AKRF Project Number: 11160

Prepared for:

Jiten, LLC 30 Byrd Avenue Carle Place, NY 11514



AKRF, Inc. 440 Park Avenue South, 7th Floor New York, New York 10016 212-696-0670

MARCH 2010

TABLE OF CONTENTS

1.0	INTRODUCTION
2.0	SITE DESCRIPTION AND HISTORY1
2.1	Site Description and Surrounding Land Use1
2.2	Site Geology, Hydrogeology and Subsurface Characteristics
2.3	Nearby Areas of Public Concern2
2.4	Site History2
3.0	PREVIOUS INVESTIGATIONS
3.1	Field Notes and Product Recovery Data from 1984 to 19862
3.2	Baseline Acquisition Assessment Report
3.3	Phase I Environmental Site Assessment (2007)
3.4	Investigation Summary Report and Updated Investigation Summary Report – NYSDEC Spill 02-30034
3.5	Phase I Environmental Site Assessment (2009)
3.6	Limited Subsurface (Phase II) Investigation
4.0	FIELD PROGRAM
4.1	Field Program Summary5
4.2	Geophysical Survey
4.3	Soil Gas Sampling
4.4	Drilling of Soil Borings7
4.5	Monitoring Well Installation and Sampling8
4.	.5.1 Shallow Wells
4.	.5.2 Deep Wells
4.6	Monitoring Well Development9
4.7	Surveying9
4.8	Groundwater Analyses9
4.9	Surface Soil Sampling10
4.10	Quality Assurance / Quality Control
4.11	Management of Investigation-Derived Waste11
5.0	REPORTING REQUIREMENTS11
5.1	Remedial Investigation Report11
5.	.1.1 Description of Field Activities
5.	.1.2 Soil Boring Assessment
5.	.1.3 Groundwater Assessment
6.0	SCHEDULE OF WORK

FIGURES

Figure 1	Project Site Location
Figure 2	Site Plan
Figure 3	Sampling Locations by Soil Mechanics Drilling Corp. (1984)
Figure 4	Previous Investigation Soil Analytical Data
Figure 5	Previous Investigation Groundwater Analytical Data
Figure 6	Proposed Soil Boring Locations

APPENDICES

- Quality Assurance Project Plan Health and Safety Plan Schedule of Work Appendix A
- Appendix B Appendix C

1.0 INTRODUCTION

This Remedial Investigation Work Plan (RIWP) has been prepared by AKRF, Inc. (AKRF) on behalf of Jiten LLC (the Volunteer) for the 2477 Third Avenue Site (the project site or site). The site is located at 2477 Third Avenue in the Bronx, New York and is defined as Tax Block 2320, Lot 11. It should be noted that the applicant currently owns Block 2320, Lots 5 and 7 through 11 on the same block; however, only Lot 11 has been entered into the BCP. The site location is shown on Figure 1, and the detailed site layout is provided on Figure 2.

Previous investigations of the site include: a Baseline Acquisition Assessment Report (Delta Environmental Consultants, Inc., October 2002); two Phase I Environmental Site Assessments (AKRF, Inc., October 2007 and January 2009); two groundwater investigations (Advanced Site Restoration, LLC, Inc., December 2007 and September 2008); and a Limited Subsurface (Phase II) Investigation (AKRF, Inc., February 2009). These investigations were designed to identify potential on-site and off-site sources of contamination, and to delineate soil and groundwater contamination associated with the former Gaseteria service station on Lot 11.

Measurable free product was reported in several on-site monitoring wells between 1984 and 1986. The field observations and analytical data of subsequent investigations indicated that widespread hydrocarbon contamination existed throughout the site. Volatile organic compounds (VOCs), semi-volatile organic compounds (SVOCs) and metals were detected in soil and groundwater samples at concentrations that exceed the applicable New York State Department of Environmental Conservation (NYSDEC) Recommended Soil Cleanup Objectives (RSCOs). Gasoline-related hydrocarbons (including benzene, toluene, ethylbenzene and xylene and the gasoline additive MTBE) were detected in soil and groundwater. A plume consisting of gasoline-related hydrocarbons was identified migrating southeast from the former gasoline station. Regulatory records identified three 4,000-gallon gasoline underground storage tanks (USTs), one 4,000-gallon diesel UST and three 12,000-gallon gasoline underground storage tanks (USTs) at the site. These tanks were registered as closed and removed; however, field observations indicated that these tanks remained in place. Up to seven additional 550-gallon gasoline USTs are suspected to have been present at the site; however, these tanks were never registered with the NYSDEC. An active gasoline spill (NYSDEC Spill #02-30034) reported on January 31, 2002 exists for site. The locations of known and suspected tanks are provided on Figure 2.

This RIWP describes the procedure to continue the remedial investigation phase as a part of the Brownfield Cleanup Program (BCP). The objective is to collect additional geological data, complete additional delineation of known site contamination. The data compiled during the RIWP will be used to complete a Remedial Work Plan (RWP), which would be submitted to meet the requirements of the BCP. This RIWP provides a site history, specific investigative tasks and a schedule to complete soil and groundwater sampling. All work will be performed in accordance with this RIWP, which includes a Quality Assurance Project Plan (Appendix A) and the Health and Safety Plan (Appendix B).

2.0 SITE DESCRIPTION AND HISTORY

2.1 Site Description and Surrounding Land Use

The site is located at 2477 Third Avenue in the Bronx, New York and is defined as Tax Block 2320, Lot 11. The site is an approximately 0.214-acre parcel comprising the eastern portion of the city block bound to the north by East 136th Street, to the east by Third Avenue, to the south by East 135th Street and the Major Deegan Expressway, and to the west by Rider Avenue. The site is located in a commercial and industrial area characterized by a variety of warehouse, trucking,

auto repair, and manufacturing businesses. A New York City Housing complex (multi-level, elevator-assisted building) is located two blocks east of the site.

2.2 Site Geology, Hydrogeology and Subsurface Characteristics

The surface topography at the site is generally level. Based on reports compiled by the U.S. Geological Survey, Central Park, NY – NJ Quadrangle (1995), the property lies at an elevation of approximately 15 feet above the National Geodetic Vertical Datum of 1929 (an approximation of mean sea level). On-site investigations indicated that surficial soil beneath the site consists of fill materials underlain by sand (possibly native). The water table is approximately 7 to 10 feet below grade and flows in a southerly direction towards the Harlem River, approximately 800 feet west-southwest of the site. The site lies within the 500-year flood plain and the northwestern corner of the site lies within the 100-year flood plain.

A geotechnical investigation was conducted by D.K. Drilling of Bayside, New York in February 2009 over the entire block that included the advancement of six borings, two of which were on the project site (Lot 11). Bedrock was not encountered in the two borings advanced at the project site (Lot 11), which were advanced to depths of approximately 60 and 82 feet below grade.

2.3 Nearby Areas of Public Concern

The Jonathan D Hyatt Public Elementary School (P.S. 154) is located at 333 East 135th Street, approximately 1,500 feet east of the site.

2.4 Site History

Historic Sanborn fire insurance maps indicate that the site was occupied by a wagon yard in 1908. From 1951 through 1989, the site comprised a gasoline filling station. Currently, the site is vacant.

Throughout the development history of the site, the surrounding area was predominantly commercial and industrial with some residential properties. Several auto repair shops, factories, garages and filling stations were noted north of the site in the 1951 through 2006 maps.

A gasoline spill (Spill No. 0230034) was reported for the site to the NYSDEC on January 31, 2002. The spill was attributed to releases from on-site gasoline USTs; however, the exact location of where the spill originated is not known. Previous investigations at the property identified gasoline-related contamination in soil and groundwater at the site and in adjacent areas to the south and southeast. The spill record remains open under a Stipulation Agreement.

3.0 PREVIOUS INVESTIGATIONS

3.1 Field Notes and Product Recovery Data from 1984 to 1986.

A request for information under the Freedom of Information Law (FOIL) from the New York State Department of Environmental Conservation (NYSDEC) in Long Island City, New York identified documents from Soil Mechanics of Seaford, New York relating to the gauging and recovery of petroleum product from 15 groundwater monitoring/recovery wells at the site. Product gauging and recovery logs indicated that measurable product was detected in approximately half of the on-site wells. According to the reviewed data, periodic bailing of the wells between 1984 and 1986 reduced the product thickness from a maximum of approximately 16 inches to "trace" levels. Field notes from March 21, 1986 stated that six 550-gallon underground gasoline tanks were removed from the site and oily water from inside one of the tanks was released onto the ground surface during the removal activities (no spill was called into the NYSDEC for this release). Furthermore, petroleum-contaminated soil noted around the tanks reportedly was left in the tank excavation. Monitoring/recovery wells were reported to have been destroyed during the tank removal activities.

The information received from the FOIL request included a plan indicating the locations of nine soil borings advanced by Soil Mechanics in April 1984 and the results of a gas chromatograph analysis of soil samples collected from the borings. The plan also indicated the location of seven gasoline USTs. Results of the soil analysis identified concentrations of compounds ranging from 40 to 1,240 parts per million (ppm), though the type of compounds detected were not reported with the obtained data. No further information about the soil analysis was provided. The site plan by Soil Mechanics and the concentrations of unknown compounds detected are provided on Figure 3.

3.2 Baseline Acquisition Assessment Report (2002)

A Baseline Acquisition Assessment Report for the 2477 Third Avenue Gaseteria property was completed by Delta Environmental Consultants, Inc. (Delta) in January 2002 (report dated October 2002). The assessment included a regulatory file review and the advancement of five soil borings, four of which were located on the site. Four soil samples and four groundwater samples were collected from the site and submitted for laboratory analysis. Soil samples were collected from a depth of 6 to 10 feet below surface grade.

New York State Department of Environmental Conservation (NYSDEC) records identified three 4,000-gallon gasoline and one 4,000-gallon diesel underground storage tanks (USTs) registered for Lot 11. Soil samples, obtained from Lot 11 only, contained elevated gasoline-related compounds, including concentrations of methyl tert butyl ether (MTBE) above NYSDEC Technical and Administrative Guidance Memorandum (TAGM) No. 4046 Recommended Soil Cleanup Objectives. Four groundwater samples were obtained from Lot 11 for laboratory analysis. Groundwater analytical results identified elevated levels of benzene, toluene, ethylbenzene, and xylenes (BTEX), MTBE and other petroleum-related compounds in the samples.

Based on the results of the investigation, Delta reported a spill to the NYSDEC on January 31, 2002 (Spill No. 0230034). Results of the on-site soil and groundwater VOC and SVOC analyses presented in Delta's October 2002 assessment report is provided on Figures 4 and 5, respectively.

3.3 Phase I Environmental Site Assessment (2007)

AKRF performed a Phase I Environmental Site Assessment (ESA) at the site (Lot 11) and eastadjacent tax lots (Block 2320, Lots 5 through 10) in October 2007. Environmental conditions related to Lot 11 noted in the report included: one on-site active gasoline spill reported on January 31, 2002 (Spill No. 0230034); petroleum-related contamination to soil and groundwater identified during previous investigations at the site (discussed in detail in this "Previous Investigations" section and summarized on Figures 4 and 5); the presence of current and former underground storage tanks; the former use of the site as a gasoline station; and a long history of industrial, manufacturing, and commercial operations on surrounding properties, including auto-related uses.

3.4 Investigation Summary Report and Updated Investigation Summary Report – NYSDEC Spill 02-30034 (2007 and 2008)

Advanced Site Restoration, LLC (ASR) installed four groundwater monitoring wells on the site in November 2007 and collected soil and groundwater samples for laboratory analysis, as described in a report dated December 2007. Laboratory results indicated elevated levels of volatile organic compounds (VOCs) [including benzene, toluene, ethylbenzene, and xylenes (BTEX) and methyl tert-butyl ether (MTBE)] and semivolatile organic compounds (SVOCs) in soil and groundwater samples. ASR recommended quarterly groundwater monitoring and additional monitoring well installations to further delineate subsurface contamination following NYSDEC approval of an investigation work plan.

Based on the findings of their 2007 subsurface investigation, ASR installed and sampled four additional on-site and two off-site groundwater monitoring wells between March and August 2008 after consultation with the NYSDEC. In a report dated September 2008, ASR reported that laboratory analytical results revealed elevated volatile organic compounds (VOCs) concentrations in on- and off-site soil. On- and off-site groundwater samples contained elevated levels of VOCs including BTEX (and MTBE in an on-site monitoring well).

A survey of water table elevations was conducted and groundwater was determined to be flowing in a south-southwesterly direction. ASR determined that a dissolved hydrocarbon plume migrating from the southeastern corner of the site (Lot 11) had not been fully delineated to the south. ASR recommended additional quarterly groundwater monitoring and consultation with the NYSDEC to determine whether additional downgradient monitoring well installations were required to further delineate off-site contamination. A Remedial Action Plan (RAP) for future site development was also recommended by ASR. ASR is currently conducting the off-site monitoring/sampling in coordination with the NYSDEC.

Soil samples were collected from directly above the soil-groundwater interface. Results of the soil and groundwater analyses for all on-site well locations from 2007 and 2008, and the tank locations, are provided in Figures 4 and 5, respectively.

3.5 Phase I Environmental Site Assessment (2009)

AKRF conducted a Phase I Environmental Site Assessment for the site and east-adjacent tax lots (Lots 5 through 10) in January 2009 to update the 2007 Phase I ESA. In addition to the environmental conditions identified by AKRF's October 2007 Phase I ESA for the subject property (discussed in Section 3.3), contamination was identified at the site (Lot 11) by ASR in November 2007 and between March and August 2008 (summarized in Section 3.4 and on Figures 4 and 5).

3.6 Limited Subsurface (Phase II) Investigation (2009)

In February 2009, AKRF conducted a subsurface (Phase II) investigation that included gauging existing on-site monitoring wells for potential non-aqueous phase liquid (NAPL). Although no measurable LNAPL (floating petroleum product) was detected in the on-site wells during gauging, petroleum-like odors were noted in monitoring wells ASR/MW-1 and ASR/MW-8, shown on Figure 2. No soil or groundwater sampling was conducted on Lot 11 as part of AKRF's February 2009 investigation.

4.0 FIELD PROGRAM

The RIWP field program will focus on collecting additional data to assist with determining the appropriate Remedial Action Plan, further delineation of known site contamination.

4.1 Field Program Summary

The field sampling scope of work consists of:

- A geophysical survey to search for, and delineate, on-site USTs;
- Advancement of five soil borings and the collection of soil samples for laboratory analysis, including from the bedrock surface;
- A soil vapor sampling plan including the collection of soil gas samples from the five proposed soil boring locations;
- Installation of three deep monitoring wells at three of the soil boring locations to triangulate the deep aquifer and obtain groundwater flow direction, and the collection and laboratory analysis of deep aquifer groundwater samples;
- Collection and laboratory analysis of groundwater samples from the nine existing on-site shallow wells installed by ASR; and
- Collection of one soil surface sample from the unpaved/uncapped area of the site to evaluate the potential exposure from contaminants in surface soils.

Soil borings SB/SG/MW-101, SB/SG-102, SB/SG-103, SB/SG/MW-104 and SB/SG/MW-105 will be advanced to characterize and field-screen subsurface materials. Figure 6 depicts the proposed boring locations as well as the previously installed soil borings and monitoring wells (by others). A summary of the proposed soil boring locations and sample types is provided in the following Table:

Boring ID Number	Sample Types
SB/SG/MW-101	Soil, Soil Gas, and Deep Well Groundwater Samples
SB/SG-102	Soil and Soil Gas Samples
SB/SG-103	Soil and Soil Gas Samples
SB/SG/MW-104	Soil, Soil Gas, and Deep Well Groundwater Samples
SB/SG/MW-105	Soil, Soil Gas, and Deep Well Groundwater Samples

 Table 1

 Summary of Borings and Sample Types

The advancement of the soil borings will be conducted in two phases:

- Phase 1 A Geoprobe[®] direct push probe (DPP) unit will be used to collect soil gas samples from the five proposed boring locations (described in Section 4.3).
- Phase 2 A hollow-stem auger (HSA) rotary rig will be used to collect soil samples from the five proposed boring locations and install deep monitoring wells at three of the locations (described in Section 4.4).

The following sections describe the methods that will be used to complete the scope of work.

4.2 Geophysical Survey

A geophysical investigation of the site will be conducted to map out/locate known USTs and determine whether unknown USTs are present beneath the project site. In particular, seven 550-gallon USTs are suspected in the eastern portion of the site; the removal of these tanks cannot be confirmed.

The geophysical investigation will comprise a ground-penetrating radar (GPR) survey and a magnetometer survey. GPR uses electromagnetic wave propagation and scattering to image and identify changes in electrical and magnetic properties in the ground. The magnetometer survey works on the premise that the subsurface has a relatively static magnetic field, and certain forces interrupt that field. Magnetometers measure irregularities in the magnetic field in a given area. Both systems are widely used for locating underground utility lines, underground storage tanks, and other subsurface metallic structures.

The survey will be conducted throughout the entire property, particularly in the area where former USTs are suspected. It should be noted that the depth of GPR penetration may be limited by factors including subsurface metal objects, such as reinforced concrete in foundations and historical building slabs and other metals objects in the urban fill.

4.3 Soil Vapor Sampling Plan

A Geoprobe® direct push probe (DPP) unit will be used to collect soil gas samples from all five proposed boring locations to adequately evaluate on-site soil vapor and the potential for off-site vapor migration. As such, four of the soil gas samples will be collected from the perimeter of the site and one from the center. Soil gas samples will be collected from approximately 6 feet below grade, which is approximately one foot above the water table surface. Samples will be collected using one-liter stainless steel Summa canisters. A flow meter will be affixed to each Summa canister and calibrated for sample collection over a 15-minute period of time.

Soil gas samples will be collected using a stainless steel probe, consisting of a drive point and internal perforated sampling point with a retractable tip, connected to Teflon sampling tubing. The sampling tubing will extend from the sampling port through a drive casing to above grade. Collectively, the retractable tip, sampling port and sampling tube are referred to as the "soil gas sampler."

Soil gas samples will be collected using the procedures described below:

- Insert new, clean 3/16-inch inside diameter Teflon tubing to two sampling probes (one for the shallow and one for the deeper sampling interval).
- Install and prepare the soil gas sampler for each interval in accordance with the following procedures:
- Advance a 2-inch diameter hand auger to a depth of 7 feet below grade.
- Place the soil gas sampler in the resulting soil boring.
- Backfill the soil gas sampler with 6-inches of clean sand filter pack to prevent intake clogging.
- Retract the drive casing to expose the three-inch perforated sampling port.
- Fill the remaining boring annulus with hydrated bentonite chips to grade to provide a seal to ensure the collection of a representative sample and prevent short-circuiting via the surface.

- Install new flexible hose to a peristaltic pump and connect the Teflon sampling tubing to the hose. Connect the other end (discharge end) of the flexible tubing to a 1-liter Tedlar bag. Purge the soil gas sampler of approximately three sampler volumes by activating the pump to completely fill the Tedlar bag. The purge rate will be consistent with the sample collection flow rate.
- After purging the soil gas sampler, disconnect the sample tubing from the peristaltic pump and connect it to the inlet of a labeled Summa canister. Record the vacuum reading from the vacuum gauge on the canister at the beginning of the sampling period. Open the valve of the canister and record the time in the field book.
- At the end of the sampling period and prior to the vacuum gauge returning to ambient pressure, close valve, remove flow-rate controllers and vacuum gauges, install caps on canisters, and record time.
- Place canisters in shipping containers for transportation to laboratory.
- Remove soil gas samplers from shallow and deep intervals. Complete restoration of disturbed ground surfaces will be done immediately after the soil gas samplers are removed from the ground.

All sampling equipment will be decontaminated between sampling locations. The decontamination procedure will be as follows:

- 1. Scrub using tap water/Alkanox® mixture and bristle brush.
- 2. Rinse with tap water.
- 3. Scrub again with tab water/Alkanox® and bristle brush.
- 4. Rinse with tap water.
- 5. Rinse with distilled water.
- 6. Air dry equipment.

The samples will be analyzed for VOCs by EPA Method TO-15. All sample analysis will be performed in a New York State Department of Health Environmental Laboratory Approval Program (NYSDOH-ELAP) laboratory certified to perform NYSDEC Analytical Services Protocol (ASP). The laboratory will produce Category B deliverables. Samples will be shipped to the laboratory with appropriate chain of custody documentation.

4.4 Soil Borings

A hollow-stem auger (HSA) rotary rig will be used to collect soil samples from the five proposed boring locations and install deep monitoring wells at three of the locations. Continuous soil samples will be collected by driving a split spoon sampler into the subsurface at two-foot intervals to approximately 12 feet (approximately 2 to 5 feet below the water table). Each split spoon sample will be logged and screened for organic vapors with a photoionization detector (PID).

Three of the five soil borings, SB/SG/MW-101, SB/SG/MW-104 and SB/SG/MW-105, will be further advanced via the HSA to the bedrock surface, if possible, anticipated at a depth of approximately 90 to 100 feet below surface grade. At these locations, deep monitoring wells will be installed. Starting at 12 feet below grade, two-foot split spoon samplers will be advanced into the subsurface every five feet to characterize the soil and screen for potential contamination.

After each boring has been advanced, the augers will be removed and 2-inch PVC casing will be installed into the borehole down to the assumed bedrock surface. Installation of the deep wells is discussed in Section 4.5.2.

Two soil samples will be collected from above the water table at each boring location based on field observations (odor and staining) and PID readings. If there is no evidence of contamination, soil samples from the surface of the boring (0 to 4 feet below grade) and soil samples from just above the water table will be collected for laboratory analysis. At boring locations SB/SG/MW-101, SB/SG/MW-104 and SB/SG/MW-105, an additional soil sample will be collected from above the assumed bedrock surface, if encountered. Otherwise, the additional soil samples will be collected based on field observations (odor and staining) and PID readings or from the bottom of the boring.

The soil samples slated for analysis will be collected into laboratory-supplied containers, sealed and labeled, as described in the Quality Assurance Project Plan (QAPP) (Appendix A), and placed in a chilled cooler. The samples will be analyzed in a laboratory following NYSDEC ASP Category B deliverables. Soil samples will be analyzed for volatile organic compounds (VOCs) using EPA Method 8260, semi-volatile organic compounds (SVOCs) using EPA Method 8270, pesticides using EPA Method 8081, polychlorinated biphenyls (PCBs) using EPA Method 8082, and Target Analyte List (TAL) metals (6000/7000 series).

All sampling equipment (drilling rods, split spoon and macrocore sampler) will be decontaminated between sampling locations. The decontamination procedure will be as follows:

- 1. Scrub using tap water/Simple Green[®] mixture and bristle brush
- 2. Rinse with tap water.
- 3. Scrub again with tap water/Simple Green[®] and bristle brush.
- 4. Rinse with tap water.
- 5. Rinse with distilled water.
- 6. Air dry the equipment.

Hollow stem augers and drilling rods will be decontaminated between boring locations by steam cleaning using a tap water/Simple Green[®] solution. Decontamination will be conducted on plastic sheeting (or equivalent) that is bermed to prevent discharge to the ground. All monitor well drill cuttings, well development water, decontamination water, and purge water will be containerized in 55-gallon steel drums and handled as described in Section 4.11.

4.5 Monitoring Well Installation and Sampling

Nine existing shallow monitoring wells at the site will be developed and sampled. New monitoring well installation will include three deep wells extending down to assumed bedrock, if possible.

4.5.1 Shallow Wells

Nine existing monitoring wells installed on Lot 11 by ASR (ASR/MW-1, ASR/MW-2, ASR/MW-3, ASR/MW-4, ASR/MW-5, ASR/MW-6, ASR/MW-8, ASR/MW-9, and ASR/MW-10) will be developed and sampled. Locations of these wells are depicted on Figure 2. These 2-inch diameter wells are screened across the water table, which is approximately 7-10 feet below grade.

4.5.2 Deep Wells

Deep monitoring wells will be installed at three of the five soil boring locations (SB/SG/MW-101, SB/SG/MW-104 and SB/SG/MW 105) at the site. The locations of the proposed deep wells are depicted on Figure 2. A 10-foot screen will be installed at the base of the well or at the interval where sinking product [i.e., dense non-aqueous phase liquid (DNAPL)] is encountered.

Borings for the deep wells will be installed using hollow stem augers and a truckmounted drill rig. The wells will be constructed with two-inch diameter PVC. Ten feet of 0.02-slotted PVC screen will be installed just above assumed bedrock. The annular space around the well screens will be backfilled with sand filter pack using a tremie method extending from the bottom of the well to one to two feet above the screen. The annular space around the well risers will be sealed with bentonite extending one to two feet above the sand filter pack and completed with a non-shrinking cement mixture to grade. The deep wells will be completed by cutting the casing at grade surface and inserting a flush-to-grade road box. The road box will be sealed with a concrete collar to prevent water run-off into the well.

Hollow stem augers will be decontaminated between monitoring well locations by steam cleaning using a tap water/Simple Green® solution. Decontamination will be conducted on plastic sheeting (or equivalent) that is bermed to prevent discharge to the ground. All monitoring well drill cuttings, well development water, decontamination water, and purge water will be containerized in 55-gallon steel drums and handled as described in Section 4.11.

4.6 Monitoring Well Development

The existing and new monitoring wells will be developed via over-pumping, or surging and pumping, or until at least three well volumes have been evacuated. The purge water will be monitored for turbidity and water quality indicators (i.e., pH, dissolved oxygen, oxidation-reduction potential, temperature, and specific conductivity) with measurements collected approximately every five minutes. Development will continue until water quality indicators have stabilized. The criteria for stabilization will be three successive readings within $\pm 10\%$ for pH, temperature and specific conductivity. Record of the physical parameters will be included in monitoring well records maintained for each sampling event.

4.7 Surveying

At the completion of drilling activities, all borings and monitoring wells will be surveyed by a New York State-licensed surveyor. Two elevation measurements will be taken at each well location; the elevation of the flush-to-grade manhole cover and the elevation of the top of PVC casing.

4.8 Groundwater Analyses

Monitoring wells will not be sampled until at least two weeks following initial development. Prior to collecting the samples, each well will be screened for the presence of VOCs using a PID after removing the well cap. The depth to groundwater will then be measured in the wells using an electronic oil/water interface probe attached to a measuring tape accurate to 0.01 feet; this will also be used to gauge potential measurable product on the surface of the water table. For the deep wells, the oil/water interface probe will also be lowered through the water column until it reaches the bottom of the well to test for DNAPL (sinking product). The water level data, well diameter

and depth will be used to calculate the volume of water in each well and any free-phase product will be documented, if present. The wells that do not contain free-phase product will then be purged using low-flow purging techniques, as described in the QAPP.

Groundwater samples will be collected using dedicated pump tubing and placed directly into laboratory-supplied sample bottles. The samples will be analyzed in a laboratory following NYSDEC ASP Category B deliverables. Groundwater samples will be analyzed for VOCs using EPA Method 8260, SVOCs using EPA Method 8270, pesticides using EPA Method 8081, PCBs using EPA Method 8082, and total and filtered TAL metals (6000/7000 series). For wells that contain free-phase product, a sample of the product will be collected and submitted for fingerprint analysis.

All non-dedicated sampling equipment (e.g., submersible pumps and oil/water interface probe) will be decontaminated between sampling locations using the following procedure:

- 1. Scrub equipment with a bristle brush using a tap water/Simple Green® solution.
- 2. Rinse with tap water.
- 3. Scrub again with a bristle brush using a tap water/Simple Green® solution.
- 4. Rinse with tap water.
- 5. Rinse with distilled water.
- 6. Air-dry the equipment.

All decontamination water will be placed in 55-gallon drums and handled as described in Section 4.11.

Potential for Monitored Natural Attenuation as a Remedial Alternative

Since known petroleum contamination is present in the shallow aquifer at the site, shallow groundwater will be tested to evaluate the potential for Monitored Natural Attenuation (MNA) as a possible remedial alternative. To accomplish this, the following natural attenuation indicator parameters: field measurements of dissolved oxygen, oxidation-reduction potential, conductivity and pH and laboratory analysis of nitrate (NO₃) by EPA Method 300.1, reduced manganese (Mn^{+2}) by EPA Method 6010, reduced iron (Fe⁺²) by EPA Method 6010, sulfate (SO₄) by EPA Method 300.1, sulfide (H₂S) by EPA Method SM4500, methane (CH₄) by EPA Method RSK175, and alkalinity by EPA Method 310.1.

Groundwater samples from monitoring wells ASR/MW-1, ASR/MW-2, ASR/MW-3, ASR/MW-5 and ASR/MW-10 will be analyzed for the MNA physical parameters listed above. The selected wells are biased towards the southern portion of the property where previous studies have identified petroleum-related contamination.

In the event that this investigation identifies contamination in the deep wells, and MNA is considered as a remedial alternative for the deeper aquifer, sampling of the deep wells for the parameters listed above will be conducted.

4.9 Surface Soil Sampling

One surface soil/fill sample will be collected from the center of the approximately 25 foot by 25 foot unpaved portion of the site. A dedicated stainless steel hand trowel or stainless steel spoon will be used to collect a representative sample. Since the area is vegetated, the surface soil sample will be collected from 0 to 2 inches below ground surface following removal of the vegetation. The representative sample will be screened with a PID, and characterized for impacts

via visual and/or olfactory observations. Samples will be transferred to laboratory-supplied, precleaned sample containers for laboratory analysis for VOCs using EPA Method 8260, SVOCs using EPA Method 8270, pesticides using EPA Method 8081, PCBs using EPA Method 8082, and total and filtered TAL metals (6000/7000 series).

4.10 Quality Assurance / Quality Control

In addition to the laboratory analysis of the investigative soil and groundwater, additional analysis will be included for quality control measures, as required by the Category B sampling techniques. These samples will include equipment rinseate blanks, trip blanks, matrix spike/matrix spike duplicates (MS/MSD), and duplicate/blind duplicate samples at a frequency of one sample per 20 field samples collected and analyzed for VOCs by EPA Method 8260. The QAPP that describes the QA/QC protocols and procedures that will be followed during implementation of the RIWP is included in Appendix A.

4.11 Management of Investigation-Derived Waste

All investigation-derived waste (IDW) will be containerized in DOT-approved 55-gallon drums. The drums will be sealed at the end of each work day and labeled with the date, the well or boring number(s), the type of waste (i.e., drill cuttings, decontamination fluids, development water, or purge water) and the name of an AKRF point-of-contact. All drums will be labeled "pending analysis" until laboratory data is available. All IDW will be disposed of or treated according to applicable local, state and federal regulations.

5.0 REPORTING REQUIREMENTS

5.1 Remedial Investigation Report

Upon completion of all field work and receipt of laboratory analytical results, a Remedial Investigation Report (RIR) will be prepared that will: document field activities; present field and laboratory data; evaluate exposure pathways; and discuss conclusions and recommendations drawn from the results of the investigation.

5.1.1 Description of Field Activities

This section of the RIR report will describe the field methods used to characterize the site conditions, including: sampling techniques; field screening equipment; drilling and excavation equipment; monitoring well installation procedures; and management of investigation-derived waste.

5.1.2 Soil Boring Assessment

The RIR report will include a section that presents field and laboratory data from the soil boring/monitoring well installation survey. The section will include a description of soil characteristics, and figures will be provided that illustrate soil boring/monitoring well locations. Field and laboratory analytical results will be presented and compared with regulatory standards and/or guidance values. Soil boring and monitoring well installation logs and laboratory analytical reports will be provided as attachments.

5.1.3 Groundwater Assessment

This section will present groundwater monitoring results. Well survey data and water level measurements will be used to create a groundwater contour map and determine groundwater flow direction. Groundwater analytical results will be presented in the body of the report, summarized in tables and figures, and the detected concentrations will be compared to regulatory standards and/or guidance values. A comparison of analytical results will be made between groundwater samples collected from the shallow and deep monitoring wells. Groundwater sampling logs and laboratory analytical reports will be provided as attachments.

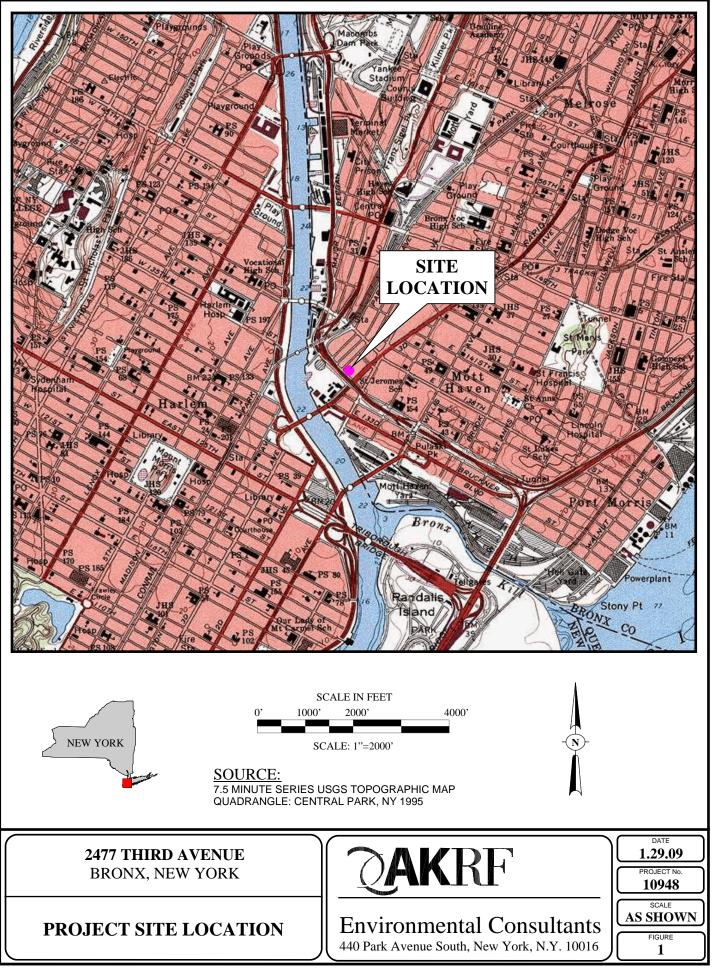
6.0 SCHEDULE OF WORK

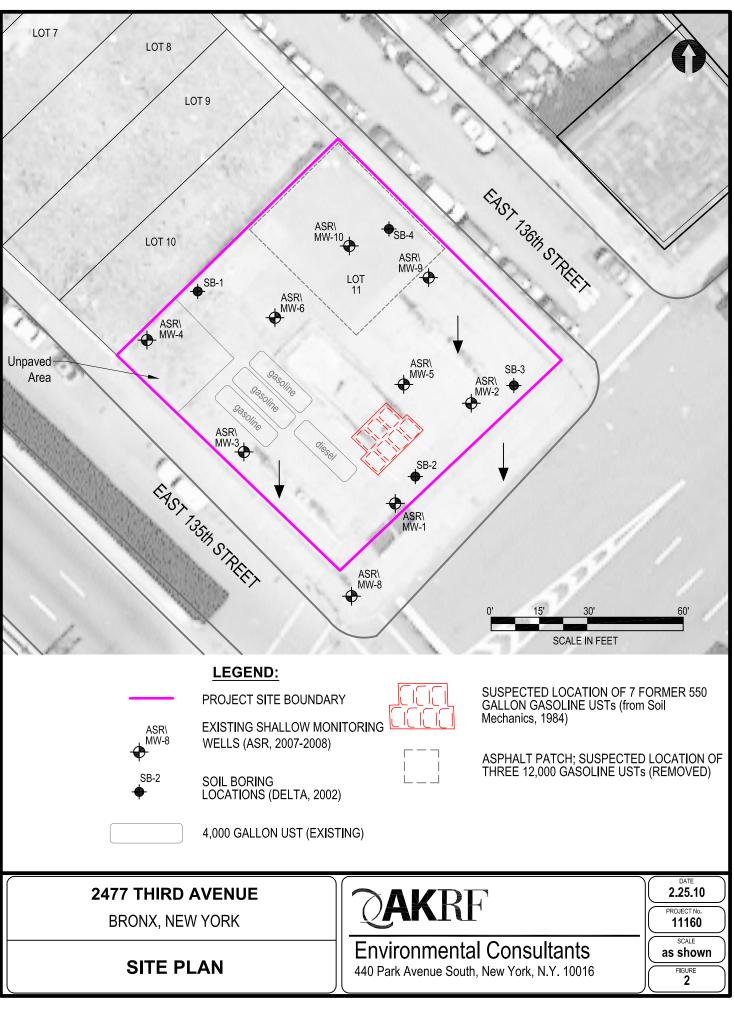
A tentative schedule has been developed for the project and is provided in Appendix C. This preliminary project schedule is subject to change.

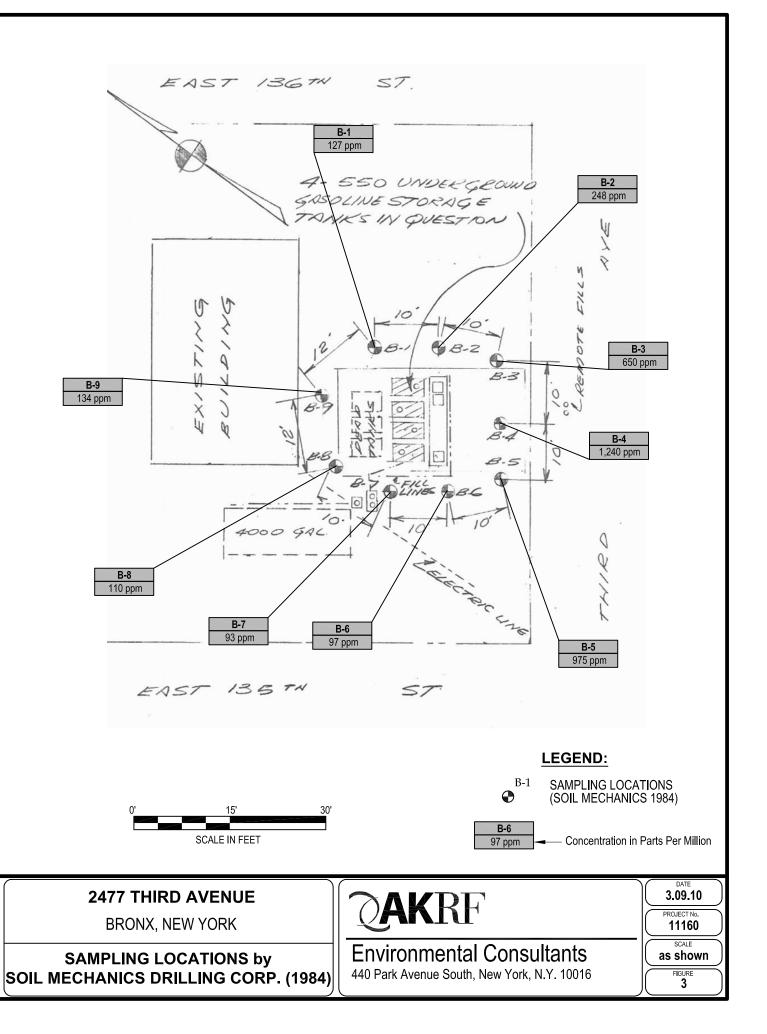
REFERENCES

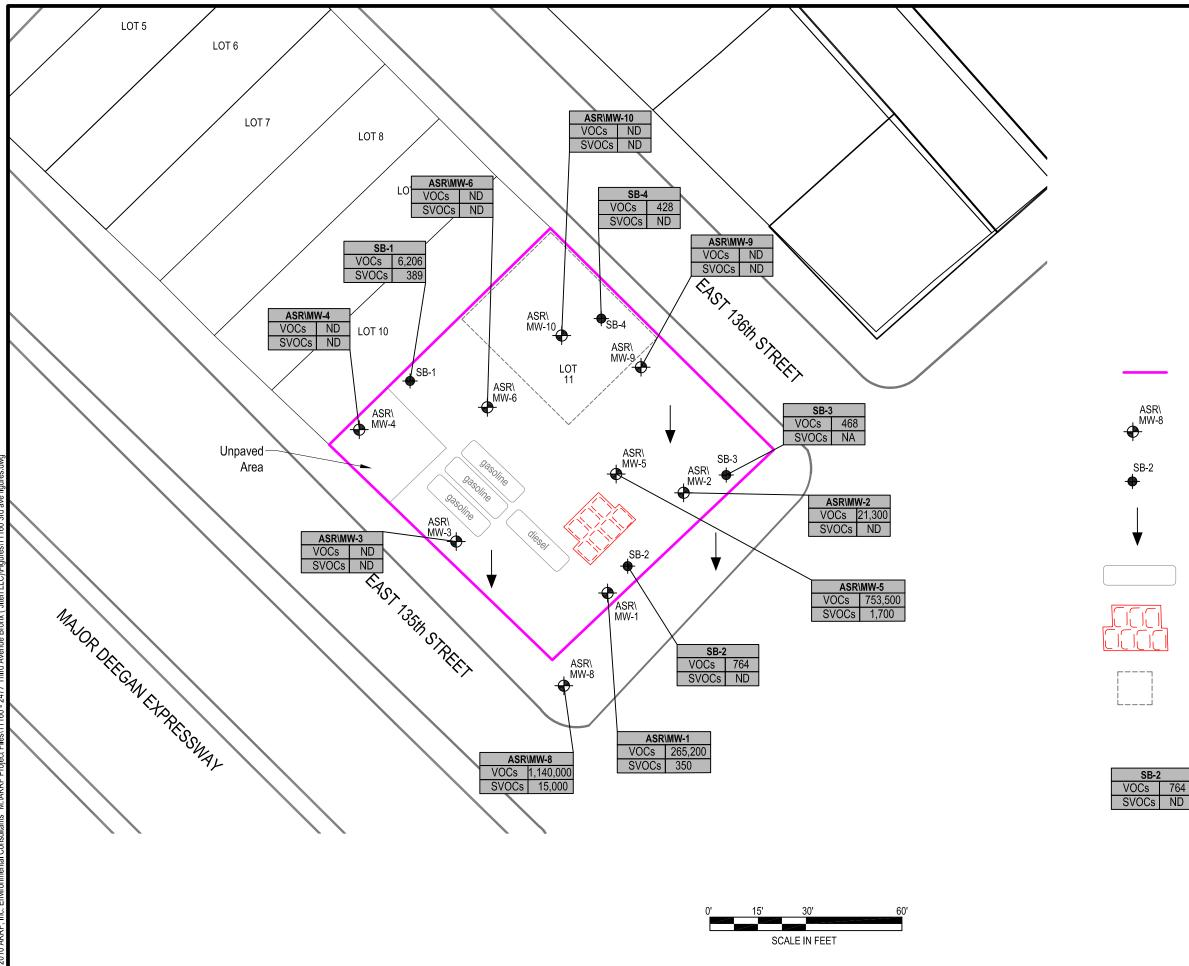
- 1. Delta Environmental Consultants, Inc., Baseline Acquisition Assessment Report Proposed BP Service Station Number 17782, Existing Gaseteria Service Station Third Avenue, 2477 Third Avenue, Bronx, New York, October 2, 2002.
- 2. AKRF, Inc., *Phase I Environmental Site Assessment* 2477 Third Avenue, Bronx, New York, October 2007.
- 3. Advanced Site Restoration, LLC, Inc., *Investigation Summary Report, 2477 Third Avenue Bronx, NY, NYSDEC Spill 02-30034*, December 2007.
- 4. Advanced Site Restoration, LLC, Inc., *Updated Investigation Summary Report, 2477 Third Avenue Bronx, NY NYSDEC Spill 02-30034*, September 24, 2008.
- 5. Advanced Site Restoration, LLC, Inc., *Quarterly Status Report, 2477 Third Avenue Bronx, NY NYSDEC Spill 02-30034*, June 9, 2009.
- 6. AKRF, Inc., *Phase I Environmental Site Assessment* 2477 Third Avenue, Bronx, New York, January 2009.
- 7. AKRF, Inc., *Limited Subsurface (Phase II) Investigation*, 2477 Third Avenue, Bronx, New York, February 2009.
- 8. New York State Department of Environmental Conservation, Division of Environmental Remediation, *Draft DER-10/Technical Guidance for Site Investigation and Remediation*, December 2002.

FIGURES











Consultants lew York, NY 10016 Environmental (440 Park Avenue South, New DATA SOIL ANALYTICAL 2477 THIRD AVENUE BRONX, NEW YORK INVESTIGATION PREVIOUS DATE 3.09.10 PROJECT NO. 11160 SCALE as shown FIGURE 4

LEGEND:

PROJECT SITE BOUNDARY

EXISTING SHALLOW MONITORING WELLS INSTALLED BY ADVANCED SITE RESTORATION, LLC (ASR) FROM 2007 TO 2008

FOUR SOIL BORING LOCATIONS ADVANCED BY DELTA ENVIRONMENTAL CONSULTANTS, INC. IN 2002

GROUNDWATER FLOW DIRECTION

4,000 GALLON UST (EXISTING)

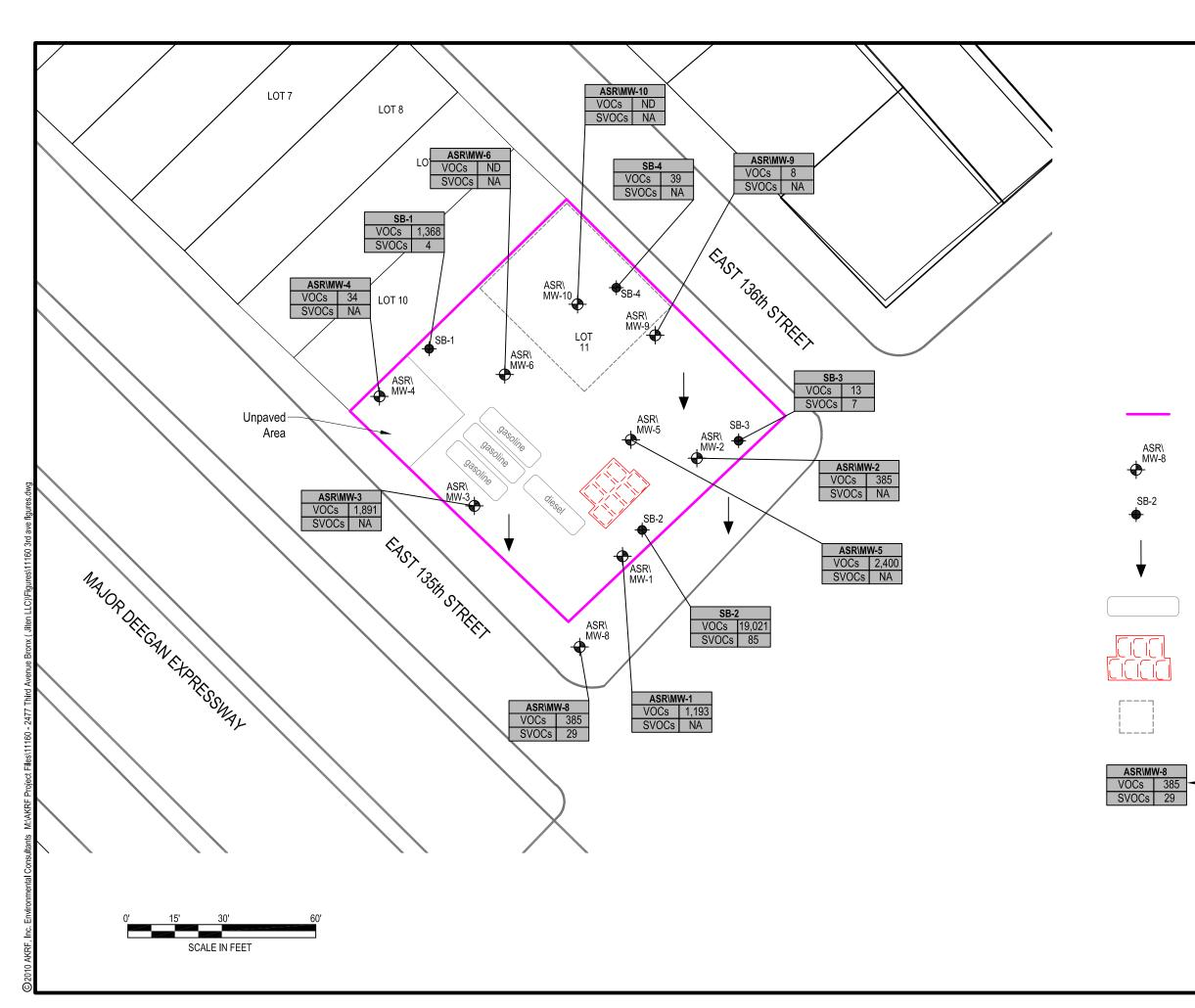
SUSPECTED LOCATION OF 7 FORMER 550 GALLON GASOLINE USTs (from Soil Mechanics, 1984)

ASPHALT PATCH; SUSPECTED LOCATION OF THREE 12,000 GASOLINE USTs (REMOVED)

764

CONCENTRATION IN μ g/Kg OR PARTS PER BILLION

ND - NOT DETECTED NA - NOT ANALYZED



0

LEGEND:

PROJECT SITE BOUNDARY

EXISTING SHALLOW MONITORING WELLS INSTALLED BY ADVANCED SITE RESTORATION, LLC (ASR) FROM 2007 TO 2008

FOUR SOIL BORING LOCATIONS ADVANCED BY DELTA ENVIRONMENTAL CONSULTANTS, INC. IN 2002

GROUNDWATER FLOW DIRECTION

4,000 GALLON UST (EXISTING)

SUSPECTED LOCATION OF 7 FORMER 550 GALLON GASOLINE USTs (from Soil Mechanics, 1984)

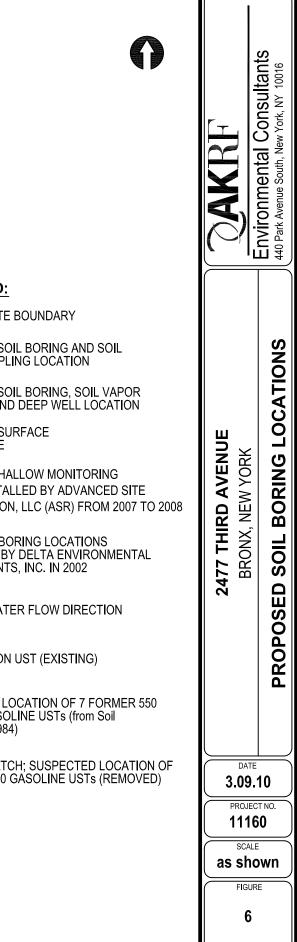
ASPHALT PATCH; SUSPECTED LOCATION OF THREE 12,000 GASOLINE USTs (REMOVED)

- CONCENTRATION IN μ g/L OR PARTS PER BILLION

ND - NOT DETECTED NA - NOT ANALYZED

	as			2477 THIRD AVENUE	AKRF
FIGUR	scale sho	PROJEC	DATE .09.	BRONX, NEW YORK	
É	wn	60		PREVIDUS INVESTIGATION GROUNDWATER	Environmental Consultants 440 Park Avenue South, New York, NY 10016
))	$\Big)$		





LEGEND:

PROJECT SITE BOUNDARY

PROPOSED SOIL BORING AND SOIL VAPOR SAMPLING LOCATION

PROPOSED SOIL BORING, SOIL VAPOR SAMPLING AND DEEP WELL LOCATION

PROPOSED SURFACE SOIL SAMPLE

EXISTING SHALLOW MONITORING WELLS INSTALLED BY ADVANCED SITE RESTORATION, LLC (ASR) FROM 2007 TO 2008

FOUR SOIL BORING LOCATIONS ADVANCED BY DELTA ENVIRONMENTAL CONSULTANTS, INC. IN 2002

GROUNDWATER FLOW DIRECTION

4,000 GALLON UST (EXISTING)

SUSPECTED LOCATION OF 7 FORMER 550 GALLON GASOLINE USTs (from Soil Mechanics, 1984)

ASPHALT PATCH; SUSPECTED LOCATION OF THREE 12,000 GASOLINE USTs (REMOVED)

APPENDIX A QUALITY ASSURANCE PROJECT PLAN

2477 Third Avenue Site

BRONX, NEW YORK

Quality Assurance Project Plan

BCP Site No. C203047

AKRF Project Number: 11160

Prepared for:

Jiten, LLC 30 Byrd Avenue Carle Place, NY 11514

Prepared by:



AKRF, Inc. 440 Park Avenue South, 7th Floor New York, New York 10016 212-696-0670

FEBRUARY 2010

TABLE OF CONTENTS

1.0	INTRODUCTION	1
2.0	PROJECT TEAM	1
2.1	PROJECT DIRECTOR	1
2.2	PROJECT MANAGER	1
2.3	FIELD TEAM LEADER	1
2.4	PROJECT QUALITY ASSURANCE/QUALITY CONTROL OFFICER	1
2.5	LABORATORY QUALITY ASSURANCE/QUALITY CONTROL OFFICER	1
3.0	STANDARD OPERATING PROCEDURES	2
3.1	SOIL SAMPLING	2
3.2	GROUNDWATER MONITORING WELL INSTALLATION AND DEVELOPMENT	3
3.3		
3.4		
3.5	MANAGEMENT OF INVESTIGATION DERIVED WASTE	5
4.0	SAMPLING AND LABORATORY PROCEDURES	5
4.1	SOIL SAMPLING	5
4.2		
4.3	LABORATORY METHODS	7
4.4	QUALITY CONTROL SAMPLING	8
4.5	SAMPLE HANDLING	8
4	4.5.1 Sample Identification	8
4	4.5.2 Sample Labeling and Shipping	9
4	4.5.3 Sample Custody	9
4.6	FIELD INSTRUMENTATION	9

TABLES

Table 1 -	Stabilization Criteria
Table 2 -	Laboratory Analytical Methods for Field Samples
Table 3 -	Field Sample and QC Sample Quantities
Table 4 -	Examples of Sample Names

ATTACHMENTS

Attachment A - Resumes for Project QA/QC Officer, Project Director and Project Manager

1.0 INTRODUCTION

This Quality Assurance Project Plan (QAPP) describes the protocols and procedures that will be followed during implementation of the Remedial Investigation Work Plan (RIWP) at the 2477 Third Avenue site. The legal definition of the subject property is Tax Block 2320, Lot 11. The objective of the QAPP is to provide for Quality Assurance (QA) and maintain Quality Control (QC) of environmental investigative, sampling and remedial activities conducted under the RIWP. Adherence to the QAPP will ensure that defensible data will be obtained during the investigation and remediation.

2.0 PROJECT TEAM

The project team will be drawn from AKRF professional and technical personnel and AKRF's subcontractors. All field personnel and subcontractors will have completed a 40-hour training course and updated 8-hour refresher course that meet the Occupational Safety and Health Administration (OSHA) requirements of 29 CFR Part 1910. The following sections describe the key project personnel and their responsibilities.

2.1 **PROJECT DIRECTOR**

The project director will be responsible for the general oversight of all aspects of the project, including scheduling, budgeting, data management and decision-making regarding the field program. The project director will communicate regularly with all members of the AKRF project team, the New York State Department of Environmental Conservation (NYSDEC), and to ensure a smooth flow of information between involved parties. Michelle Lapin will serve as the project director for the RIWP. Ms. Lapin's resume is included in Attachment A.

2.2 **PROJECT MANAGER**

The project manager will be responsible for directing and coordinating all elements of the RIWP. He will prepare reports and participate in meetings with Jiten LLC and/or the NYSDEC. Axel Schwendt will serve as the project manager for the RIWP. Mr. Schwendt's resume is included in Attachment A.

2.3 FIELD TEAM LEADER

The field team leader will be responsible for supervising the daily sampling and health and safety activities in the field and will ensure adherence to the work plan and HASP. He will report to the Project Manager on a regular basis regarding daily progress and any deviations from the work plan. The field team leader will be a qualified, responsible person, able to act professionally and promptly during soil disturbing activities. Steve Grens will be the field team leader for the RIWP.

2.4 PROJECT QUALITY ASSURANCE/QUALITY CONTROL OFFICER

The Quality Assurance/Quality Control (QA/QC) Officer will be responsible for adherence to the QAPP. She will review the procedures with all personnel prior to commencing any fieldwork and will conduct periodic site visits to assess implementation of the procedures. The QA/QC officer will also be responsible for reviewing a Data Usability Summary Report (DUSR) for soil and groundwater analytical results. Michelle Lapin will serve as the QA/QC officer for the RIWP.

2.5 LABORATORY QUALITY ASSURANCE/QUALITY CONTROL OFFICER

The laboratory QA/QC officer will be responsible for quality control procedures and checks in the laboratory and ensuring adherence to laboratory protocols. She will track the movement of samples from the time they are checked in at the laboratory to the time that analytical results are

issued. She will conduct a final check on the analytical calculations and sign off on the laboratory reports. The laboratory QA/QC officer will be Gina Bartolomeo of Alpha Analytical Laboratories of Westborough, Massachusetts.

3.0 STANDARD OPERATING PROCEDURES

The following sections describe the standard operating procedures (SOPs) for the remedial and investigative activities included in the RIWP. During these operations, safety monitoring will be performed as described in the project Health and Safety Plan (HASP) and all field personnel will wear appropriate personal protective equipment.

3.1 SOIL SAMPLING

Nine soil borings will be completed to characterize subsurface soil and collect soil samples for laboratory analysis. Figure 2 of the RIWP depicts the proposed soil boring locations and the locations of existing structures present at the site. Soil borings SB-101, SB-102 and SB-103 will be advanced to approximately 10 feet below grade (below the water table, which is approximately 7-10 feet below grade). Soil borings at locations SB/MW-104 and SB/MW-105 will be advanced to 50 feet below grade or assumed bedrock (whichever is encountered first) and groundwater monitoring wells will be installed as described in Section 3.2.

A hollow-stem auger (HSA) rotary rig will be used to advance the soil borings into the subsurface. Continuous soil samples will be collected to the water table by driving a split spoon sampler into the subsurface at two-foot intervals. Below the water table, split spoon sampling will be conducted in five foot intervals. The split spoon sampler will be split lengthwise to access the soil sample for logging, screening and sampling for laboratory analysis.

Logging will consist of: describing the soil according to the modified Burmister Classification System; describing any evidence of contamination [e.g., non-aqueous phase liquid (NAPL), staining, sheens, odors]; and screening for organic vapors using a photoionization detector (PID) calibrated at the start of each day in accordance with the manufacture's instructions.

Two soil samples will be collected from each boring. If field screening results show evidence of contamination (visual, odor or PID readings), then soil samples will be collected from the interval where evidence of contamination is noted and designated for laboratory analysis. If there is no evidence of contamination, the soil samples from the surface of the boring and just above the water table will be designated for laboratory analysis.

The soil samples designated for analysis will be collected into laboratory-supplied containers, sealed and labeled, and placed in an ice-filled cooler. The samples will be analyzed in a laboratory following New York State Department of Health (NYSDOH) Analytical Services Protocol (ASP) Category B deliverables. Soil samples will be analyzed for volatile organic compounds (VOCs) using EPA Method 8260, semi-volatile organic compounds (SVOCs) using EPA Method 8081, polychlorinated biphenyls (PCBs) using EPA Method 8082, and Target Analyte List (TAL) metals (6000/7000 series).

All sampling equipment (augers, drill rods, split spoon samplers) will be decontaminated in accordance with Section 3.4 of this QAPP. All drill cuttings and decontamination water will be containerized in 55-gallon drums and handled as described in Section 3.5 of this QAPP. If multiple borings are needed at a location to reach the target depth, each boring not completed as a monitoring well will be pressure grouted with a bentonite-cement slurry upon completion.

3.2 GROUNDWATER MONITORING WELL INSTALLATION AND DEVELOPMENT

Nine existing monitoring wells screened across the water table on Lot 11 will be developed and sampled. New monitoring well installation will include two deep wells extending down to 50 feet below grade or assumed bedrock, whichever is encountered first. Locations of the existing wells installed by ASR (SB/MW-1, MW-2, MW-3, MW 4, MW-5, MW-6, MW-8, MW-9, and MW-10) and proposed wells (MW-104 and SB/MW-105) are depicted on Figure 2 of the RIWP. New well locations and/or screen depths may be adjusted based on observations and data compiled during the RIWP field investigation.

It is currently proposed that new on-site monitoring wells will be installed in the northern corner of Lot 11 (SB/MW-104) and in the southern corner of Lot 11 (SB/MW-105). The wells will be screened at the base or at the interval where DNAPL is encountered.

Borings for the deep wells will be installed using hollow stem augers and a truck-mounted drill rig. The wells will be constructed with two-inch diameter PVC. Ten feet of 0.02 slotted PVC screen will be installed. The road box will be sealed with a concrete collar to prevent water run-off into the well. The well will be completed according to the following procedure:

- Install No. 2 sand filter pack around the well screen to a depth of one to two feet above the top of the screen.
- Install a bentonite seal to a depth of one to two feet above the filter pack.
- Backfill the remainder of the annular space using a bentonite-cement grout.
- Cut the exterior casing below grade surface.
- Complete the well with a locking cap and flush-to-grade manhole (road box) set in concrete. Seal the road box with a concrete collar to prevent water run-off into the well.
- Decontaminate the augers prior to and following installation of each well as described in Section 3.4 of this QAPP.
- Document well installation data (location, depth, construction details, water level measurements) in the field logbook or on field data sheets.
- Following well installation, the new and existing wells will be developed according to the following procedure:
 - 1. Measure the depth to water using an oil/water interface probe and the total depth of the well using a weighted tape. Use these measurements to calculate the length of the water column. Calculate the volume of water in the well using 0.163 volumes per foot of water column (gallons) as the conversion factors for a 2-inch diameter well.
 - 2. For the first five minutes of well development, develop the well using a submersible pump and re-circulate the water back into the well to create maximum agitation. This method is intended to remove fines from the sand pack, the adjacent formation and from the well.
 - 3. After the first five minutes of well development, develop the well using a submersible pump and discharge the water to five-gallon buckets. Transfer water from the buckets to 55-gallon drums designated for well development water.
 - 4. During development, collect periodic samples and analyze for turbidity and water quality indicators (pH, temperature, dissolved oxygen, reduction-oxidation potential,

and specific conductivity) with measurements collected approximately every five minutes.

- 5. Continue developing the well until turbidity is less than 50 nephelometric turbidity units (NTUs) for three successive readings and until water quality indicators have stabilized to within 10% for pH, temperature and specific conductivity for three successive readings, or until three well volumes have been purged from the well.
- 6. Document the volume of water removed and any other observations made during well development in the field logbook or on field data sheets.
- 7. Decontaminate the equipment prior to and following development at each well location as described in Section 3.4 of this QAPP. All well development water, decontamination, and purge water will be containerized in 55-gallon drums and handled as described in Section 3.5 of this QAPP.

Monitoring wells will not be sampled until at least one week following initial development. Prior to collecting the samples, each well will be screened for the presence of VOCs using a PID after removing the well cap. The depth to groundwater will then be measured in the wells using an electronic oil/water interface probe attached to a measuring tape accurate to 0.01 feet. The water level data, well diameter and depth will be used to calculate the volume of water in each well. For the deep wells, the oil/water interface probe will also be lowered through the water column until it reaches the bottom of the well to test for dense non-aqueous phase liquid (DNAPL). Any floating or sinking free-phase product will be documented, if present. The wells that do not contain free-phase product will then be purged using low-flow purging techniques and sampled as described in Section 4.2.

3.3 SURVEYING AND WATER TABLE READINGS

The borings and groundwater monitoring wells will be surveyed by a New York State-licensed surveyor. Two elevation measurements will be taken at each well location; the elevation of the flush-to-grade road box and the elevation of the top of PVC casing.

Water table readings will be taken in the groundwater monitoring wells using an oil/water interface probe. The gate boxes will be unlocked and opened at each well location. The oil/water interface probe will be turned on and sound tested. The probe of the meter will be inserted into the PVC casing. The probe will be lowered down the casing until the meter alarm indicates the probe is at the water table. A reading of the depth from the top of the top of the PVC casing to the groundwater table will be recorded in the field notebook.

3.4 DECONTAMINATION OF SAMPLING EQUIPMENT

All sampling equipment (augers, drilling rods, split spoon samplers, probe rods and pumps, etc.) will be either dedicated or decontaminated between sampling locations. The decontamination procedure will be as follows:

- 1. Scrub using tap water/Simple Green® mixture and bristle brush.
- 2. Rinse with tap water.
- 3. Scrub again with tap water/ Simple Green® and bristle brush.
- 4. Rinse with tap water.
- 5. Rinse with distilled water.
- 6. Air-dry the equipment, if possible.

Decontamination will be conducted on plastic sheeting (or equivalent) that is bermed to prevent discharge to the ground.

3.5 MANAGEMENT OF INVESTIGATION DERIVED WASTE

All investigation-derived waste (IDW) will be containerized in DOT-approved 55-gallon drums stored in a secured location on concrete within the fenced property boundary. The drums will be sealed at the end of each work day and labeled with the date, the well or boring number(s), the type of waste (i.e., drill cuttings, development water or purge water) and the name of an AKRF point-of-contact. Soil samples collected from soil boring activities will be used for waste characterization of soil, since such data would be biased towards areas that are expected to be most contaminated. Notwithstanding, additional waste characterization soil samples will be collected, if warranted. All IDW will be disposed of or treated according to applicable local, state and federal regulations.

4.0 SAMPLING AND LABORATORY PROCEDURES

4.1 SOIL SAMPLING

Soil sampling will be conducted according to the following procedures:

- Characterize the sample according to the modified Burmister soil classification system.
- If advancing soil borings and field screening exhibits evidence of contamination (e.g. odors, staining, elevated PID measurements), collect an aliquot of soil from each sampling location and place in labeled sealable plastic bags. The bag should be labeled with the soil boring number and the depth the sample was collected. Place the plastic bags in a chilled cooler to await selection of samples for laboratory analysis.
- After selecting which samples will be analyzed in the laboratory, fill the required laboratorysupplied sample jars with the soil from the selected sampling location or labeled sealable plastic bags. Seal and label the sample jars as described in Section 4.5 of this QAPP and place in an ice-filled cooler.
- Decontaminate any soil sampling equipment between sample locations as described in Section 3.4 of this QAPP.
- Record boring number, sample depth and sample observations (evidence of contamination, PID readings, soil classification) in field log book and boring log data sheet, if applicable.

4.2 MONITORING WELL SAMPLING

Groundwater samples will be collected at least one week following well development. Low flow sampling techniques will be used, as described in U.S. EPA's Ground-Water Sampling Guidelines for Superfund and RCRA Project Managers [EPA 542-S-02-001, May 2002]. Sampling will be conducted according to the following procedure:

- Prepare the sampling area by placing plastic sheeting over the well. Cut a hole in the sheeting to provide access to the well cover.
- Slowly remove the locking cap and immediately measure the vapor concentrations in the well with a PID calibrated to the manufacturer's specifications.
- Measure the depth to water and total well depth, and check for the presence of floating nonaqueous phase liquid (NAPL) using an oil/water interface probe. For the deep wells

(SB/MW-104 and SB/MW-105), also test for DNAPL by lowering the oil-water interface probe through the water column until it reaches the bottom of the well. Measure the thickness of NAPL, if any, and record in field book and well log. Collect a sample of NAPL using a disposable plastic weighted bailer or similar collection device. Groundwater samples will not be collected from wells containing measurable NAPL; however, we will collect a sample of the product for fingerprint analysis.

- Use the water level and total well depth measurements to calculate the length of the mid-point of the water column within the screened interval. For example, for a well where the total depth is 20 feet, screened interval is 10 to 20 feet, and depth to water is 14 feet, the mid-point of the water column within the screened interval would be 17 feet.
- Connect dedicated tubing to either a submersible or bladder pump and lower the pump such that the intake of the pump is set at the mid-point of the water column within the screened interval of the well. Connect the discharge end of the tubing to the flow-through cell of a multi-parameter meter. Connect tubing to the output of the cell and place the discharge end of the tubing in a five-gallon bucket.
- Activate the pump at the lowest flow rate setting of the pump.
- Measure the depth to water within the well. The pump flow rate may be increased such that the water level measurements do not change by more than 0.3 feet as compared to the initial static reading. The well-purging rate should be adjusted so as to produce a smooth, constant (laminar) flow rate and so as not to produce excessive turbulence in the well. The expected targeted purge rate will be approximately 0.5 liters and will be no greater than 3.8 liters/minute.
- Transfer discharged water from the 5-gallon buckets to 55-gallon drums designated for wellpurge water.
- During purging, collect periodic samples and analyze for water quality indicators (e.g., turbidity, pH, temperature, dissolved oxygen, reduction-oxidation potential, and specific conductivity) with measurements collected approximately every five minutes.
- Continue purging the well until turbidity is less than 50 NTU and water quality indicators have stabilized to the extent practicable. The criteria for stabilization will be three successive readings for the following parameters and criteria:

Parameter	Stabilization Criteria
PH	+/- 0.1 pH units
Specific Conductance	+/- 3% mS/cm
ORP/Eh	+/- 10mV
Turbidity	<50 NTU
Dissolved Oxygen	+/- 0.3 mg/l

Table 1 Stabilization Criteria

Notes: mS/cm = millisievert per centimeter

mV = millivolts

NTU = nephelometric turbidity units

mg/l = milligrams per liter

- If the water quality parameters do not stabilize and/or turbidity is greater than 50 NTU within two hours, purging may be discontinued. Efforts to stabilize the water quality for the well must be recorded in the field book, and samples may then be collected as described herein.
- After purging, disconnect the tubing to the inlet of the flow-through cell. Collect groundwater samples directly from the discharge end of the tubing and place into the required sample containers as described in Section 4.3 of this QAPP. Label the containers as described in Section 4.5 of this QAPP and place in a chilled cooler.
- Collect one final field sample and analyze for turbidity and water quality parameters (pH, temperature, dissolved oxygen, reduction-oxidation potential, and specific conductivity).
- Once sampling is complete, remove the pump and tubing from the well. Disconnect the tubing and place it back in the well for reuse during the next sampling event. Dispose of the sample filter in a 55-gallon drum designated for disposable sampling materials and PPE. The purge water will be managed as described in Section 3.5 of this QAPP.
- Decontaminate the pump, oil/water interface probe, and flow-through cell, as described in Section 3.4 of this QAPP.
- Record all measurements (depth to water, depth to NAPL, water quality parameters, turbidity), calculations (well volume) and observations in the project logbook and field data sheet, if applicable.

Groundwater samples will be placed directly into laboratory-supplied sample bottles. The samples will be analyzed in a laboratory following NYSDEC ASP Category B deliverables. Groundwater samples will be analyzed for volatile organic compounds (VOCs) using EPA Method 8260, semi-volatile organic compounds (SVOCs) using EPA Method 8270, pesticides using EPA Method 8081, polychlorinated biphenyls (PCBs) using EPA Method 8082, and total and filtered Target Analyte List (TAL) metals (6000/7000 series). For wells that contain free-phase product, a sample of the product will be collected and analyzed for flashpoint.

4.3 LABORATORY METHODS

Table 2 summarizes the laboratory methods that will be used to analyze field samples and the sample container type, preservation, and applicable holding times. An ELAP-Certified laboratory will be used for all chemical analyses in accordance with DER-10 2.1(b) and 2.1(f), including Category B Deliverables.

	Labu	n ator y Analytica	i vietilous for Analysis	Groups	-
Matrix	Analysis	EPA Method	Bottle Type	Preservative	Hold Time
	TCL VOCs	8260	2 oz. clear glass w/ septa top	4°C	14 days
	TCL SVOCs	8270	Glass 4 oz. Jar	4°C	7 days
Soil	TCL Metals	6010	Glass 4 oz. Jar	4°C	180 days
	Pesticides	8081	Glass 4 oz. Jar	4°C	7 days
	PCBs	8082	Glass 4 oz. Jar	4°C	7 days
	TCL VOCs	8260	40 mL glass vial, septa top	4°C, HCL	14 days
	TCL SVOCs	8270	Glass 1L Bottle - TFE cap	4°C	7 days
Groundwater	TCL Metals (total and dissolved)	6010B/7470A/7471A	Plastic 500 ml Bottle	4°C	180 days/ Hg 28 days
	Pesticides	8081	Glass 1L Bottle – TFE cap	4°C	7 days
	PCBs	8082	Glass 1L Bottle – TFE cap	4°C	7 days

 Table 2

 Laboratory Analytical Methods for Analysis Groups

4.4 QUALITY CONTROL SAMPLING

In addition to the laboratory analysis of the investigative and remedial soil and groundwater samples, additional analysis will be included for quality control measures, as required by the Category B sampling techniques. These samples will include equipment rinsate blanks, trip blanks, matrix spike/matrix spike duplicates (MS/MSD), and duplicate/blind duplicate samples at a frequency of one sample per 20 field samples collected. The trip blanks will be analyzed for VOCs only. Table 3 provides a summary of the field samples and QA/QC samples to be analyzed by the laboratory.

					QC Sa	mples	
Sample Type	Parameters	EPA Analytical Method ¹	Field Samples	Equipment Blank ²	Trip Blank ²	MS/MSD ²	Duplicate ²
	VOCs	8260	10	1	1	1	1
a 11	TCL SVOCs	8270	10	1		1	1
Soil	TCL Metals	6010	10	1		1	1
	Pesticides	8081	10	1		1	1
	PCBs	8082	10	1		1	1
	VOCs	8260	11	1	1	1	1
Groundwater	TCL SVOCs	8270	11	1		1	1
Groundwater	TCL Metals	6010B/7470A/7471A	22	1		1	1
	Pesticides	8081	11	1		1	1
	PCBs	8082	11	1		1	1

 Table 3

 Field Sample and OC Sample Quantities

Notes:

MS/MSD - matrix spike/matrix spike duplicate

¹NYSDEC Category B deliverables

² One QC sample per twenty field samples or sample shipment

4.5 SAMPLE HANDLING

4.5.1 Sample Identification

All samples will be consistently identified in all field documentation, chain-of-custody documents and laboratory reports using an alpha-numeric code. Groundwater samples will be identified by the monitoring well number, and soil boring samples will be identified by the soil boring number followed by the sample depth interval (in parenthesis). Waste characterization samples collected from 55-gallon drums will be identified by the drum number (e.g., D-1 or D-2) followed by a sample type designation (LQ for liquid and SD for solid).

The field duplicate samples will be labeled with a dummy sample location to ensure that they are submitted as blind samples to the laboratory. The dummy identification will consist of the sample type followed by a letter. For duplicate soil boring samples, the sample depth will be the actual sample depth interval. Trip blanks and field blanks will be identified with "TB" and "FB", respectively.

Table 4 provides examples of the sampling identification scheme.

Examples of Sample Names	
Sample Description	Sample Designation
Soil sample collected from 5 to 7 feet at boring SB-4	SB-4 (5-7)
Groundwater sample collected from monitoring well MW-6	MW-6
MS/MSD duplicate sample from MW-5	MW-5-MS
Duplicate sample from 12 to 14 feet at SB-4	SB-4B (12-14)

Table 4

4.5.2 Sample Labeling and Shipping

All sample containers will be provided with labels containing the following information:

- Project identification
- Sample identification
- Date and time of collection
- Analysis(es) to be performed •
- Sampler's initials

Once the samples are collected and labeled, they will be placed in chilled coolers and stored in a cool area away from direct sunlight to await shipment to the laboratory. All samples will be shipped to the laboratory twice per week. At the start and end of each workday, field personnel will add ice to the coolers as needed.

The samples will be prepared for shipment by placing each sample in a sealable plastic bag, then wrapping each container in bubble wrap to prevent breakage, adding freezer packs and/or fresh ice in sealable plastic bags and the chain-of-custody (COC) form. Samples will be shipped overnight (e.g., Federal Express) or transported by a laboratory courier. All coolers shipped to the laboratory will be sealed with mailing tape and a COC seal to ensure that the coolers remain sealed during delivery.

4.5.3 Sample Custody

Field personnel will be responsible for maintaining the sample coolers in a secured location until they are picked up and/or sent to the laboratory. The record of possession of samples from the time they are obtained in the field to the time they are delivered to the laboratory or shipped off-site will be documented on chain-of-custody (COC) forms. The COC forms will contain the following information: project name; names of sampling personnel; sample number; date and time of collection and matrix; and signatures of individuals involved in sample transfer, and the dates and times of transfers. Laboratory personnel will note the condition of the custody seal and sample containers at sample check-in.

4.6 FIELD INSTRUMENTATION

Field personnel will be trained in the proper operation of all field instruments at the start of the field program. Instruction manuals for the equipment will be on file at the site for referencing proper operation, maintenance and calibration procedures. The equipment will be calibrated according to manufacturer specifications at the start of each day of fieldwork, if applicable. If an

instrument fails calibration, the project manager or QA/QC officer will be contacted immediately to obtain a replacement instrument. A calibration log will be maintained to record the date of each calibration, any failure to calibrate and corrective actions taken. The PID will be calibrated each day using 100 parts per million (ppm) isobutylene standard gas.

ATTACHMENT A

RESUME OF PROJECT QA/QC OFFICER, PROJECT DIRECTOR, AND PROJECT MANAGER

SENIOR VICE PRESIDENT

Michelle Lapin is a Senior Vice President with more than 20 years of experience in the assessment and remediation of hazardous waste issues. She leads the firm's Hazardous Materials group and offers extensive experience providing strategic planning and management for clients. Ms. Lapin has been responsible for the administration of technical solutions to contaminated soil, groundwater, air and geotechnical problems. Her other duties have included technical and report review, proposal writing, scheduling, budgeting, and acting as liaison between clients and regulatory agencies, and project coordination with federal, state, and local authorities.

Ms. Lapin's hydrogeologic experience includes groundwater investigations, and formulation and administration of groundwater monitoring programs in New York, New Jersey, Connecticut, New Hampshire, Massachusetts, Rhode Island, Virginia, and Maryland. Her experience with groundwater contamination includes Level B hazardous waste site investigations; leaking underground storage tank studies, including hazardous soil removal and disposal and associated soil and water issues; soil gas/vapor intrusion surveys; and wetlands issues. Ms. Lapin is experienced in coordinating and monitoring field programs concerning hazardous waste cell closures. She has directed numerous Phase I, Phase II, and Phase III investigations, many of them in conjunction with developers, law firms, lending institutions, and national retail chains. She is also experienced in the cleanup of contaminated properties under Brownfield Cleanup Program (BCP) regulations.

BACKGROUND

Education

M.S., Civil Engineering, Syracuse University, 1985 B.S., Civil Engineering, Clarkson University, 1983

Professional Licenses/Certifications

New York State P.E. State of Connecticut P.E.

Professional Memberships

Member, American Society of Professional Engineers (ASPE), National and CT Chapters Member, American Society of Civil Engineers (ASCE), National and CT Chapters Member, Connecticut Business & Industry Association (CBIA), CBIA Environmental Policies Council

Years of Experience

Year started in company: 1994 Year started in industry: 1986

RELEVANT EXPERIENCE

West 61st Street Rezoning/Residential Development, New York, NY

Ms. Lapin is directing the firm's hazardous materials work for this mixed-use development in Manhattan. AKRF was retained by the Algin Management Co. to prepare an EIS for the proposed rezoning of the western portion of the block between West 60th and 61st Streets, between Amsterdam and West End Avenues. The proposed action



SENIOR VICE PRESIDENT p. 2

rezoned the western half of the block, thus facilitating the development of two 30-story residential towers with accessory parking spaces, and landscaped open space. The EIS examined a "worst case" condition for rezoning the block, which allowed Algin to build a residential building of approximately 375,000 square feet at their site. The building now contains 475 apartments, 200 accessory parking spaces, a health club, and community facility space. This site, with the services of AKRF, entered into New York State's Brownfield Cleanup Program (BCP). On-site issues included underground storage tanks remaining from previous on-site buildings, petroleum contamination from these tanks and possibly from off-site sources, and other soil contaminants (metals, semi-volatile organic compounds, etc.) from fill materials and previous on-site buildings. AKRF oversaw the adherence to the Construction Health and Safety Plan (HASP), which was submitted to and approved by the NYSDEC, and monitoring the waste streams, to ensure that the different types of waste are being disposed of at the correct receiving facilities. This oversight also included confirmation and characteristic soil sampling for the receiving facilities and NYSDEC. A "Track 1" Clean up of the majority of the property (the portion including the buildings) was completed and the final Engineering Report was approved by the NYSDEC. AKRF is currently completing a smaller portion of the property which includes a tennis court and landscaped areas.

68, 76 and 78 Forest Street and 96-98 Grove Street, Stamford, CT

Ms. Lapin led this project, for which AKRF was retained to complete a Phase I Environmental Site Assessment (ESA) of five residential properties, and asbestos surveys and XRF paint surveys of the five multi-family residential structures prior to a real estate transaction. The investigations were completed to clear the way for demolition of the residential structures and prepare the properties for development into the Highgrove high rise condominium complex. AKRF represented the purchaser and site developer during the due diligence process, identified areas of environmental concern, and completed underground storage tank closure activities prior to initiating site development. In addition, AKRF conducted a Phase I ESA of a property on Summer Street that was being used by the developer as a "temporary" office building and a parking area utilized as a sales center and apartment model for the Highgrove residential development.

Shelton Storage Deluxe, Shelton, CT

AKRF completed Phase I, Phase II and Tank Removal/Remediation services for a proposed storage facility in Shelton, Connecticut. Based on this information from the Phase I ESA, AKRF conducted a Phase II study that revealed groundwater impact (gasoline), possibly from an off-site source. Additional testing was then conducted to determine the source of the gasoline contamination. Testing of a wood block floor revealed concentrations of volatile and semivolatile organic compounds and total petroleum hydrocarbons; therefore, disposal of this material had to be as a petroleum-contaminated waste. The additional testing included upstream and downstream surface water samples, and on-site detention pond water and sediment samples. Subsequent to the Phase II testing, a 4,000-gallon on-site underground storage tank was removed. Upon removal, contaminated soil and groundwater were observed and a spill was called into the CTDEP. Following completion of remedial activities and submission of a closure report, the spill was closed by the CTDEP. Ms. Lapin directed the firm's efforts to complete this project.

Hudson River Park, New York, NY

Ms. Lapin is directing AKRF's hazardous materials work during construction of Hudson River Park, a 5-mile linear park along Manhattan's West Side. As the Hudson River Park Trust's (HRPT's) environmental consultant, AKRF is overseeing preparation and implementation of additional soil and groundwater investigations (working with both NYSDEC and NYCDEP), all health and safety activities, removal of both known underground storage tanks and those encountered during construction. Previously, the firm performed hazardous materials assessments as part of the Environmental Impact Statement (EIS) process, including extensive database and historical research, as well as soil and groundwater investigations. Ms. Lapin has been the senior consultant for the soil and groundwater investigations and remediation, and the asbestos investigations and abatement oversight.

Fiterman Hall Deconstruction and Decontamination Project, New York, NY



SENIOR VICE PRESIDENT p. 3

The 15-story Fiterman Hall building, located at 30 West Broadway between Barclay and Murray Streets, originally constructed as an office building in the 1950s, had served as an extension of the City University of New York (CUNY) Borough of Manhattan Community College (BMCC) since 1993. The building was severely damaged during the September 11, 2001, attack on the World Trade Center (WTC) when 7 WTC collapsed and struck the south façade of the building, resulting in the partial collapse of the southwest corner of the structure. The building was subsequently stabilized, with breaches closed and major debris removed, however extensive mold and WTC dust contaminants remain within the building, which must be taken down. The project requires the preparation of two EASs for the redevelopment of Fiterman Hall—one for the deconstruction and decontamination of the building on the site. AKRF is currently preparing the EAS for the Deconstruction and Decontamination project, which includes the deconstruction of the interior and exterior of the building, the removal and disposal of all building contents, and the deconstruction of the existing, approximately 377,000-gross-square-foot partially collapsed structure. Ms. Lapin was the reviewer for the deconstruction and decontamination plans for the EAS. The cleanup plan is due to be submitted shortly to the U.S. Environmental Protection Agency; once approved, remediation work will begin, followed by the deconstruction and rebuilding of Fiterman.

Brooklyn Bridge Park, Brooklyn, NY

AKRF is preparing an Environmental Impact Statement (EIS) and providing technical and planning support services for Brooklyn Bridge Park, which will revitalize the 1.3-mile stretch of the East River waterfront between Jay Street on the north and Atlantic Avenue on the south. The new park, to be completed by 2010, would allow public access to the water's edge, allowing people to enjoy the spectacular views of the Manhattan skyline and New York Harbor. It would also provide an array of passive and active recreational opportunities, including lawns, pavilions, and a marina. As with many waterfront sites around New York City, the lands along the Brooklyn waterfront have a long history of industrial activities. Some of these industries used dangerous chemicals and generated toxic by-products that could have entered the soil and groundwater. In addition, landfilling activities along the shoreline also made use of ash and other waste materials from industrial processes. Based on site inspections and historical maps, government records, and other sources, AKRF is in the process of investigating the potential for the presence for hazardous materials in the park. This information will be compiled into a Phase 1 Environmental Site Assessment report. AKRF will also provide support to the design team related to designing the project to minimize costs related to remediating hazardous materials where possible. Ms. Lapin is serving as senior manager for the hazardous materials investigations, including procuring a Beneficial Use Determination (BUD) from the New York State Department of Environmental Conservation (NYSDEC) for the acceptance of fill materials to the site.

Columbia University Manhattanville Academic Mixed-Use Development, New York, NY

Ms. Lapin is serving as Hazardous Materials Task Leader on this Environmental Impact Statement (EIS) for approximately 4 million square feet of new academic, research and neighborhood uses to be constructed north of Columbia University's existing Morningside campus. The work has included Phase I Environmental Site Assessments for the properties within the site boundaries and estimates for upcoming investigation and remediation.

To date, the firm's Hazardous Materials group has performed 30 Phase I Environmental Site Assessments for properties within the development area. In addition, a Preliminary Environmental Site Assessment (PESA) was completed in conjunction with the Environmental Impact Statement (EIS). Based on the Phase I studies, AKRF conducted a subsurface (Phase II) investigation in accordance with an NYCDEP-approved investigative work plan and health and safety plan. The objective of the subsurface investigation was to characterize the subsurface conditions on the property and determine whether past or present on-site and/or off-site potential sources of contamination have adversely affected the study site, and to use the analytical data collected during AKRF's subsurface investigation, to evaluate any potential environmental risks and/or the need for remedial action at the site prior to future development. Subsurface activities included the advancement of soil borings, groundwater



SENIOR VICE PRESIDENT p. 4

monitor wells, and the collection of soil and groundwater samples for laboratory analysis. This study was used to estimate remediation costs of contaminated soil, groundwater and hazardous building materials, including lead-based paint and asbestos-containing materials.

Albert Einstein College of Medicine Center for Genetic and Translational Medicine, Bronx, NY

Ms. Lapin directed the firm's hazardous materials work in connection with the construction a new Center for Genetics and Translational Medicine (CGTM) building on the Bronx campus of the Albert Einstein College of Medicine of Yeshiva University. AKRF prepared an Environmental Assessment Statement (EAS) that examined such issues as land use, zoning, air quality, urban design and visual resources, hazardous materials, traffic, noise, and air quality. Ms. Lapin's work included analysis of the existing conditions and potential impacts that the construction could cause to the environment and human health.

Yonkers Waterfront Redevelopment Project, Yonkers, NY

For this redevelopment along Yonkers Hudson River waterfront, Ms. Lapin headed the remedial investigation and remediation work that included Phase I assessments of 12 parcels, investigations of underground storage tank removals and associated soil remediation, remedial alternatives reports, and remedial work plans for multiple parcels. Several of the city-owned parcels were remediated under a Voluntary Cleanup Agreement; others were administered with state Brownfields grants. Hazardous waste remediation was completed on both brownfield and voluntary clean-up parcels, which enabled construction for mixed-use retail, residential development, and parking.

Davids Island Site Investigations, New Rochelle, NY

Ms. Lapin managed the hazardous materials investigation of Davids Island, the largest undeveloped island on the Long Island Sound in Westchester County. The 80-acre island features pre- and post-Civil War military buildings and parade grounds, and is viewed as a major heritage, tourism, and recreational amenity. The island, formerly known as Fort Slocum, was used by the U.S. military, beginning in the 19th century, as an Army base, hospital, and training center. The island was planned for county park purposes. The investigation included a Phase I site assessment, with historical research going back to the 17th century, a Phase II subsurface investigation, underground storage tank investigations, and asbestos surveys of all remaining structures. Cost estimates were submitted to Westchester County for soil remediation, asbestos abatement, and building demolition.

Site Selection and Installation of 11 Turbine Generators, New York and Long Island, NY

AKRF was retained by the New York Power Authority (NYPA) to assist in the State Environmental Quality Review Act (SEQRA) review of the proposed siting, construction, and operation of 11 single-cycle gas turbine generators in the New York metropolitan area. Ms. Lapin managed the hazardous materials investigation of the sites. The work has included Phase I site assessments, subsurface investigations, and construction health and safety plans.

Cross Westchester (I-287) Expressway Phases V and VI, Westchester County, NY

For the New York State Department of Transportation (NYSDOT), Ms. Lapin served as Project Manager and was responsible for directing the contaminated materials aspect of the final design effort for the reconstruction of Westchester County's major east-west artery. As part of her duties, Ms. Lapin was responsible for managing the asbestos investigations at eight bridges and wetland delineation along the entire corridor, as well as writing the scope of work and general management of the project.

Supermarket Redevelopment, New Fairfield, CT

AKRF provided consulting services to the developer and owner of a 9-acre site included conducting a remedial investigation and remediation of a site contaminated from former dry cleaning operations and off-site gasoline spills. The investigation included the installation of monitoring wells in three distinct aquifers, geophysical logging, pump tests, and associated data analysis. Ms. Lapin presented the environmental issues and planned remediation to



SENIOR VICE PRESIDENT p. 5

local and state officials during the early stages of the planning process to incorporate their comments into the final remedial design. A remedial action work plan (RAWP) was completed and approved by the Connecticut Department of Environmental Protection within a year to enable redevelopment work for a new supermarket and shopping center. The RAWP included the remediation of soil within the source area and a multi-well pump and treat system for the recovery of non-aqueous and dissolved phase contamination in groundwater. The design of the recovery well system included extensive groundwater modeling to ensure capture of the contaminant plume and the appropriate quantity and spacing of the wells. Ms. Lapin directed the soil removal remedial activities and monitoring for additional potential contamination during construction. In addition, AKRF performed comprehensive pre-demolition asbestos and lead-based paint surveys of the former site structures, and provided environmental consulting support for the development of the site. The groundwater remediation system was installed during site development and began operation once development was complete.

Target Stamford, Stamford, CT

AKRF originally completed a Phase I Environmental Site Assessment (ESA) for a developer of this property, located at southeastern corner of Broad Street and Washington Boulevard in downtown Stamford, Connecticut, for a proposed residential development. Four years later, an update of this Phase I ESA was conducted for a proposed Target retail development. The study area included the current Target site and the west-adjacent site currently under construction as a residential building. Following the Phase I report, a subsurface (Phase II) investigation was conducted, which included 21 soil borings, groundwater monitor wells, soil and groundwater sample collection and analysis. The results of the Phase II investigation were used to develop a remediation strategy. An additional Phase I/Phase II investigation was conducted of the adjacent former transmission repair facility, which included a site inspection, review of local and state records, an underground storage tank markout survey, advancement of 12 soil borings, and collection of soil samples for laboratory analysis. AKRF also conducted asbestos surveys prior to abatement and demolition of the former Broad Street and Washington Boulevard buildings.

East 75th/East 76th Street Site, New York, NY

Ms. Lapin served as Senior Manager for this project that encompassed coordination and direct remediation efforts of this former dry cleaning facility and parking garage prior to the sale of the property and its ultimate redevelopment for use as a private school. A preliminary site investigation identified 20 current and former petroleum and solvent tanks on the property. A soil and groundwater testing program was designed and implemented to identify the presence and extent of contamination resulting from potential tank spills. This investigation confirmed the presence of subsurface petroleum contamination in the soil and solvent contamination former dry cleaning activities in the bedrock. AKRF completed oversight of the remediation under the State's Voluntary Cleanup Program. Remediation, consisting of tank removals and excavation of contaminated soil and the removal of solvent-contaminated bedrock down to 30 feet below grade, has been completed. AKRF completed oversight of the pre-treatment of groundwater prior to discharge to the municipal sewer system and is currently completing an off-site study to determine impacts to groundwater in downgradient locations.

Former Macy's Site, White Plains, NY

Ms. Lapin managed the pre-demolition work for Tishman Speyer. Work included a Phase I site assessment; subsurface investigation (Phase II), including the analysis of soil and groundwater samples for contamination; a comprehensive asbestos, lead paint, and PCB investigation; radon analysis; and coordination and oversight of the removal of hazardous materials left within the building from previous tenants. Work also included asbestos abatement specifications and specifications for the removal of two 10,000-gallon vaulted fuel-oil underground storage tanks.

Storage Deluxe, Various Locations, NY



SENIOR VICE PRESIDENT p. 6

Ms. Lapin manages the firm's ongoing work with Storage Deluxe, which includes Phase I and Phase II subsurface investigations, underground storage tank removals and associated remediation, asbestos surveys and abatement oversight, and contaminated soil removal and remediation for multiple sites in Connecticut, the Bronx, Brooklyn, Manhattan, Westchester County, and Long Island.

Home Depot, Various Locations, NY

Ms. Lapin, serving as either Project Manager or Senior Manager, has managed the investigations and remediation at multiple Home Depot sites in the five boroughs, Long Island, and Connecticut. The investigations have included Phase I and II site assessments, asbestos and lead paint surveys, abatement specifications and oversight, and soil and groundwater remediation.

Avalon on the Sound, New Rochelle, NY

For Avalon Bay Communities, Ms. Lapin is managing the investigations and remediation of two phases of this residential development, including two luxury residential towers and an associated parking garage. Remediation of the first phase of development (the first residential tower and the parking garage) included gasoline contamination from a former taxi facility, fuel oil contamination from multiple residential underground storage tanks, and chemical contamination from former on-site manufacturing facilities. The remediation and closure of the tank spills was coordinated with the New York State Department of Environmental Conservation (NYSDEC). The initial investigation of the Phase II development—an additional high-rise luxury residential building—detected petroleum contamination. A second investigation was conducted to delineate the extent of the contamination and estimate the costs for remediation. AKRF oversaw the remediation and conducted the Health and Safety Monitoring. The remediation was completed with closure and approvals of the NYSDEC.

Mill Basin, Gerritsen Inlet, and Paerdegat Basin Bridges, Final Design, Shore Parkway, Brooklyn, NY

Following the preparation of the Generic Environmental Impact Statement (GEIS) for the Belt Parkway Bridges Project, the firm was retained for supplemental work during the final design phase of the project. This included NEPA and SEQRA documentation for three of the bridges—Mill Basin, Gerritsen Inlet, and Paerdegat Basin which will be federally funded. Ms. Lapin managed the contaminated materials investigation that included a detailed subsurface contaminated materials assessment, both subaqueous and along the upland approaches.

NYSDOT Transportation Management Center (TMC), Hawthorne, NY

AKRF conducted environmental studies for the NYSDOT at the current troopers' headquarters in Hawthorne, NY. The property is the proposed site of a new Transportation Management Center. AKRF completed a comprehensive asbestos survey of the on-site building and prepared asbestos abatement specifications; performed a Phase I site assessment; conducted an eletromagnetic (EM) survey that located two fuel oil underground storage tanks, and developed removal specifications for the two underground storage tanks and an aboveground storage tank.

Metro-North Railroad Poughkeepsie Intermodal Station/Parking Improvement Project, Poughkeepsie, NY

Ms. Lapin served as Project Manager of the hazardous materials investigation in connection with AKRF's provision of planning and environmental services for parking improvement projects at this station along the Hudson Line. The project included an approximately 600-space garage, additional surface parking, and an intermodal station to facilitate bus, taxi, and kiss-and-ride movements. Ms. Lapin conducted Phase I and II contaminated materials assessments and worked with the archaeologists to locate an historical roundhouse/turntable.



SENIOR VICE PRESIDENT p. 7

Metro-North Railroad Golden's Bridge Station Parking Project, Westchester County, New York

For Metro-North Railroad, Ms. Lapin managed a Phase I Environmental Site Assessment of a property that has since become the new parking area, used by the existing Golden's Bridge train station. Ms. Lapin also conducted a subsurface (Phase II) investigation of the original parking area, track area, and existing platform for the potential impact of moving tracks in the siding area to extend the existing parking area and adding an access from a proposed overhead walkway (connecting the train station to the new parking area). The study also included an assessment for lead-based paint and asbestos on the platform structures.

East River Science Park, New York, NY

Originally, New York University School of Medicine (NYUSOM) retained the firm to prepare a full Environmental Impact Statement (EIS) for its proposed East River Science Park (ERSP). The proposed complex was to occupy an underutilized portion of the Bellevue Hospital campus between East 30th Street and approximately East 28th Street, immediately south of NYU's campus. Phase I was to consist of 618,000 square feet of development, including a clinical practice and research building, a biotech center, 220 housing units for post-doctorate staff, a child care center, and a conference center. This phase would include reuse of the former Bellevue Psychiatric Building, an historic structure on 30th Street east of First Avenue. Phase II would see development of a second biotech building with a library to serve NYU and Bellevue at the eastern end of the block between 29th and 30th Streets. Phase III would follow with a third biotech building and parking.

The EIS for the project considered a full range of issues, including land use, socioeconomics, shadows, historic resources, open space, traffic and transportation, air quality, noise, and construction. The firm also prepared all of the traffic and transportation studies for the urban design and master planning efforts. Ms. Lapin managed the Phase I Environmental Site Assessment and other hazardous materials-related issues. Events relating to September 11, 2001 put a hold on the project for a number of years. When it resurfaced, a new developer stepped in and the scope of the project decreased. Ms. Lapin updated the hazardous materials issues for the new developer and consulted with them regarding remediation strategies and involvement of regulatory agencies. For the actual remediation/development, the city requested oversight by AKRF to represent their own interests (the city is retaining ownership of the land). Ms. Lapin is currently directing the remediation oversight on behalf of the City of New York for the remediation of this former psychiatric hospital building, laundry building and parking areas associated with Bellevue Hospital. The new development includes a biotechnology center (Commercial Life Science Research and Office Park) comprising two buildings (combined 550,000 square feet), street level retail, and an elevated plaza.

Roosevelt Union Free School District - District-wide Improvement Program, Roosevelt, NY

Ms. Lapin managed the hazardous materials investigation for the Draft and Final Environmental Impact Statements for the improvement program, which included the demolition of three existing elementary schools and portions of the junior-senior high school, and the reconstruction of three replacement elementary schools, a separate replacement middle school, and renovations to the high school. Following the EIS, additional hazardous materials investigations were completed, including comprehensive asbestos and lead surveys; Phase I and Phase II Environmental Site Assessments; preparing asbestos, lead, hazardous materials and demolition specifications; and obtaining site-specific variances from the New York State Department of Labor (NYSDOL). AKRF continues to provide asbestos and lead project monitoring and air monitoring, and environmental remediation oversight. The middle school remediation was conducted through coordination with the NYSDEC, NYSDOH, the New York State Education Department and the local school district. The project was approved and construction/renovation for the new middle school is complete. The school will be open for the Fall 2008 semester as planned. AKRF continues to provide oversight for ongoing abatement at a number of the schools, and overall environmental consulting to the school district. AKRF continues to provide asbestos and lead project monitoring and air monitoring to provide asbestos and lead project monitoring and air monitoring to the school district. AKRF continues to provide asbestos and lead project monitoring and air monitoring, and environmental environmental environmental environmental consulting to the school district. AKRF continues to provide asbestos and lead project monitoring and air monitoring, and environmental remediation oversight during the program's demolition and construction phases.



PROFESSIONAL GEOLOGIST

Mr. Schwendt is a senior professional geologist for AKRF and has 11 years of experience in the environmental consulting field. Mr. Schwendt has extensive experience in Phase II activities involving subsurface soil and groundwater investigations, and has been involved in all aspects of soil and groundwater remediation, including those related to manufactured gas plants (MGP). He has managed and implemented large-scale site investigations and remedial measures for various properties under different regulatory programs including the New York State Department of Environmental Conservation's (NYSDEC) Voluntary Cleanup Program, New Jersey's Industrial Site Recovery Act (ISRA), and Pennsylvania's Land Recycling program. Mr. Schwendt also conducts and manages Phase I Environmental Site Assessments for various clients from a variety of industries.

In addition, Mr. Schwendt has extensive experience in underground and aboveground storage tank (UST) management, including UST removals, installations, and upgrades. He has designed and implemented remedial investigations surrounding UST releases and overseen the installation and maintenance of pump-and-treat remedial systems. He has performed storage tank compliance audits and maintenance inspections all across the country and prepared Spill Prevention, Control, and Countermeasures Plans (SPCC Plans) for over 90 individual facilities, including personnel training programs.

Mr. Schwendt worked with several other firms prior to joining AKRF, which provided him with a variety of skills. He has expertise with Environmental Emergency Response Plans, Integrated Contingency Plans, Phase I Environmental Site Assessments, and multi-phase compliance audits, including some international projects. He has also performed various types of hydrogeologic testing, including pilot tests, slug tests, pump tests and groundwater modeling, and has been responsible for data review and management.

BACKGROUND

Education

B.A., Earth Science and Environmental Studies, Tulane University, 1991M.S., Geology, University of Delaware, 2002

Years of Experience

Year started in company: 2002 Year started in industry: 1995

RELEVANT EXPERIENCE

Lincoln Center Development Project, New York, NY

On behalf of the Lincoln Center Development Project, Inc., Mr. Schwendt conducted a Subsurface (Phase II) Investigation in the area of an underground storage tank (UST) farm located beneath the lower garage level of the West 62nd Street parking garage at Lincoln Center. The Phase II study was prompted by a request from the New York State Department of Environmental Conservation (NYSDEC) to properly close out the tanks. The tank farm includes seventeen (17) 550-gallon gasoline USTs and one (1) 550-gallon waste oil UST. The purpose of this Phase II investigation was to determine whether historic leaks from the tanks had affected the subsurface and to assist with future tank closure activities. The Phase II report was submitted to the NYSDEC for review and included a request to close the tanks in-place instead of removing them due to the structural constraints of the tank farm location.



PROFESSIONAL GEOLOGIST p. 2

Rose Plaza on the River, Brooklyn, NY

Mr. Schwendt conducted a Subsurface (Phase II) Investigation at the 470 Kent Avenue property located in Brooklyn, New York. The objective of the subsurface investigation was to characterize the subsurface soil and groundwater conditions and determine whether past or present on-site and/or off-site potential sources of contamination have adversely affected the site. Results of the Phase II study were also intended to be used to evaluate any potential environmental risks and/or the need for remedial action at the site prior to future development. The proposed development of the site includes the construction of approximately 665 market rate dwelling units and approximately 33,750 square feet of commercial uses. The scope of the Phase II study was based on a Phase I Environmental Site Assessment (January 2004) performed by AKRF, which identified recognized environmental conditions for the site, including the potential for soil and groundwater contamination from a historical on-site manufactured gas plant, and potential underground storage tanks. Phase II activities were conducted in accordance with AKRF's Sampling Protocol and site-specific Health and Safety Plan (HASP), which was reviewed and approved by the New York City Department of Environmental Protection (NYCDEP).

Albert Einstein College of Medicine Environmental Investigation, Bronx, NY

Mr. Schwendt managed a Subsurface (Phase II) Investigation at an approximately eight-acre portion of the Jacobi Medical Center fronting on Eastchester Road in the Bronx, New York. The site, owned by New York City, contained an old boiler house, a storage warehouse, a laundry facility, and several paved parking areas. The objective of the subsurface investigation was to characterize the subsurface conditions on the property and determine whether past or present on-site and/or off-site potential sources of contamination have adversely affected the study site.

Storage Deluxe, Various Locations, NY

Mr. Schwendt is currently the project manager for assisting Storage Deluxe with the ongoing expansion of their self-storage facilities primarily in the five boroughs of New York City and Westchester County. He conducts and manages environmental due diligence needs related to their property transactions including conducting Phase I ESAs, Phase II investigations, and geophysical surveys, as well as consulting on petroleum bulk storage tank management. He assists Storage deluxe in making decisions with respect to environmental risk issues.

270 Greenwich Street, New York NY

Mr. Schwendt conducted a subsurface (Phase II) investigation that included the advancement of soil borings and the collection of soil and groundwater samples from the 270 Greenwich Street property in the Tribeca neighborhood of New York City. The site will be developed with approximately 402 dwelling units (172 rental units and 230 for sale condominiums), approximately 224,084 gross square feet of destination and local retail space, and below-grade public parking. The purpose of this Phase II subsurface investigation was to ascertain subsurface soil and groundwater quality beneath the study site and determine whether past on- or off-site operations have affected the subject property. The subsurface investigation was also intended to determine whether there are any special handling or disposal requirements for pumped groundwater sampling as well as a geophysical investigation to determine whether unknown underground storage tanks were present at the site. Field activities were performed in accordance with Mr. Schwendt's Sampling Protocol and Health and Safety Plan (HASP), which were approved by the New York City Department of Environmental Protection (NYCDEP).

Columbia University Manhattanville Rezoning and Academic Mixed-Use Development, New York, NY

Mr. Schwendt is managing the hazardous materials task on the EIS for approximately 4 million square feet of new academic, research and neighborhood uses to be constructed north of Columbia University's existing Morningside campus. The work has included more than 25 Phase I Environmental Site Assessments for the properties within



PROFESSIONAL GEOLOGIST p. 3

the site boundaries and estimates for upcoming investigation and remediation. In addition, a Preliminary Environmental Site Assessment (PESA) was completed for the whole project area. Recognized environmental concerns in the area included: current and historical underground storage tanks; current and historical auto-related use such as repair shops and gasoline stations; two historical manufactured gas holders; and a Consolidated Edison cooling plant located on West 132nd Street. Mr. Schwendt conducted a subsurface investigation at the site to characterize the subsurface conditions on the property and determine whether past or present on-site and/or off-site potential sources of contamination have adversely affected the study site, and to use the analytical data to evaluate any potential environmental risks and/or the need for remedial action at the site prior to future development.

Hudson River Park, New York, NY

Mr. Schwendt serves as an on-call consultant for the ongoing development of the Hudson River Park, the approximately 5 to 6 mile section of waterfront property from Battery Place to 59th Street along the western edge of Manhattan. He conducts subsurface investigations, provides guidance on construction and environmental health and safety issues, interfaces with regulatory agencies as necessary, and manages the mitigation of environmental conditions encountered during site development activities.

Brooklyn Bridge Park, Brooklyn, NY

AKRF is providing environmental planning and review services for the development of a new 70-acre park that will revitalize 1.5 miles of the East River waterfront between Jay Street and Atlantic Avenue. When completed, the park would provide open space and recreational facilities as well as a hotel, restaurants, retail, and historic and educational venues. Mr. Schwendt conducted a Phase I ESA and Phase II Subsurface Investigation for the proposed Brooklyn Bridge Park area and is involved with the completion of the Environmental Impact Statement.

Titan Property Management, Rego Park, NY

Mr. Schwendt is currently involved with an extensive site investigation for a property involved in the New York State Voluntary Cleanup Program. The property is resting on a plume of PCE contamination. The goal of the investigation is to determine whether the property is the source of the contamination and to collect data to provide information for the design and implementation of a site remedial system. The investigation involves extensive soil, soil gas, and groundwater investigation, and includes the investigation of surrounding properties.

ABCO Refrigeration Company, Long Island, NY

Mr. Schwendt is managing a tank closure and dry well assessment and remediation project for the ABCO Refrigeration Company. Historic contamination was found seeping from the ground in the location of an old underground storage tank, which is believed to be a source of adverse impact. An adjacent drywell has been impacted by the tank as well as from past dumping activities of a former typewriter ribbon ink manufacturing company. A site-wide investigation of the ten drywells was also implemented at the request of the Nassau County Department of Health. Mr. Schwendt undertook soil remedial activities that led to the property receiving closure with respect to the underground storage tank. Drywell remedial activities were successful and the site received approval from the EPA to continue use of on-site drywells.

Levin Management Corporation Property-Site Investigation, Pelham Manor, NY

Mr. Schwendt has been involved in the on-going site investigation of a former manufactured gas plant (MGP) and petroleum off-loading and storage until the late 1950s. Soils have also been observed to have been affected by non-aqueous phase liquid (NAPL) consisting of oil- and tar-like material. Floating or light NAPL (LNAPL) has also been detected in one on-site groundwater. The objectives of the site investigation are to collect additional data to further determine the extent of NAPL-affected soil both above and below the water table throughout the site; collect additional data to further delineate groundwater contamination throughout the site; and confirm the on-



PROFESSIONAL GEOLOGIST p. 4

site groundwater flow direction and that NAPL has not migrated to the downgradient perimeter of the site, including Eastchester Creek. Mr. Schwendt was brought on board for this project for his expertise in soil and groundwater MGP contaminant delineation.

NYCDEP Bureau of Environmental Engineering 26th Ward Wastewater Treatment Plant—Site Investigation, Brooklyn, New York

Mr. Schwendt managed and conducted environmental sampling and testing at the 26th Ward Wastewater Treatment Plant property located in Brooklyn, New York. This investigation was performed to determine the presence or absence of contamination in the soil and groundwater that would affect the proposed construction of a new raw sewage pump station. Mr. Schwendt provided the 26th Ward with the protocol necessary for the special handling and disposal of the excavated soil as well as for the groundwater that would be pumped during dewatering operations.

Olnick Organization, New York, NY

AKRF was retained by the Olnick Organization to prepare and implement an SPCC Plan for their aboveground storage tank system for an office building in Manhattan. Mr. Schwendt performed the site inspections and provided the Olnick Organization with a list of recommendations for upgrades to their fuel transfer piping system that would bring the facility into compliance with SPCC regulations. He also provided Olnick with a plan for implementing the required SPCC training program for their facility personnel.

Site investigations of former MGP Facilities/Properties for Consolidated Edison, New York City, NY & Westchester County, NY

While with another firm, Mr. Schwendt worked on this project, which included a service station in New York City and an electrical substation in Westchester County, New York. Mr. Schwendt performed the site characterizations, including subsurface soil and groundwater impact delineation and aquifer testing. The findings from these characterizations are being used by Consolidated Edison to make appropriate changes to the design specifications and to plan for appropriate handling of impacted materials and health and safety protocols during future construction activities.

UST Site Investigation and Remediation for Consolidated Edison Service Center, Queens, NY

While with another firm, Mr. Schwendt worked on this project, which included due diligence site reviews, soil boring installation, monitoring well installation, hydrogeologic testing, and water quality sampling. Risk-based closures incorporating natural attenuation and groundwater monitoring activities have been proposed. Remedial work plans are under development for other facilities where more aggressive remedial actions are required. Performed subsurface investigations and site characterizations for several other Consolidated Edison facilities including soil-gas surveys and radiological scoping survey.

Petroleum Bulk Storage Management Program for Bell Atlantic-New York (now Verizon), Manhattan, Brooklyn, Queens, Bronx, Staten Island, and Long Island, NY

While with another firm, Mr. Schwendt personally designed and conducted subsurface investigations for UST remediations including characterization of releases, soil and ground water investigations, pilot tests, slug tests, pump tests, groundwater modeling, horizontal and vertical impact delineation, and preparation of compliance documentation for regulatory agencies. He performed oversight of the installation of 'pump and treat' remedial systems and performed maintenance activities. He also supervised UST installations, upgrades and closures; implemented tank tightness testing programs; addressed on-site health and safety issues and other regulatory requirements; prepared closure reports; and managed soil disposal.

Hertz Rent-A-Car Corporate Headquarters, Park Ridge, NJ



PROFESSIONAL GEOLOGIST p. 5

Mr. Schwendt served as an in-house consultant/project manager for the environmental department at Hertz's corporate office in Park Ridge, New Jersey. He managed Phase I and Phase II investigations for real estate purchases, leases and acquisitions throughout the United States and Canada. He coordinated Hertz's subcontractors and environmental consulting firms, reviewed reports, and made recommendations to the legal and real estate departments with respect to environmental risk issues.

Temple University, Philadelphia, PA

Mr. Schwendt was a lead auditor for a multi-phase compliance audit of the five campuses of Temple University. The audit included an assessment of all of the Temple University Hospitals, the School of Medicine, the College of Science and Technology, the Tyler School of Art, the College of Engineering, Ambler College (Community and Regional Planning, Horticulture, Landscape Architecture), the Physical Plant Department, and all university facilities and maintenance departments. Regulatory programs targeted as part of the audit included, but were not limited to, federal and state air and water programs, hazardous waste management, hazardous chemicals and substances, FIFRA (pesticides), emergency response, Community Right-to-Know, TSCA (toxic substances), and petroleum bulk storage regulations. Following completion of the audit, Mr. Schwendt prepared and implemented an environmental management system that conformed to the needs and culture of the Temple University organization.

University of Pennsylvania, Philadelphia, PA

Mr. Schwendt was the lead auditor for an environmental compliance audit of the University of Pennsylvania's Department of Environmental Health and Radiation Safety. The audit included an assessment for the preparation and implementation of the university's Spill Prevention, Control, and Countermeasures Plans (SPCC Plans). Mr. Schwendt prepared and implemented the university's environmental management program and provided training for the facility personnel.

Wistar Institute, Philadelphia, PA

Mr. Schwendt was the lead auditor for an environmental compliance audit of the Wistar Institute, an independent non-profit biomedical research institute in West Philadelphia, Pennsylvania. The multi-phase audit comprised an assessment of the entire facility for compliance with federal, state and local environmental regulations and included the development of an environmental management system.

Seton Hall University, South Orange, NJ

Mr. Schwendt was a lead auditor for a multi-phase compliance audit of the Seton Hall University campus. The audit comprised an assessment of the entire facility for compliance with federal and state air and water programs, hazardous waste management programs, hazardous chemicals and substances programs, FIFRA (pesticides), emergency response and Community Right-to-Know regulations, TSCA (toxic substances), and petroleum bulk storage regulations. The audit included the development and implementation of an environmental management system for the Seton Hall University faculty and staff.

South Bronx Overall Economic Development Corporation (SoBRO) Port Morris Brownfield Opportunity Areas (BOA), Bronx, NY

Mr. Schwendt is assisting SoBRO with the in-depth and thorough analysis of existing conditions, opportunitires, and reuse potential for properties located in the proposed Port Morris Brownfield Opportunity Area with an emphasis on the identification and reuse potential of strategic brownfield sites that may be catalysts for revitalization. His work so far has included the preparation of Phase I Environmental Site Assessments for the catalyst sites and advertising on the suitability of enacting zoning changes to permit various property uses.



ENVIRONMENTAL SPECIALIST

Stephen Grens, Jr. is an Environmental Specialist with expertise in Phase I and II site assessments and comprehensive asbestos surveys. He has completed assessments in New York, New Jersey, Connecticut, Pennsylvania, North Carolina, South Carolina, and Georgia. Mr. Grens is also actively involved in data interpretation and report preparation.

BACKGROUND

Education

B.S., Environmental Sciences, State University of New York (SUNY), Purchase, Expected Graduation Date: May 2010

Licenses/Certifications

New York State Certified Asbestos Inspector, Asbestos Project Monitor, and Air Sampling Technician

LIRR Roadway Worker

OSHA HAZWOPER Site Safety Supervisor

NYC Department of Buildings (DOB) Expediter

Years of Experience

Year started in company: 1996

Year started in industry: 1996

RELEVANT EXPERIENCE

Former Domino Sugar Refinery

Mr. Grens performed environmental oversight for the installation of numerous groundwater monitor wells, soil borings and soil and groundwater sampling. Soil and groundwater sampling and monitoring are being performed in accordance with the NYCDEP approved workplan.

Triangle Parcel

Mr. Grens performed environmental oversight for the installation of numerous groundwater monitor wells, soil borings and soil and groundwater sampling. Soil and groundwater sampling and monitoring are being performed in accordance with the NYSDEC approved workplan.

Gedney Way Landfill, White Plains, NY

Mr. Grens performed environmental oversight for the installation of numerous groundwater monitor wells, soil gas vapor extraction points, test pits, soil removal and soil and groundwater sampling. Remedial activities at the landfill are being performed for landfill closure in accordance with the NYSDEC approved workplan.



ENVIRONMENTAL SCIENTIST p. 2

Flushing Industrial Park, Flushing, NY

Mr. Grens performed environmental and remediation oversight including the implantation of the site specific health and safety plan (HASP) during excavation activities at the Flushing Industrial Park site. Approximately 22,762 tons of PCB contaminated soil and 55,629 tons of non-hazardous soil were remediated and disposed of at the appropriate receiving facilities. The environmental clean-up activities at the Flushing Industrial site were done in accordance with the U.S. Environmental Protection Agency (EPA) and the New York State Department of Environmental Conservation (NYSDEC) under the Brownfields Clean-Up Program. Mr. Grens is currently overseeing the construction related remedial oversight activities at the Flushing Industrial Park site and will continue through 2008/2009.

Queens West Development Project, Long Island City, NY

For over 20 years, AKRF has played a key role in advancing the Queens West development, which promises to transform an underused industrial waterfront property into one of largest and most vibrant mixed-use communities just across the East River from the United Nations. AKRF has prepared an EIS that examines issues pertaining to air quality, land use and community character, economic impacts, historic and archaeological resources, and infrastructure. As part of the project, AKRF also undertook the largest remediation venture completed to date under the Brownfields Cleanup Program (BCP). Mr. Grens performed environmental oversight including the implantation of the site specific health and safety plan (HASP) during excavation activities at the site. The environmental clean-up activities were done in accordance with the U.S. Environmental Protection Agency (EPA) and the New York State Department of Environmental Conservation (NYSDEC) under the Brownfields Clean-Up Program.

Sutphin Boulevard Underpass, Jamaica, Queens

Mr. Grens performed the Phase I Environmental Site Assessment, Phase II Subsurface Investigation and asbestos and lead-based paint surveys at the LIRR-owned Sutphin Boulevard site. Portions of the Phase I report were used in the Hazardous Materials Chapter of the Environmental Impact Statement. Mr. Grens reviewed previous environmental reports, performed oversight for the installation of soil gas points and soil borings, and performed the asbestos and lead paint surveys. The proposed redevelopment of the property included retail and commercial spaces.

Parkway Road Site, Bronxville, NY

Mr. Grens supervised and documented the removal of USTs, two hydraulic lifts, dry wells, and petroleum contaminated soil from a parcel that was formerly utilized as a gasoline service station. This site would eventually be redeveloped into multi-unit residential apartments.

Hanover Hall, Stamford, CT

Mr. Grens performed a remote camera observation of the sanitary sewer line to determine the presence of cracks associated with the contamination of surrounding soil. This procedure was implemented as a cost effective means to determine the precise location of possible soil and/or groundwater contamination.

East 135th Street Site, Bronx, NY

Mr. Grens supervised and documented the removal of approximately 8,000 tons of urban fill and metalcontaminated soil for the construction of a storage facility on the Harlem River. He was responsible for the delineation of contaminated areas, and subsequent confirmation soil sampling. Soil was delineated to the extent feasible in order to make way for the storage facility.

Montagano Oil Blending Facility, Pleasantville, NY



Environmental Scientist p. 3

Mr. Grens supervised and documented the removal of numerous aboveground storage tanks (ASTs) and oil mixing kettles. Approximately ten 550-gallon aboveground fuel oil storage tanks were rendered free of their contents, cleaned, cut, and removed off-site for disposal. All removal activities were performed in accordance with applicable state and federal regulations. Additional on-site activities included the removal of a 1,000-gallon underground gasoline storage tank, and the installation of site-wide groundwater monitoring wells.

Bridgeport Municipal Stadium (Former Jenkins Valve Property), Bridgeport, CT

As part of the City of Bridgeport's revitalization program for the construction of a minor league baseball facility, Mr. Grens supervised and documented the removal of approximately 14,000 tons of solvent, petroleum, and metal-contaminated soil. He was responsible for the delineation of contaminated areas as well as subsequent confirmation soil sampling for the local sponsoring municipality. Additional on-site activities included the installation of groundwater monitoring wells, removal of underground storage tanks, and management of the current groundwater monitoring program.

Catskill/Delaware Water Treatment Facility, Mount Pleasant and Greenburgh, NY

Mr. Grens was responsible for the contaminated materials analysis as part of the Environmental Impact Statement (EIS) for the New York City Department of Environmental Protection (DEP). The analysis included the Phase I site assessment, a description of the chemicals to be used in the direct filtration process, and their alternatives. Mr. Grens also worked on the Electromagnetic Fields (EMF) analysis for this EIS. It included the interpretation of electromagnetic data from existing on-site sources, including transformers, high-voltage lines, and electrical panels.

Former Sterns Department Store, Queens, NY

Mr. Grens conducted asbestos air monitoring and sampling at the former Sterns department store during asbestos abatement procedures conducted as part of demolition operations in preparation for a multiplex cinema and outlet store.

Former Jay Street Welfare Building and Adams Street Family Courthouse Building, Brooklyn, NY

Mr. Grens acted as the on-site asbestos project manager during asbestos abatement activities required prior to interior renovations. Tasks included project management and collecting asbestos air samples during abatement activities in accordance with applicable New York City and State regulations.

East 75th/76th Street Development Site, New York, NY

As the designated health and safety officer (HSO), Mr. Grens' responsibilities included the personal well-being of all on-site personnel during Phase II activities. He managed and supervised the excavation, removal, and off-site disposal of numerous hazardous materials and petroleum-containing underground storage tanks, associated hazardous and contaminated soil, and stained bedrock. This site was formerly utilized as a dry-cleaning facility, parking garage, and automobile repair facility. It was classified as a hazardous waste site because of leaking underground storage tanks. Additional tasks at this site included the continuous monitoring of work-zone and community air and dust particulate levels, implementing the health and safety plan (HASP), and collecting soil and tank product samples in accordance with applicable New York State regulations. Remedial activities at the site began in December 2000 (prior to the demolition of the on-site buildings) and were successfully completed in May 2001. The construction of a new school is anticipated on the site in the near future.

Memorial Sloan Kettering Cancer Center, New York, NY

Mr. Grens has performed numerous noise impact studies on the east side of midtown Manhattan to assist in the determination of the various project scenarios within each site's respective EIS. Noise produced by mobile sources (automobiles, trucks, and trains), stationary sources (machinery, ventilation systems, and manufacturing operations), and construction activities can cause stress-related illness, disrupt sleep, and break concentration. The



ENVIRONMENTAL SCIENTIST p. 4

noise impact study for the Memorial Sloan Kettering Cancer Center was conducted to determine real time noise levels prior to renovations and construction activities. This provided a background level reference point for when construction activities started. Mr. Grens' tasks included collecting relevant noise data at numerous locations during morning, afternoon, and evening rush hours to determine real time noise levels utilizing a Larsen Davis decibel level indicator.

Con Edison East Side Development Sites, New York, NY

Mr. Grens has performed numerous noise impact studies on the east side of midtown Manhattan to assist in the determination of the various project scenarios within each site's respective EIS. Mr. Grens' tasks included collecting relevant noise data at numerous locations during morning, afternoon, and evening rush hours to determine real time noise levels utilizing a Larsen Davis decibel level indicator.

Supermarket Redevelopment, New Fairfield, CT

AKRF provided consulting services to the developer and owner of a 9-acre site included conducting a remedial investigation and remediation of a site contaminated from former dry cleaning operations and off-site gasoline spills. The investigation included the installation of monitoring wells in three distinct aquifers, geophysical logging, pump tests, and associated data analysis. Mr. Grens performed remediation oversight, including the excavation of solvent-contaminated soil and health and safety air monitoring for volatile organic compounds (VOCs). Additionally, Mr Grens performed weekly inspections of the groundwater treatment system, including the collection of groundwater samples as art of the operation and maintenance of the system.

Columbia University Manhattanville Academic Mixed-Use Development, New York, NY

Mr. Grens performed numerous Phase I Environmental Site Assessments for the Columbia Manhattanville rezoning project. He also performed Phase II subsurface activities recommended in AKRF's Phase I reports. Phase II activities included the installation of soil borings and groundwater monitoring wells and the collection of soil and groundwater samples.

St. Agnes Hospital Redevelopment, White Plains, NY

AKRF is currently working for North Street Community, LLC on the former St. Agnes Hospital campus in White Plains, New York. The project involves redeveloping the property into an assisted living and nursing home facility. Some of the existing buildings and uses will remain and several new buildings will be built for the new facility. AKRF's assignment includes preparing the site plan package to accompany the Draft Environmental Impact Statement (DEIS) for the project. Mr. Grens performed a Phase I Environmental Site Assessments of the numerous structures located on the property.

Roosevelt Union Free School District, Roosevelt, NY

Mr Grens performed numerous inspections for asbestos-containing materials (ACM) in the site buildings. Asbestos samples were collected as part of the ACM survey. Remediation activities include removal/closure of contaminated dry wells and underground petroleum storage tanks, and excavation and off-site disposal of petroleum- and pesticide-contaminated soil.

Flushing Waterfront Development, Queens, NY

The Muss Development Company's 14-acre waterfront site in Downtown Flushing was previously a Consolidated Edison facility, and included transformer storage and repair and multiple fueling facilities. Other former site uses included a foundry, a paint house, and an incinerator. The site contained extensive PCB contamination including non-aqueous phase liquid (NAPL). The project required extensive investigation to design a remediation plan under the State's BCP program. Remediation, including removal of more than 100,000 tons of contaminated soil has been completed and foundation work is underway. By 2009, the site will be redeveloped with a 3 million square



ENVIRONMENTAL SCIENTIST p. 5

foot retail and residential complex. The project will transform a neighborhood blight into a spectacular mixed-use development that will help revitalize the Flushing economy.



APPENDIX B Health and Safety Plan

2477 Third Avenue Site

BRONX, NEW YORK

Health and Safety Plan

BCP Site No. C203047

AKRF Project Number: 11160

Prepared for:

Jiten, LLC 30 Byrd Avenue Carle Place, NY 11514

Prepared by:



AKRF, Inc. 440 Park Avenue South, 7th Floor New York, New York 10016 212-696-0670

FEBRUARY 2010

TABLE OF CONTENTS

1.0 I	NTRODUCTION	1
2.0 H	HEALTH AND SAFETY GUIDELINES AND PROCEDURES	2
2.1	Hazard Evaluation	2
2.1.	1 Hazards of Concern	2
2.1.	2 Physical Characteristics	2
2.1.	3 Hazardous Materials	2
2.1.	4 Chemicals of Concern	3
2.2	Designated Personnel	3
2.3	Training	3
2.4	Medical Surveillance Program	
2.5	Site Work Zones	4
2.6	Air Monitoring	4
2.6.	1 Work Zone Air Monitoring	4
2.6.	2 Community Air Monitoring Plan	5
2.6.	3 Personal Protection Equipment	7
2.7	General Work Practices	8
3.0 E	EMERGENCY PROCEDURES AND EMERGENCY RESPONSE PLAN	
3.1	Hospital Directions	
3.2	Emergency Contacts	9
4.0 A	APPROVAL & ACKNOWLEDGMENTS OF HASP 1	

FIGURE

Figure HASP-1 – Hospital Location Map

APPENDICES

ATTACHMENT A – Potential Health Effects from On-site Contaminants

ATTACHMENT B – West Nile Virus/St. Louis Encephalitis Prevention

ATTACHMENT C – Report Forms

ATTACHMENT D – Emergency Hand Signals

1.0 INTRODUCTION

The 2477 Third Avenue site (the site) is identified legally as Tax Block 2320, Lot 11 in the Bronx, New York. Previous investigations of the site include: a Baseline Acquisition Assessment Report (Delta Environmental Consultants, Inc., October 2002); two Phase I Environmental Site Assessments (AKRF, Inc., October 2007 and January 2009); two soil and groundwater investigations (Advanced Site Restoration, LLC, Inc., December 2007 and September 2008); and a Limited Subsurface (Phase II) Investigation (AKRF, Inc., February 2009). These investigations were designed to identify potential onsite and off-site sources of contamination and delineate soil and groundwater contamination associated at the site.

The field observations and analytical data from the previous investigations indicated that hydrocarbon contamination exists in soil and groundwater at the site. Measurable free product was reported in several on-site monitoring wells between 1984 and 1986. The field observations and analytical data of subsequent investigations indicated that widespread hydrocarbon contamination exists throughout the site. Volatile organic compounds (VOCs), semi-volatile organic compounds (SVOCs) and metals were detected in soil and groundwater samples at concentrations that exceed the applicable New York State Department of Environmental Conservation (NYSDEC) Recommended Soil Cleanup Objectives (RSCOs). Gasoline-related hydrocarbons (including benzene, toluene, ethylbenzene and xylene and the gasoline additive MTBE) were detected in soil and groundwater. A plume consisting of gasoline-related hydrocarbons was identified migrating southeast from the former gasoline station. Regulatory records identified three 4,000-gallon gasoline underground storage tanks, one 4,000-gallon diesel underground storage tanks (USTs) at the site. These tanks were registered as closed and removed; however, current field observations indicate that these tanks remain in place. An active gasoline spill (NYSDEC Spill #02-30034) exists for site.

The Remedial Investigation Work Plan (RIWP) developed for the site describes procedures to continue remedial investigation activities as a part of the Brownfield Cleanup Program (BCP). The objective of the RIWP is to collect additional soil and groundwater quality data. The data compiled during the RIWP will be used to complete a Remedial Work Plan (RWP), which would be submitted to meet the requirements of the BCP. This Heath and Safety Plan (HASP) has been designed to provide workplace safety while completing the field requirements of the RIWP.

2.0 HEALTH AND SAFETY GUIDELINES AND PROCEDURES

2.1 Hazard Evaluation

2.1.1 Hazards of Concern

Check all that apply					
(X) Organic Chemicals	(X) Inorganic Chemicals	() Radiological			
() Biological	(X) Explosive/Flammable	() Oxygen Deficient Atm.			
(X) Heat Stress (X) Cold Stress () Carbon Monoxide					
Comments:					
No personnel are permitted to enter permit confined spaces.					

2.1.2 Physical Characteristics

Check all that apply				
(X) Liquid	(X) Solid	() Sludge		
(X) Vapors	() Unknown	() Other		
Comments:				

2.1.3 Hazardous Materials

Check all that apply						
Chemicals	Solids	Sludges	Solvents	Oils	Other	
() Acids	(X) Ash	() Paints	() Halogens	() Transformer	() Lab	
() Caustics	() Asbestos	() Metals	(X) Petroleum	() Other DF	() Pharm	
(X) Pesticides	() Tailings	() POTW	() Other	(X) Motor or Hydraulic Oil	() Hospital	
(X)Petroleum	(X) Other	() Other	Organic Solvents	(X) Gasoline	() Rad	
() Inks	Fill material		Solvents	(X) Fuel Oil	() MGP	
() PCBs					() Mold	
(X) Metals					() Cyanide	
(X)Other: SVOCs						

Chemicals	REL/PEL/STEL (ppm)	Health Hazards
Benzene	REL = 0.1 ppm PEL = 1 ppm STEL = 5 ppm	Irritation eyes, skin, nose, respiratory system; dizziness; headache, nausea, staggered gait; anorexia, lassitude, dermatitis; bone marrow depression, potential occupational carcinogen.
Toluene	REL = 100 ppm PEL = 200 ppm STEL = 300 ppm	Irritation eyes, nose; lassitude, confusion, euphoria, dizziness, headache; dilated pupils, lacrimation (discharge of tears); anxiety, muscle fatigue, insomnia; paresthesia; dermatitis; liver, kidney damage.
Ethylbenzene	REL = 100 ppm PEL = 100 ppm	Irritation eyes, skin, mucous membrane; headache; dermatitis; narcosis, coma.
Xylenes	REL = 100 ppm PEL = 100 ppm	Irritation eyes, skin, nose, throat; dizziness, excitement, drowsiness, poor coordination, staggering gait; corneal vacuolization; anorexia, nausea, vomiting, abdominal pain; dermatitis.
Methyl Tert Butyl Ether (MTBE)	REL = 40 ppm	Headaches, nausea, dizziness, mental confusion, gastrointestinal irritation, liver and kidney damage, and nervous system effects.
Polyaromatic Hydrocarbons (PAHs)	$\begin{array}{c} \text{REL= } 0.1 \text{ mg/m}^3 \\ \text{PEL= 5 mg/m}^3 \end{array}$	Harmful effects on the skin, body fluids, and ability to fight disease after both short and long term exposure, birth defects, and potential occupational carcinogen.
Barium	$\begin{array}{l} PEL = 0.5 \ mg/m^3 \\ REL = 0.5 \ mg/m^3 \end{array}$	Vomiting, abdominal cramps, diarrhea, difficulties in breathing, increased or decreased blood pressure, numbness around the face, and muscle weakness, changes in heart rhythm or paralysis and death.
Comments: REL = NIOSH Recommended Expose	are Limit	

2.1.4 **Chemicals of Concern**

PEL = OSHA Permissible Exposure Limit

STEL = OSHA Short Term Exposure Limit

2.2 **Designated Personnel**

AKRF will appoint one of its on-site personnel as the Site Safety Officer (SSO). This individual will be responsible for the implementation of the HASP. The SSO will have a 4-year college degree in occupational safety or a related science/engineering field, and experience in implementation of air monitoring and hazardous materials sampling programs. Health and safety training required for the SSO and all field personnel is outlined in Section 2.3 of this HASP.

2.3 Training

All personnel who enter the work area while intrusive activities are being performed will have completed a 40-hour training course that meets OSHA requirements of 29 CFR Part 1910, Occupational Safety and Health Standards. In addition, all personnel will have up-to-date 8-hour refresher training. The training will allow personnel to recognize and understand the potential hazards to health and safety. All field personnel must attend a training program, whose purpose is to:

Make them aware of the potential hazards they may encounter; •

- Provide the knowledge and skills necessary for them to perform the work with minimal risk to health and safety; make them aware of the purpose and limitations of safety equipment; and
- Ensure that they can safely avoid or escape from emergencies.

Each member of the field crew will be instructed in these objectives before he/she goes onto the site. A site safety meeting will be conducted at the start of the project. Additional meetings shall be conducted, as necessary, for new personnel working at the site.

2.4 Medical Surveillance Program

All AKRF and subcontractor personnel performing field work involving subsurface disturbance at the site are required to have passed a complete medical surveillance examination in accordance with 29 CFR 1910.120 (f). A physician's medical release for work will be confirmed by the SSO before an employee can begin site activities. The medical release shall consider the type of work to be performed and the required PPE. The medical examination will, at a minimum, be provided annually and upon termination of hazardous waste site work.

2.5 Site Work Zones

During any activities involving subsurface disturbance, the work area must be divided into various zones to prevent the spread of contamination, ensure that proper protective equipment is donned, and provide an area for decontamination.

The Exclusion Zone is defined as the area where exposure to impacted media could be encountered. The Contamination Reduction Zone (CRZ) is the area where decontamination procedures take place and is located next to the Exclusion Zone. The Support Zone is the area where support facilities such as vehicles, fire extinguisher, and first aid supplies are located. The emergency staging area (part of the Support Zone) is the area where all workers on-site would assemble in the event of an emergency. A summary of these areas is provided below. These zones may changed by SSO, depending on that day's activities. All field personnel will be informed of the location of these zones before work begins.

Site Work Zones				
Task	Exclusion Zone	CRZ	Support Zone	
Soil Borings	10 ft from Drill Rig	15 ft from Drill Rig	As Needed	
Well Installation	10 ft from Drill Rig	15 ft from Drill Rig	As Needed	

2.6 Air Monitoring

The purpose of the air monitoring program is to identify any exposure of the field personnel to potential environmental hazards in the soil and groundwater. Results of the air monitoring will be used to determine the appropriate response action, if needed.

2.6.1 Work Zone Air Monitoring

Real time air monitoring will be performed with a photoionization detector (PID). Measurements will be taken prior to commencement of work and continuously during the work, as outlined in the following table. Measurements will be made as close to the workers as practicable and at the breathing height of the workers. The SSO shall set up

the equipment and confirm that it is working properly. The PID will be calibrated with 100 parts per million (ppm) isobutylene standard in accordance with the manufacturer's instructions at the start of each work day. His/her designee may oversee the air measurements during the day. The initial measurement for the day will be performed before the start of work and will establish the background level for that day. The final measurement for the day will be performed after the end of work. The action levels and required responses are listed in the following table.

Work Zone Air Monitoring Action Levels				
Instrument	Action Level	Response Action		
	Less than 10 ppm in breathing zone	Level D or D-Modified		
PID	Between 10 ppm and 500 ppm	Level C		
	More than 500 ppm	Stop work. Resume work when readings are less then 500 ppm.		

2.6.2 Community Air Monitoring Plan

Community air monitoring will be conducted during all intrusive site activities in compliance with the New York State Department of Health (NYSDOH) Generic Community Air Monitoring Plan (CAMP). Real-time air monitoring for volatile compounds at the perimeter of the exclusion zone will be performed as described below.

VOC Monitoring

Periodic monitoring for VOCs will be conducted during non-intrusive activities such as the collection of groundwater samples. Periodic monitoring may include obtaining measurements upon arrival at a location, while opening a monitoring well cap, when bailing/purging a well, and upon leaving the location. In some instances, depending on the proximity of exposed individuals, continuous monitoring may be conducted during these activities.

Continuous monitoring for VOCs will be conducted during all ground intrusive activities (i.e., soil boring installation, and monitoring well installation). Upwind concentrations will be measured at the start of each workday and periodically thereafter to establish background concentrations. VOCs will be monitored continuously at the downwind perimeter of the exclusion zone. Monitoring will be conducted with a photoionization detector (PID) equipped with a 10.6 eV lamp capable of calculating 15-minute running average concentrations. The following actions will be taken based on organic vapor levels measured:

- If total organic vapor levels exceed 5 ppm above background for the 15-minute average at the exclusion zone perimeter, work activities will be temporarily halted and monitoring continued. If levels readily decrease (per instantaneous readings) below 5 ppm above background, work activities will resume with continued monitoring.
- If total organic vapor levels at the downwind perimeter of the exclusion zone persist at levels in excess of 5 ppm above background but less than 25 ppm, work activities will be halted, the source of vapors identified, corrective actions taken to abate emissions, and monitoring continued. After these steps, work activities will resume

provided that the total organic vapor level 200 feet downwind of the hot zone or half the distance to the nearest potential receptor or residential/commercial structure, whichever is less – but in no case less than 20 feet – is below 5 ppm above background for the 15-minute average.

• If the total organic vapor level is above 25 ppm at the perimeter of the exclusion zone, activities will be shut down.

More frequent intervals of monitoring will be conducted if required as determined by the SSO. All 15-minute readings will be recorded and available for NYSDEC and NYSDOH personnel to review. Instantaneous readings, if any, will also be recorded.

Dust/Particulate Monitoring

A Dust Trak® dust monitor or equivalent will be used to measure concentration of total particulate matter during field activities. Continuous monitoring will be conducted during all ground intrusive activities (i.e., soil boring installation, and monitoring well installation). Upwind concentrations will be measured at the start of each workday and periodically thereafter to establish background concentrations. VOCs will be monitored continuously at the downwind perimeter of the exclusion zone.

The action levels developed for the site are based upon 15-minute averages of the monitoring data. The measurements will be made as close to the workers as practicable and at the breathing height of the workers. The initial measurement for the day will be performed before the start of work and will establish the background level for that day. The final measurement for the day will be performed after the end of work. The action levels and required responses are listed in the following table:

Action Level	Response Action
Less than 5 mg/m^3	Level D
Between 5 mg/m ³ and 125 mg/m ³	Level C. Apply dust suppression measures. If less than 2.5 mg/m ³ , resume work using Level D. Otherwise, upgrade Level C.
Above 125 mg/m ³	Stop work. Apply additional dust suppression measures. Resume work when less than 125 mg/m ³ and maintain Level C.

Action Levels and Required Responses

If, after implementation of dust suppression techniques, downwind particulate levels are greater than 125 mg/m³ above the upwind level, work shall be reevaluated and changes initiated to reduce particulate levels and to prevent visible dust migration, including work stoppage if necessary.

Major Vapor Emission Response Plan

If any organic levels greater than 5 ppm over background are identified 200 feet downwind from the work site, or half the distance to the nearest residential or commercial property, whichever is less, all work activities must be halted or vapor controls must be implemented.

If, following the cessation of the work activities, or as the result of an emergency, organic levels persist above 5 ppm above background 200 feet downwind or half the distance to the nearest residential or commercial property from the exclusion zone, then the air quality must be monitored within 20 feet of the perimeter of the nearest residential or commercial structure (20 Foot Zone).

If either of the following criteria is exceeded in the 20-Foot Zone, then the Major Vapor Emission Response Plan shall automatically be implemented.

- Sustained organic vapor levels approaching 1 ppm above background for a period of more than 30 minutes, or
- Organic vapor levels greater than 5 ppm above background for any time period.

Upon activation, the following activities shall be undertaken as part of the Major Vapor Emission Response Plan:

- The NYSDEC, NYSDOH, and local police authorities will be immediately contacted by the SSO and advised of the situation;
- Frequent air monitoring will be conducted at 30-minute intervals within the 20-Foot Zone. If two successive readings below action levels are measured, air monitoring may be halted or modified by the Site Health and Safety Officer; and
- All Emergency contacts will go into effect as appropriate.

All readings will be recorded and be available for NYSDEC and NYSDOH personnel to review.

2.6.3 Personal Protection Equipment

The personal protection equipment required for various kinds of site investigation tasks are based on 29 CFR 1910.120, Hazardous Waste Operations and Emergency Response, Appendix B, "General Description and Discussion of the Levels of Protection and Protective Gear."

AKRF field personnel and other site personnel shall wear, at a minimum, Level D personal protective equipment. The protection will be based on the air monitoring described in this section.

Personal Protection Equipment Requirements				
Level of Protection and PPE All Tasks				
Level D (X) Steel Toe Shoes (X) Hard Hat (within 25 ft of drill rig/excavator) (X) Work Gloves	 (X) Safety Glasses () Face Shield (X) Ear Plugs (within 25 ft of drill rig/excavator) (X) Nitrile Gloves (X) Tyvek for drill operator if NAPL present 	Yes		
Level C (<i>in addition to Level D</i>) (X) Half-Face	() Particulate Cartridge	If PID > 10 ppm (breathing zone)		
Respirator OR	() Organic			

Level of	Protection and PPE	All Tasks
(X) Full Face	Cartridge	
Respirator	(X) Dual Organic/	
() Full-Face PAPR	Particulate	
	Cartridge	

2.7 General Work Practices

breath or any odors detected).

To protect the health and safety of the field personnel, field personnel will adhere to the guidelines listed below during activities involving subsurface disturbance:

- Eating, drinking, chewing gum or tobacco, and smoking are prohibited, except in designated areas on the site. These areas will be designated by the SSO.
- Workers must wash their hands thoroughly on leaving the work area and before eating, drinking, or any other such activity.
- The workers should shower as soon as possible after leaving the site. Contact with contaminated or suspected surfaces should be avoided.
- The buddy system should always be used; each buddy should watch for signs of fatigue, exposure, and heat/cold stress.

3.0 EMERGENCY PROCEDURES AND EMERGENCY RESPONSE PLAN

The field crew will be equipped with emergency equipment, such as a first aid kit and disposable eye washes. In the case of a medical emergency, the SSO will determine the nature of the emergency and he/she will have someone call for an ambulance, if needed. If the nature of the injury is not serious, i.e., the person can be moved without expert emergency medical personnel, he/she should be driven to the Lincoln Medical and Mental Health Center by on-site personnel. Directions to the hospital are provided below, and a hospital route map is attached.

Hospital Name	Lincoln Medical and Mental Health Center
Phone Number 718-579-5000	
Address/Location	234 East 149 th Street – Bronx, New York (East 149 th Street between Morris Avenue and Park Avenue)
Directions	Go EAST (RIGHT) on East 136 th Street LEFT onto Lincoln Avenue
	Lincoln Avenue merges with Morris Avenue LEFT onto East 149 th Street
The hospital will be on the left	

3.1 Hospital Directions

3.2 Emergency Contacts

Company	Individual Name	Title	Contact Number
	Michelle Lapin	Project Director	646-388-9520 (office)
AKRF	Axel Schwendt	Project Manager	646-388-9529 (office) 917-596-8992 (cell)
	Steve Grens	SSO	914-922-2371 (office) 917-613-6022 (cell)
Jiten LLC	Daniele Cervino	Client Project Manager	973-703-6578 (cell)
New York State Department of Environmental Conservation	Ralph Keating	BCP Project Manager	518-402-9774 (office)
Ambulance, Fire Department & Police Department	-	-	911
NYSDEC Spill Hotline	-	-	800-457-7362

4.0 APPROVAL & ACKNOWLEDGMENTS OF HASP

APPROVAL

Signed:		Date:	
	AKRF Project Manager		
Signed:		Date:	

AKRF Health and Safety Officer

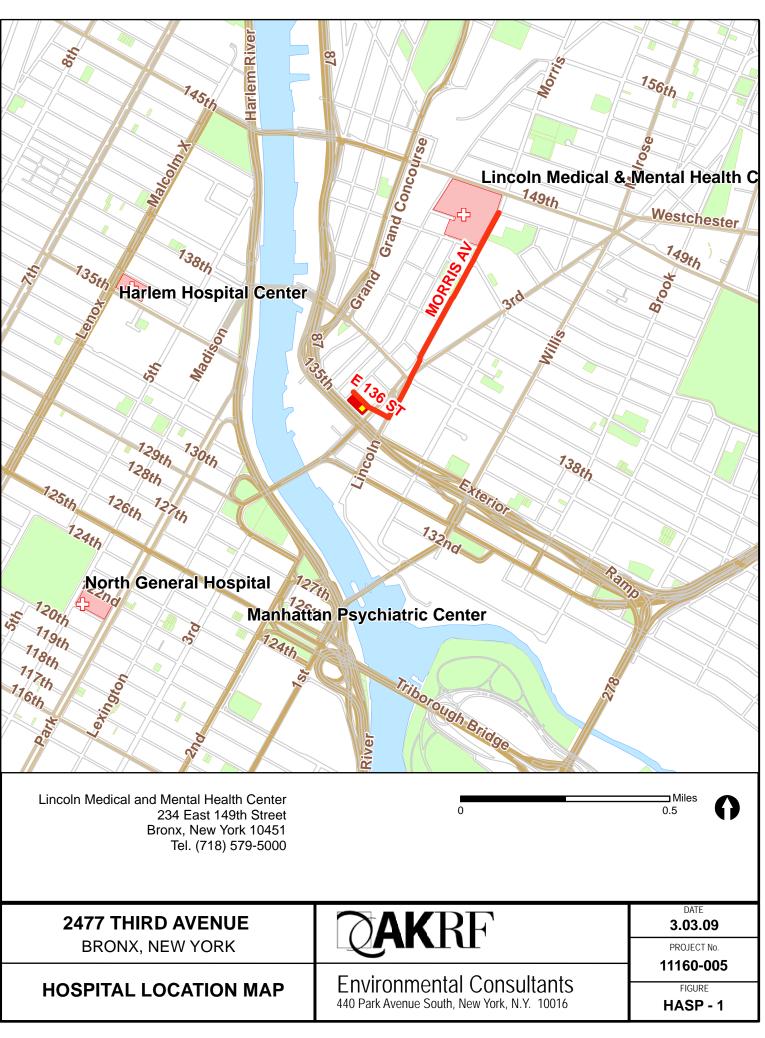
Below is an affidavit that must be signed by all workers who enter the site. A copy of the HASP must be on-site at all times and will be kept by the SSO.

AFFIDAVIT

I, _____(name), of _____(company name), have read the Health and Safety Plan (HASP) for the 2477 Third Avenue site in the Bronx, New York. I agree to conduct all on-site work in accordance with the requirements set forth in this HASP and understand that failure to comply with this HASP could lead to my removal from the site.

Signed:	Company:	Date:
Signed:	Company:	Date:

FIGURES



ATTACHMENT A

POTENTIAL HEALTH EFFECTS FROM ON-SITE CONTAMINANTS

Agency for Toxic Substances and Disease Registry ToxFAQs

This fact sheet answers the most frequently asked health questions (FAQs) about antimony. For more information, call the ATSDR Information Center at 1-888-422-8737. This fact sheet is one in a series of summaries about hazardous substances and their health effects. This information is important because this substance may harm you. The effects of exposure to any hazardous substance depend on the dose, the duration, how you are exposed, personal traits and habits, and whether other chemicals are present.

SUMMARY: Exposure to antimony occurs in the workplace or from skin contact with soil at hazardous waste sites. Breathing high levels of antimony for a long time can irritate the eyes and lungs, and can cause problems with the lungs, heart, and stomach. This chemical has been found in at least 403 of 1,416 National Priorities List sites identified by the Environmental Protection Agency.

What is antimony?

(Pronounced ăn/tə-mō'nē)

Antimony is a silvery-white metal that is found in the earth's crust. Antimony ores are mined and then mixed with other metals to form antimony alloys or combined with oxygen to form antimony oxide.

Little antimony is currently mined in the United States. It is brought into this country from other countries for processing. However, there are companies in the United States that produce antimony as a by-product of smelting lead and other metals.

Antimony isn't used alone because it breaks easily, but when mixed into alloys, it is used in lead storage batteries, solder, sheet and pipe metal, bearings, castings, and pewter. Antimony oxide is added to textiles and plastics to prevent them from catching fire. It is also used in paints, ceramics, and fireworks, and as enamels for plastics, metal, and glass.

What happens to antimony when it enters the environment?

- Antimony is released to the environment from natural sources and from industry.
- In the air, antimony is attached to very small particles that may stay in the air for many days.

- Most antimony ends up in soil, where it attaches strongly to particles that contain iron, manganese, or aluminum.
- Antimony is found at low levels in some rivers, lakes, and streams.

How might I be exposed to antimony?

- Because antimony is found naturally in the environment, the general population is exposed to low levels of it every day, primarily in food, drinking water, and air.
- It may be found in air near industries that process or release it, such as smelters, coal-fired plants, and refuse incinerators.
- In polluted areas containing high levels of antimony, it may be found in the air, water, and soil.
- Workers in industries that process it or use antimony ore may be exposed to higher levels.

How can antimony affect my health?

Exposure to antimony at high levels can result in a variety of adverse health effects.

Breathing high levels for a long time can irritate your eyes and lungs and can cause heart and lung problems, stomach pain, diarrhea, vomiting, and stomach ulcers.

In short-term studies, animals that breathed very high levels of antimony died. Animals that breathed high levels

ANTIMONY

CAS # 7440-36-0



September 1995

ANTIMONY CAS # 7440-36-0

ToxFAQs Internet address via WWW is http://www.atsdr.cdc.gov/toxfaq.html

had lung, heart, liver, and kidney damage. In long-term studies, animals that breathed very low levels of antimony had eye irritation, hair loss, lung damage, and heart problems. Problems with fertility were also noted. In animal studies, problems with fertility have been seen when rats breathed very high levels of antimony for a few months.

Ingesting large doses of antimony can cause vomiting. We don't know what other effects may be caused by ingesting it. Long-term animal studies have reported liver damage and blood changes when animals ingested antimony. Antimony can irritate the skin if it is left on it.

Antimony can have beneficial effects when used for medical reasons. It has been used as a medicine to treat people infected with parasites.

How likely is antimony to cause cancer?

The Department of Health and Human Services, the International Agency for Research on Cancer, and the Environmental Protection Agency (EPA) have not classified antimony as to its human carcinogenicity.

Lung cancer has been observed in some studies of rats that breathed high levels of antimony. No human studies are available. We don't know whether antimony will cause cancer in people.

Is there a medical test to show whether I've been exposed to antimony?

Tests are available to measure antimony levels in the body. Antimony can be measured in the urine, feces, and blood for several days after exposure. However, these tests cannot tell you how much antimony you have been exposed to or whether you will experience any health effects. Some tests are not usually performed in most doctors' offices and may require special equipment to conduct them.

Has the federal government made recommendations to protect human health?

The EPA allows 0.006 parts of antimony per million parts of drinking water (0.006 ppm). The EPA requires that discharges or spills into the environment of 5,000 pounds or more of antimony be reported.

The Occupational Safety and Health Administration (OSHA) has set an occupational exposure limit of 0.5 milligrams of antimony per cubic meter of air (0.5 mg/m^3) for an 8-hour workday, 40-hour workweek.

The American Conference of Governmental Industrial Hygienists (ACGIH) and the National Institute for Occupational Safety and Health (NIOSH) currently recommend the same guidelines for the workplace as OSHA.

Glossary

Carcinogenicity: Ability to cause cancer. CAS: Chemical Abstracts Service. Ingestion: Taking food or drink into your body. Long-term: Lasting one year or more. Milligram (mg): One thousandth of a gram. Parasite: An organism living in or on another organism. ppm: Parts per million. Short-term: Lasting 14 days or less.

References

Agency for Toxic Substances and Disease Registry (ATSDR). 1992. Toxicological profile for antimony. Atlanta, GA: U.S. Department of Health and Human Services, Public Health Service.

Where can I get more information? For more information, contact the Agency for Toxic Substances and Disease Registry, Division of Toxicology, 1600 Clifton Road NE, Mailstop F-32, Atlanta, GA 30333. Phone: 1-888-422-8737, FAX: 770-488-4178. ToxFAQs Internet address via WWW is http://www.atsdr.cdc.gov/toxfaq.html ATSDR can tell you where to find occupational and environmental health clinics. Their specialists can recognize, evaluate, and treat illnesses resulting from exposure to hazardous substances. You can also contact your community or state health or environmental quality department if you have any more questions or concerns.

Federal Recycling Program



ARSENIC CAS # 7440-38-2

Division of Toxicology ToxFAQsTM

This fact sheet answers the most frequently asked health questions (FAQs) about arsenic. For more information, call the ATSDR Information Center at 1-888-422-8737. This fact sheet is one in a series of summaries about hazardous substances and their health effects. It's important you understand this information because this substance may harm you. The effects of exposure to any hazardous substance depend on the dose, the duration, how you are exposed, personal traits and habits, and whether other chemicals are present.

HIGHLIGHTS: Exposure to higher than average levels of arsenic occurs mostly in the workplace, near hazardous waste sites, or in areas with high natural levels. At high levels, inorganic arsenic can cause death. Exposure to lower levels for a long time can cause a discoloration of the skin and the appearance of small corns or warts. Arsenic has been found at 1,014 of the 1,598 National Priority List sites identified by the Environmental Protection Agency (EPA).

What is arsenic?

Arsenic is a naturally occurring element widely distributed in the earth's crust. In the environment, arsenic is combined with oxygen, chlorine, and sulfur to form inorganic arsenic compounds. Arsenic in animals and plants combines with carbon and hydrogen to form organic arsenic compounds.

Inorganic arsenic compounds are mainly used to preserve wood. Organic arsenic compounds are used as pesticides, primarily on cotton plants.

What happens to arsenic when it enters the environment?

 \Box Arsenic cannot be destroyed in the environment. It can only change its form.

 \Box Arsenic in air will settle to the ground or is washed out of the air by rain.

□ Many arsenic compounds can dissolve in water.

 \Box Fish and shellfish can accumulate arsenic, but the arsenic in fish is mostly in a form that is not harmful.

How might I be exposed to arsenic?

□ Eating food, drinking water, or breathing air containing arsenic.

Breathing contaminated workplace air.

□ Breathing sawdust or burning smoke from wood treated with arsenic.

Living near uncontrolled hazardous waste sites containing arsenic.

Living in areas with unusually high natural levels of arsenic in rock.

How can arsenic affect my health?

Breathing high levels of inorganic arsenic can give you a sore throat or irritated lungs. Ingesting high levels of inorganic arsenic can result in death. Lower levels of arsenic can cause nausea and vomiting, decreased production of red and white blood cells, abnormal heart rhythm, damage to blood vessels, and a sensation of "pins and needles" in hands and feet.

Ingesting or breathing low levels of inorganic arsenic for a long time can cause a darkening of the skin and the

U.S. DEPARTMENT OF HEALTH AND HUMAN SERVICES, Public Health Service Agency for Toxic Substances and Disease Registry



December 2003

ToxFAQsTM Internet address is http://www.atsdr.cdc.gov/toxfaq.html

appearance of small "corns" or "warts" on the palms, soles, and torso.

Skin contact with inorganic arsenic may cause redness and swelling.

Organic arsenic compounds are less toxic than inorganic arsenic compounds. Exposure to high levels of some organic arsenic compounds may cause similar effects as inorganic arsenic.

How likely is arsenic to cause cancer?

Several studies have shown that inorganic arsenic can increase the risk of lung cancer, skin cancer, bladder cancer, liver cancer, kidney cancer, and prostate cancer. The World Health Organization (WHO), the Department of Health and Human Services (DHHS), and the EPA have determined that inorganic arsenic is a human carcinogen.

How can arsenic affect children?

We do not know if exposure to arsenic will result in birth defects or other developmental effects in people. Birth defects have been observed in animals exposed to inorganic arsenic.

It is likely that health effects seen in children exposed to high amounts of arsenic will be similar to the effects seen in adults.

How can families reduce the risk of exposure to arsenic?

□ If you use arsenic-treated wood in home projects, you should wear dust masks, gloves, and protective clothing to decrease exposure to sawdust.

□ If you live in an area with high levels of arsenic in water or soil, you should use cleaner sources of water and limit contact with soil.

Is there a medical test to show whether I've been exposed to arsenic?

There are tests to measure the level of arsenic in blood, urine, hair, or fingernails. The urine test is the most reliable test for arsenic exposure within the last few days. Tests on hair and fingernails can measure exposure to high levels or arsenic over the past 6-12 months. These tests can determine if you have been exposed to above-average levels of arsenic. They cannot predict how the arsenic levels in your body will affect your health.

Has the federal government made recommendations to protect human health?

EPA has set limits on the amount of arsenic that industrial sources can release to the environment and has restricted or canceled many uses of arsenic in pesticides. EPA has set a limit of 0.01 parts per million (ppm) for arsenic in drinking water.

The Occupational Safety and Health Administration has set limits of 10 μ g arsenic per cubic meter of workplace air (10 μ g/m³) for 8 hour shifts and 40 hour work weeks.

Source of Information

Agency for Toxic Substances and Disease Registry (ATSDR). 2000. Toxicological Profile for Arsenic. Atlanta, GA: U.S. Department of Health and Human Services, Public Health Service.

Where can I get more information? For more information, contact the Agency for Toxic Substances and Disease Registry, Division of Toxicology, 1600 Clifton Road NE, Mailstop F-32, Atlanta, GA 30333. Phone: 1-888-422-8737, FAX: 770-488-4178. ToxFAQsTM Internet address is http://www.atsdr.cdc.gov/toxfaq.html . ATSDR can tell you where to find occupational and environmental health clinics. Their specialists can recognize, evaluate, and treat illnesses resulting from exposure to hazardous substances. You can also contact your community or state health or environmental quality department if you have any more questions or concerns.





BARIUM AND COMPOUNDS CAS # 7440-39-3

Division of Toxicology and Environmental Medicine ToxFAQsTM

This fact sheet answers the most frequently asked health questions (FAQs) about barium and barium compounds. For more information, call the ATSDR Information Center at 1-800-232-4636. This fact sheet is one in a series of summaries about hazardous substances and their health effects. It is important you understand this information because these substances may harm you. The effects of exposure to any hazardous substance depend on the dose, the duration, how you are exposed, personal traits and habits, and whether other chemicals are present.

HIGHLIGHTS: Exposure to barium occurs mostly in the workplace or from drinking contaminated water. Ingesting drinking water containing levels of barium above the EPA drinking water guidelines for relatively short periods of time can cause gastrointestinal disturbances and muscle weakness. Ingesting high levels for a long time can damage the kidneys. Barium and barium compounds have been found in at least 798 of the 1,684 National Priority List sites identified by the Environmental Protection Agency (EPA).

What is barium?

Barium is a silvery-white metal which exists in nature only in ores containing mixtures of elements. It combines with other chemicals such as sulfur or carbon and oxygen to form barium compounds.

Barium compounds are used by the oil and gas industries to make drilling muds. Drilling muds make it easier to drill through rock by keeping the drill bit lubricated. They are also used to make paint, bricks, ceramics, glass, and rubber.

Barium sulfate is sometimes used by doctors to perform medical tests and to take x-rays of the gastrointestinal tract.

What happens to barium when it enters the environment?

□ Barium gets into the air during the mining, refining, and production of barium compounds, and from the burning of coal and oil.

□ The length of time that barium will last in air, land, water, or sediments depends on the form of barium released.

□ Barium compounds, such as barium sulfate and barium carbonate, which do not dissolve well in water, can last a long time in the environment.

□ Barium compounds, such as barium chloride, barium nitrate, or barium hydroxide, that dissolve easily in water usually do not last in these forms for a long time in the environment. The barium in these compounds that is dissolved in water quickly combines with sulfate or carbonate that are naturally found in water and become the longer lasting forms (barium sulfate and barium carbonate).

□ Fish and aquatic organisms can accumulate barium.

How might I be exposed to barium?

□ Ingesting small amounts present in your food and water or breathing air containing very low levels of barium.

Living in areas with unusually high natural levels of barium in the drinking water.

U Working in a job that involves barium production or use.

 \Box Living or working near waste sites where barium has been disposed of.

How can barium affect my health?

The health effects of the different barium compounds depend on how well the compound dissolves in water or in the stomach contents. Barium compounds that do not dissolve well, such as barium sulfate, are not generally harmful.

August 2007

BARIUM AND COMPOUNDS CAS # 7440-39-3

ToxFAQs[™] Internet address is http://www.atsdr.cdc.gov/toxfaq.html

Barium has been found to potentially cause gastrointestinal disturbances and muscular weakness when people are exposed to it at levels above the EPA drinking water standards for relatively short periods of time. Some people who eat or drink amounts of barium above background levels found in food and water for a short period may experience vomiting, abdominal cramps, diarrhea, difficulties in breathing, increased or decreased blood pressure, numbness around the face, and muscle weakness. Eating or drinking very large amounts of barium compounds that easily dissolve can cause changes in heart rhythm or paralysis and possibly death. Animals that drank barium over long periods had damage to the kidneys, decreases in body weight, and some died.

How likely is barium to cause cancer?

The Department of Health and Human Services (DHHS) and the International Agency for Research on Cancer (IARC) have not classified barium as to its carcinogenicity. The EPA has determined that barium is not likely to be carcinogenic to humans following ingestion and that there is insufficient information to determine whether it will be carcinogenic to humans following inhalation exposure.

How can barium affect children?

We do not know whether children will be more or less sensitive than adults to barium toxicity. A study in rats that swallowed barium found a decrease in newborn body weight; we do not know if a similar effect would be seen in humans.

How can families reduce the risks of exposure to barium?

The greatest potential source of barium exposure is through food and drinking water. However, the amount of barium in foods and drinking water are typically too low to be of concern.

Is there a medical test to determine whether I've been exposed to barium?

There is no routine medical test to determine whether you have been exposed to barium. Doctors can measure barium in body tissues and fluids, such as bones, blood, urine, and feces, using very complex instruments. These tests cannot be used to predict the extent of the exposure or potential health effects.

The geometric mean barium level measured in the U.S. general population aged 6 and older is reported by the Centers for Disease Control and Prevention (CDC) as $1.44 \,\mu$ g/g creatinine (measured in urine).

Has the federal government made recommendations to protect human health?

The EPA has set a limit of 2.0 milligrams of barium per liter of drinking water (2.0 mg/L), which is the same as 2 ppm.

The Occupational Safety and Health Administration (OSHA) has set Permissible Exposure Limits (PELs) of 0.5 milligrams of soluble barium compounds per cubic meter of workplace air (0.5 mg/m³) for 8 hour shifts and 40 hour work weeks. The OSHA limits for barium sulfate dust are 15 mg/m³ of total dust and 5 mg/m³ for respirable fraction.

The National Institute for Occupational Safety and Health (NIOSH) has set Recommended Exposure Limits (RELs) of 0.5 mg/m³ for soluble barium compounds. The NIOSH has set RELs of 10 mg/m^3 (total dust) for barium sulfate and 5 mg/m^3 (respirable fraction).

References

Agency for Toxic Substances and Disease Registry (ATSDR). 2007. Toxicological Profile for Barium and Compounds (Update). Atlanta, GA: U.S. Department of Public Health and Human Services, Public Health Service.

Where can I get more information? For more information, contact the Agency for Toxic Substances and Disease Registry, Division of Toxicology and Environmental Medicine, 1600 Clifton Road NE, Mailstop F-32, Atlanta, GA 30333. Phone: 1-800-232-4636, FAX: 770-488-4178. ToxFAQs Internet address via WWW is http://www.atsdr.cdc.gov/toxfaq.html. ATSDR can tell you where to find occupational and environmental health clinics. Their specialists can recognize, evaluate, and treat illnesses resulting from exposure to hazardous substances. You can also contact your community or state health or environmental quality department if you have any more questions or concerns.



Agency for Toxic Substances and Disease Registry ToxFAQs

This fact sheet answers the most frequently asked health questions (FAQs) about benzene. For more information, call the ATSDR Information Center at 1-888-422-8737. This fact sheet is one in a series of summaries about hazardous substances and their health effects. This information is important because this substance may harm you. The effects of exposure to any hazardous substance depend on the dose, the duration, how you are exposed, personal traits and habits, and whether other chemicals are present.

HIGHLIGHTS: Benzene is a widely used chemical formed from both natural processes and human activities. Breathing benzene can cause drowsiness, dizziness, and unconsciousness; long-term benzene exposure causes effects on the bone marrow and can cause anemia and leukemia. Benzene has been found in at least 813 of the 1,430 National Priorities List sites identified by the Environmental Protection Agency (EPA).

What is benzene?

(Pronounced bĕn'zēn')

Benzene is a colorless liquid with a sweet odor. It evaporates into the air very quickly and dissolves slightly in water. It is highly flammable and is formed from both natural processes and human activities.

Benzene is widely used in the United States; it ranks in the top 20 chemicals for production volume. Some industries use benzene to make other chemicals which are used to make plastics, resins, and nylon and synthetic fibers. Benzene is also used to make some types of rubbers, lubricants, dyes, detergents, drugs, and pesticides. Natural sources of benzene include volcanoes and forest fires. Benzene is also a natural part of crude oil, gasoline, and cigarette smoke.

What happens to benzene when it enters the environment?

- □ Industrial processes are the main source of benzene in the environment.
- □ Benzene can pass into the air from water and soil.
- □ It reacts with other chemicals in the air and breaks down within a few days.
- Benzene in the air can attach to rain or snow and be carried back down to the ground.

- □ It breaks down more slowly in water and soil, and can pass through the soil into underground water.
- Benzene does not build up in plants or animals.

How might I be exposed to benzene?

- Outdoor air contains low levels of benzene from tobacco smoke, automobile service stations, exhaust from motor vehicles, and industrial emissions.
- Indoor air generally contains higher levels of benzene from products that contain it such as glues, paints, furniture wax, and detergents.
- Air around hazardous waste sites or gas stations will contain higher levels of benzene.
- □ Leakage from underground storage tanks or from hazardous waste sites containing benzene can result in benzene contamination of well water.
- People working in industries that make or use benzene may be exposed to the highest levels of it.
- □ A major source of benzene exposures is tobacco smoke.

How can benzene affect my health?

Breathing very high levels of benzene can result in death, while high levels can cause drowsiness, dizziness, rapid heart rate, headaches, tremors, confusion, and unconsciousness. Eating or drinking foods containing high levels of benzene can cause vomiting, irritation of the stomach, dizziness, sleepiness, convulsions, rapid heart rate, and death.

September 1997

BENZENE

CAS # 71-43-2



ToxFAQs Internet address via WWW is http://www.atsdr.cdc.gov/toxfaq.html

The major effect of benzene from long-term (365 days or longer) exposure is on the blood. Benzene causes harmful effects on the bone marrow and can cause a decrease in red blood cells leading to anemia. It can also cause excessive bleeding and can affect the immune system, increasing the chance for infection.

Some women who breathed high levels of benzene for many months had irregular menstrual periods and a decrease in the size of their ovaries. It is not known whether benzene exposure affects the developing fetus in pregnant women or fertility in men.

Animal studies have shown low birth weights, delayed bone formation, and bone marrow damage when pregnant animals breathed benzene.

How likely is benzene to cause cancer?

The Department of Health and Human Services (DHHS) has determined that benzene is a known human carcinogen. Long-term exposure to high levels of benzene in the air can cause leukemia, cancer of the blood-forming organs.

Is there a medical test to show whether I've been exposed to benzene?

Several tests can show if you have been exposed to benzene. There is test for measuring benzene in the breath; this test must be done shortly after exposure. Benzene can also be measured in the blood, however, since benzene disappears rapidly from the blood, measurements are accurate only for recent exposures.

In the body, benzene is converted to products called metabolites. Certain metabolites can be measured in the urine. However, this test must be done shortly after exposure and is not a reliable indicator of how much benzene you have been exposed to, since the metabolites may be present in urine from other sources.

Has the federal government made recommendations to protect human health?

The EPA has set the maximum permissible level of benzene in drinking water at 0.005 milligrams per liter (0.005 mgL). The EPA requires that spills or accidental releases into the environment of 10 pounds or more of benzene be reported to the EPA.

The Occupational Safety and Health Administration (OSHA) has set a permissible exposure limit of 1 part of benzene per million parts of air (1 ppm) in the workplace during an 8-hour workday, 40-hour workweek.

Glossary

Anemia: A decreased ability of the blood to transport oxygen.

Carcinogen: A substance with the ability to cause cancer.

CAS: Chemical Abstracts Service.

Chromosomes: Parts of the cells responsible for the development of hereditary characteristics.

Metabolites: Breakdown products of chemicals.

Milligram (mg): One thousandth of a gram.

Pesticide: A substance that kills pests.

References

This ToxFAQs information is taken from the 1997 Toxicological Profile for Benzene (update) produced by the Agency for Toxic Substances and Disease Registry, Public Health Service, U.S. Department of Health and Human Services, Public Health Service in Atlanta, GA.

Where can I get more information? For more information, contact the Agency for Toxic Substances and Disease Registry, Division of Toxicology, 1600 Clifton Road NE, Mailstop E-29, Atlanta, GA 30333. Phone: 1-888-422-8737, FAX: 404-498-0093. ToxFAQs Internet address via WWW is http://www.atsdr.cdc.gov/toxfaq.html ATSDR can tell you where to find occupational and environmental health clinics. Their specialists can recognize, evaluate, and treat illnesses resulting from exposure to hazardous substances. You can also contact your community or state health or environmental quality department if you have any more questions or concerns.



U.S. DEPARTMENT OF HEALTH AND HUMAN SERVICES, Public Health Service

Agency for Toxic Substances and Disease Registry

Division of Toxicology ToxFAQsTM

This fact sheet answers the most frequently asked health questions (FAQs) about beryllium. For more information, call the ATSDR Information Center at 1-888-422-8737. This fact sheet is one in a series of summaries about hazardous substances and their health effects. It is important you understand this information because this substance may harm you. The effects of exposure to any hazardous substance depend on the dose, the duration, how you are exposed, personal traits and habits, and whether other chemicals are present.

HIGHLIGHTS: People working or living near beryllium industries have the greatest potential for exposure to beryllium. Lung damage has been observed in people exposed to high levels of beryllium in the air. About 1-15% of all people occupationally-exposed to beryllium in air become sensitive to beryllium and may develop chronic beryllium disease (CBD), an irreversible and sometimes fatal scarring of the lungs. CBD may be completely asymptomatic or begin with coughing, chest pain, shortness of breath, weakness, and/or fatigue. Beryllium has been found in at least 535 of the 1,613 National Priorities List sites identified by the Environmental Protection Agency (EPA).

What is beryllium?

Beryllium is a hard, grayish metal naturally found in mineral rocks, coal, soil, and volcanic dust. Beryllium ore is mined, and the beryllium is purified for use in nuclear weapons and reactors, aircraft and space vehicle structures, instruments, xray machines, and mirrors. Beryllium oxide is used to make speciality ceramics for electrical and high-technology applications. Beryllium alloys are used in automobiles, computers, sports equipment (golf clubs), and dental bridges.

What happens to beryllium when it enters the environment?

□ Beryllium dust enters the air from burning coal and oil. This beryllium dust will eventually settle over the land and water.

It enters water from erosion of rocks and soil, and from industrial waste. Some beryllium compounds will dissolve in water, but most stick to particles and settle to the bottom.
 Most beryllium in soil does not dissolve in water and remains bound to soil.

Beryllium does not accumulate in the food chain.

How might I be exposed to beryllium?

The general population is normally exposed to low levels

of beryllium in air, food, and water.

 \Box People working in industries where beryllium is mined, processed, machined, or converted into metal, alloys, and other chemicals may be exposed to high levels of beryllium. People living near these industries may also be exposed to higher than normal levels of beryllium in air.

□ People living near uncontrolled hazardous waste sites may be exposed to higher than normal levels of beryllium.

How can beryllium affect my health?

Beryllium can be harmful if you breathe it. The effects depend on how much you are exposed to, for how long, and individual susceptibility. If beryllium air levels are high enough (greater than 1000 ug/m³), an acute condition can result. This condition resembles pneumonia and is called acute beryllium disease Occupational and community air standards are effective in preventing acute lung damage.

Some exposed workers (1-15%) become sensitive to beryllium. These individuals may develop an inflammatory reaction in the respiratory system. This condition is called chronic beryllium disease (CBD), and can occur years after exposure to higher than normal levels of beryllium (greater than 0.2 ug/m³). This disease can make you feel weak and tired, and can cause difficulty in breathing. It can also result in anorexia, weight loss, and may also lead to right side heart

September 2002

BERYLLIUM

CAS #7440-41-7

ATSDR AGENCY FOR TOXIC SUBSTANCES AND DISEASE REGISTRY

BERYLLIUM CAS #7440-41-7

ToxFAQs[™] Internet address is http://www.atsdr.cdc.gov/toxfaq.html

enlargement and heart disease in advanced cases. Some people who are sensitized to beryllium may not have any symptoms. The general population is unlikely to develop chronic beryllium disease because ambient air levels of beryllium are normally very low (0.00003-0.0002 ug/m³).

Swallowing beryllium has not been reported to cause effects in humans because very little beryllium is absorbed from the stomach and intestines. Ulcers have been seen in dogs ingesting beryllium in the diet. Beryllium contact with skin that has been scraped or cut may cause rashes or ulcers.

How likely is beryllium to cause cancer?

Long term exposure to beryllium can increase the risk of developing lung cancer in people.

The Department of Health and Human Services (DHHS) and the International Agency for Research on Cancer (IARC) have determined that beryllium is a human carcinogen. The EPA has determined that beryllium is a probable human carcinogen. EPA has estimated that lifetime exposure to 0.04 ug/m³ beryllium can result in a one in a thousand chance of developing cancer.

How can beryllium affect children?

It is likely that the health effects seen in children exposed to beryllium will be similar to the effects seen in adults. We do not know whether children differ from adults in their susceptibility to beryllium.

We do not know if exposure to beryllium will result in birth defects or other developmental effects in people. The studies on developmental effects in animals are not conclusive.

How can families reduce the risk of exposure to beryllium?

□ Individuals working at facilities that use beryllium should make sure that contaminated clothing and objects are not brought home.

□ Children should avoid playing in soils near uncontrolled hazardous waste sites where beryllium may have been discarded.

Is there a medical test to show whether I've been exposed to beryllium?

Beryllium can be measured in samples from your blood, urine, skin, or lungs. These tests are rarely done because they are not reliable measures of your exposure over time. Also, these tests do not show if you have become sensitized to beryllium.

Another test, the beryllium lymphocyte proliferation test (BeLPT), can help your doctor decide if you are sensitized to beryllium. This test is only done in a few specialized laboratories, but doctors familiar with the test can collect blood samples and send them for testing by overnight carrier. The BeLPT is most often done for people who work with beryllium. It is also useful for separating chronic beryllium disease from diagnoses that resemble it (for example, sarcoidosis). Depending on your exposure history, clinical findings, and test results, your doctor may also recommend additional specialized testing.

Has the federal government made recommendations to protect human health?

The EPA restricts the amount of beryllium that industries may release into the air to 0.01 ug/m^3 , averaged over a 30-day period.

The Occupational Safety and Health Administration (OSHA) sets a limit of 2 ug/m^3 for an 8-hour work shift measured as a personal sample.

References

Agency for Toxic Substances and Disease Registry (ATSDR). 2002. Toxicological Profile for Beryllium Atlanta, GA: U.S. Department of Health and Human Services, Public Health Service.

Where can I get more information? For more information, contact the Agency for Toxic Substances and Disease Registry, Division of Toxicology, 1600 Clifton Road NE, Mailstop F-32, Atlanta, GA 30333. Phone: 1-888-422-8737, FAX: 770-488-4178. ToxFAQs Internet address via WWW is http://www.atsdr.cdc.gov/toxfaq.html. ATSDR can tell you where to find occupational and environmental health clinics. Their specialists can recognize, evaluate, and treat illnesses resulting from exposure to hazardous substances. You can also contact your community or state health or environmental quality department if you have any more questions or concerns.



Agency for Toxic Substances and Disease Registry ToxFAQs

This fact sheet answers the most frequently asked health questions (FAQs) about cadmium. For more information, call the ATSDR Information Center at 1-888-422-8737. This fact sheet is one in a series of summaries about hazardous substances and their health effects. It's important you understand this information because this substance may harm you. The effects of exposure to any hazardous substance depend on the dose, the duration, how you are exposed, personal traits and habits, and whether other chemicals are present.

HIGHLIGHTS: Exposure to cadmium happens mostly in the workplace where cadmium products are made. The general population is exposed from breathing cigarette smoke or eating cadmium contaminated foods. Cadmium damages the lungs, can cause kidney disease, and may irritate the digestive tract. This substance has been found in at least 776 of the 1,467 National Priorities List sites identified by the Environmental Protection Agency (EPA).

What is cadmium?

(Pronounced kăd/mē-əm)

Cadmium is a natural element in the earth's crust. It is usually found as a mineral combined with other elements such as oxygen (cadmium oxide), chlorine (cadmium chloride), or sulfur (cadmium sulfate, cadmium sulfide).

All soils and rocks, including coal and mineral fertilizers, contain some cadmium. Most cadmium used in the United States is extracted during the production of other metals like zinc, lead, and copper. Cadmium does not corrode easily and has many uses, including batteries, pigments, metal coatings, and plastics.

What happens to cadmium when it enters the environment?

- Cadmium enters air from mining, industry, and burning coal and household wastes.
- Cadmium particles in air can travel long distances before falling to the ground or water.
- □ It enters water and soil from waste disposal and spills or leaks at hazardous waste sites.
- □ It binds strongly to soil particles.
- □ Some cadmium dissolves in water.

- □ It doesn't break down in the environment, but can change forms.
- □ Fish, plants, and animals take up cadmium from the environment.
- □ Cadmium stays in the body a very long time and can build up from many years of exposure to low levels.

How might I be exposed to cadmium?

- □ Breathing contaminated workplace air (battery manufacturing, metal soldering or welding).
- □ Eating foods containing it; low levels in all foods (highest in shellfish, liver, and kidney meats).
- □ Breathing cadmium in cigarette smoke (doubles the average daily intake).
- Drinking contaminated water.
- □ Breathing contaminated air near the burning of fossil fuels or municipal waste.

How can cadmium affect my health?

Breathing high levels of cadmium severely damages the lungs and can cause death. Eating food or drinking water with very high levels severely irritates the stomach, leading to vomiting and diarrhea. Long-term exposure to lower levels of cadmium in air, food, or water leads to a buildup of cadmium in the kidneys and possible kidney disease.

June 1999



CADMIUM CAS # 7440-43-9

ToxFAQs Internet address via WWW is http://www.atsdr.cdc.gov/toxfaq.html

Other long-term effects are lung damage and fragile bones. Animals given cadmium in food or water had high blood pressure, iron-poor blood, liver disease, and nerve or brain damage.

We don't know if humans get any of these diseases from eating or drinking cadmium. Skin contact with cadmium is not known to cause health effects in humans or animals.

How likely is cadmium to cause cancer?

The Department of Health and Human Services (DHHS) has determined that cadmium and cadmium compounds may reasonably be anticipated to be carcinogens.

How can cadmium affect children?

The health effects in children are expected to be similar to those in adults (kidney, lung and intestinal damage).

We don't know if cadmium causes birth defects in people. Cadmium does not readily go from a pregnant woman's body into the developing child, but some portion can cross the placenta. It can also be found in breast milk. The babies of animals exposed to high levels of cadmium during pregnancy had changes in behavior and learning ability. Cadmium may also affect birth weight and the skeleton in developing animals.

Animal studies also indicate that more cadmium is absorbed into the body if the diet is low in calcium, protein, or iron, or is high in fat. A few studies show that younger animals absorb more cadmium and are more likely to lose bone and bone strength than adults.

How can families reduce the risk of exposure to cadmium?

In the home, store substances that contain cadmium safely, and keep nickel-cadmium batteries out of reach of young children. If you work with cadmium, use all safety precautions to avoid carrying cadmium-containing dust home from work on your clothing, skin, hair, or tools.

A balanced diet can reduce the amount of cadmium taken into the body from food and drink.

Is there a medical test to show whether I've been exposed to cadmium?

Tests are available in some medical laboratories that measure cadmium in blood, urine, hair, or nails. Blood levels show recent exposure to cadmium, and urine levels show both recent and earlier exposure. The reliability of tests for cadmium levels in hair or nails is unknown.

Has the federal government made recommendations to protect human health?

The EPA has set a limit of 5 parts of cadmium per billion parts of drinking water (5 ppb). EPA doesn't allow cadmium in pesticides.

The Food and Drug Administration (FDA) limits the amount of cadmium in food colors to 15 parts per million (15 ppm).

The Occupational Safety and Health Administration (OSHA) limits workplace air to 100 micrograms cadmium per cubic meter (100 μ g/m³) as cadmium fumes and 200 μ g cadmium/m³ as cadmium dust.

References

Agency for Toxic Substances and Disease Registry (ATSDR). 1999. Toxicological profile for cadmium. Atlanta, GA: U.S. Department of Health and Human Services, Public Health Service.

Where can I get more information? For more information, contact the Agency for Toxic Substances and Disease Registry, Division of Toxicology, 1600 Clifton Road NE, Mailstop F-32, Atlanta, GA 30333. Phone: 1-888-422-8737, FAX: 770-488-4178. ToxFAQs Internet address via WWW is http://www.atsdr.cdc.gov/toxfaq.html ATSDR can tell you where to find occupational and environmental health clinics. Their specialists can recognize, evaluate, and treat illnesses resulting from exposure to hazardous substances. You can also contact your community or state health or environmental quality department if you have any more questions or concerns.



CALCIUM HYPOCHLORITE CAS #7778-54-3 SODIUM HYPOCHLORITE CAS #7681-52-9

Division of Toxicology ToxFAQsTM

AGENCY FOR TOXIC SUBSTANCES

AND DISEASE REGISTRY

April 2002

This fact sheet answers the most frequently asked health questions (FAQs) about sodium and calcium hypochlorite. For more information, call the ATSDR Information Center at 1-888-422-8737. This fact sheet is one in a series of summaries about hazardous substances and their health effects. It is important you understand this information because this substance may harm you. The effects of exposure to any hazardous substance depend on the dose, the duration, how you are exposed, personal traits and habits, and whether other chemicals are present.

HIGHLIGHTS: The general public can be exposed to small amounts of sodium and calcium hypochlorite by using household products that contain these chemicals. Workers in occupations that use these chemicals have the highest risk of being exposed. Sodium and calcium hypochlorite can cause irritation of the eyes, skin, respiratory and gastrointestinal tract. Exposure to high levels can result in severe corrosive damage to the eyes, skin, respiratory and gastrointestinal tissues and can be fatal. Sodium and calcium hypochlorite have been found 6 times each in the 1,585 National Priorities List sites identified by the Environmental Protection Agency (EPA).

What are sodium and calcium hypochlorite?

Sodium hypochlorite is generally used dissolved in water at various concentrations. Although available, solid sodium hypochlorite is not commercially used. Sodium hypochlorite solutions are clear, greenish to yellow liquids with an odor of chlorine. Calcium hypochlorite is a white solid that readily decomposes in water releasing oxygen and chlorine. It also has a strong chlorine odor. Neither compound occur naturally in the environment.

Sodium and calcium hypochlorite are used primarily as bleaching agents or disinfectants. They are components of commercial bleaches, cleaning solutions, and disinfectants for drinking water and waste water purification systems and swimming pools.

What happens to sodium and calcium hypochlorite when they enter the environment?

 \Box When released to air, sodium and calcium hypochlorite are broken down by sunlight and compounds commonly found in the air.

□ In water and soil, sodium and calcium hypochlorite separate into sodium, calcium and hypochlorite ions (an ion

is an electrically charged atom or molecule). These ions may react with other substances found in the water.

□ Sodium and calcium hypochlorite do not accumulate in the food chain.

How might I be exposed to sodium and calcium hypochlorite?

You can be exposed to low levels of sodium and calcium hypochlorite if you use disinfectants like household bleach.
 You can also be exposed by swimming in pools where these chemicals were added to kill bacteria.
 Drinking water from public drinking water supplies where these chemicals were added to kill bacteria.
 Workers employed in occupations where these compounds are used to bleach paper and textiles may be subject to slightly higher levels of exposure.

How can sodium and calcium hypochlorite affect my health?

The toxic effects of sodium and calcium hypochlorite are due primarily to the corrosive properties of hypochlorite. If you ingest a small amount of household bleaches (3-6%

Page 2

CALCIUM HYPOCHLORITE SODIUM HYPOCHLORITE

CAS #7778-54-3 CAS #7681-52-9

ToxFAQs[™] Internet address is http://www.atsdr.cdc.gov/toxfaq.html

hypochlorite) you may experience gastrointestinal irritation. If you ingest a more concentrated commercial bleach (10% or higher hypochlorite) or hypochlorite powder you may suffer severe corrosive injuries to the mouth, throat, esophagus and stomach with bleeding, perforation, and eventually death. Permanent scars and narrowing of the esophagus may occur in survivors of severe intoxication.

If you inhale chlorine gas released from concentrated hypochlorite solutions you may experience nasal irritation, sore throat, and coughing. Contact of strong hypochlorite solutions with your skin may cause burning pain, inflammation, and blisters. Contact of the eye with mild bleach solutions may cause mild and transitory irritation. More concentrated solutions may cause severe eye injuries. Long-term exposure to low levels of hypochlorite can cause dermal irritation.

We do not know if exposure to chlorine can result in reproductive effects.

How likely are sodium and calcium hypochlorite to cause cancer?

The International Agency for Research on Cancer (IARC) has determined that hypochlorite salts are not classifiable as to their carcinogenicity to humans.

How can sodium and calcium hypochlorite affect children?

Children are probably affected by exposure to sodium and calcium hypochlorite in the same ways as adults. We do not know whether children differ from adults in their susceptibility to sodium and calcium hypochlorite. In general, children may be more vulnerable to corrosive agents than adults because of the smaller diameter of their airways. We do not know if exposure to sodium and calcium hypochlorite can result in birth defects or other developmental effects.

How can families reduce the risk of exposure to sodium and calcium hypochlorite?

□ Most families will not be exposed to high levels of sodium or calcium hypochlorite.

□ Household products containing sodium or calcium hypochlorite should be stored in safe locations, out of the reach of children.

Is there a medical test to show whether I've been exposed to sodium and calcium hypochlorite?

Specific tests for the presence of sodium, calcium or chlorine in the blood or urine are not generally useful. If a severe exposure has occurred, blood and urine analyses and other tests may show whether damage has occurred to the lungs and gastrointestinal tract. Some of these tests can be performed in a doctor's office. Some testing may require hospital facilities.

Has the federal government made recommendations to protect human health?

The Food and Drug Administration (FDA) has set a limit for chlorine, as sodium hypochlorite or calcium hypochlorite, not to exceed 0.0082 or 0.0.036 pounds, respectively, of chlorine per pound of dry food starch.

Where can I get more information? For more information, contact the Agency for Toxic Substances and Disease Registry, Division of Toxicology, 1600 Clifton Road NE, Mailstop F-32, Atlanta, GA 30333. Phone: 1-888-422-8737, FAX: 770-488-4178. ToxFAQsTM Internet address is http://www.atsdr.cdc.gov/toxfaq.html . ATSDR can tell you where to find occupational and environmental health clinics. Their specialists can recognize, evaluate, and treat illnesses resulting from exposure to hazardous substances. You can also contact your community or state health or environmental quality department if you have any more questions or concerns.



Agency for Toxic Substances and Disease Registry ToxFAQs

This fact sheet answers the most frequently asked health questions (FAQs) about chlordane. For more information, call the ATSDR Information Center at 1-888-422-8737. This fact sheet is one in a series of summaries about hazardous substances and their health effects. This information is important because this substance may harm you. The effects of exposure to any hazardous substance depend on the dose, the duration, how you are exposed, personal traits and habits, and whether other chemicals are present.

SUMMARY: Exposure to chlordane occurs mostly from eating contaminated foods, such as root crops, meats, fish, and shellfish, or from touching contaminated soil. High levels of chlordane can cause damage to the nervous system or liver. This chemical has been found in at least 171 of 1,416 National Priorities List sites identified by the Environmental Protection Agency.

What is chlordane?

(Pronounced klôr/dān')

Chlordane is a manufactured chemical that was used as a pesticide in the United States from 1948 to 1988. Technical chlordane is not a single chemical, but is actually a mixture of pure chlordane mixed with many related chemicals. It doesn't occur naturally in the environment. It is a thick liquid whose color ranges from colorless to amber. Chlordane has a mild, irritating smell.

Some of its trade names are Octachlor and Velsicol 1068. Until 1983, chlordane was used as a pesticide on crops like corn and citrus and on home lawns and gardens.

Because of concern about damage to the environment and harm to human health, the Environmental Protection Agency (EPA) banned all uses of chlordane in 1983 except to control termites. In 1988, EPA banned all uses.

What happens to chlordane when it enters the environment?

- Chlordane entered the environment when it was used as a pesticide on crops, on lawns and gardens, and to control termites.
- □ Chlordane sticks strongly to soil particles at the surface and is not likely to enter groundwater.

- □ It can stay in the soil for over 20 years.
- □ Most chlordane leaves soil by evaporation to the air.
- □ It breaks down very slowly.
- □ Chlordane doesn't dissolve easily in water.
- □ It builds up in the tissues of fish, birds, and mammals.

How might I be exposed to chlordane?

- □ By eating crops grown in soil that contains chlordane.
- □ By eating fish or shellfish caught in water that is contaminated by chlordane.
- By breathing air or touching soil near homes treated for termites with chlordane.
- □ By breathing air or by touching soil near waste sites or landfills.

How can chlordane affect my health?

Chlordane affects the nervous system, the digestive system, and the liver in people and animals. Headaches, irritability, confusion, weakness, vision problems, vomiting, stomach cramps, diarrhea, and jaundice have occurred in people who breathed air containing high concentrations of chlordane or accidentally swallowed small amounts of chlordane. Large amounts of chlordane taken by mouth can cause convulsions and death in people.

CHLORDANE CAS # 57-74-9



September 1995

CHLORDANE CAS # 57-74-9

ToxFAQs Internet address via WWW is http://www.atsdr.cdc.gov/toxfaq.html

A man who had long-term skin contact with soil containing high levels of chlordane had convulsions. Japanese workers who used chlordane over a long period of time had minor changes in liver function.

Animals given high levels of chlordane by mouth for short periods died or had convulsions. Long-term exposure caused harmful effects in the liver of test animals.

We do not know whether chlordane affects the ability of people to have children or whether it causes birth defects. Animals exposed before birth or while nursing developed behavioral effects later.

How likely is chlordane to cause cancer?

The International Agency for Research on Cancer has determined that chlordane is not classifiable as to its carcinogenicity to humans. Studies of workers who made or used chlordane do not show that exposure to chlordane is related to cancer, but the information is not sufficient to know for sure. Mice fed low levels of chlordane in food developed liver cancer.

Is there a medical test to show whether I've been exposed to chlordane?

Laboratory tests can measure chlordane and its breakdown products in blood, fat, urine, feces, and breast milk. The amount of breakdown products measured in body fat or breast milk does not tell how much or how long ago you were exposed to chlordane or if harmful effects will occur.

Has the federal government made recommendations to protect human health?

In 1988, the EPA banned all uses of chlordane. The EPA recommends that a child should not drink water with more

than 60 parts of chlordane per billion parts of drinking water (60 ppb) for longer than 1 day. EPA has set a limit in drinking water of 2 ppb.

EPA requires spills or releases of chlordane into the environment of 1 pound or more to be reported to EPA.

The Food and Drug Administration (FDA) limits the amount of chlordane and its breakdown products in most fruits and vegetables to less than 300 ppb and in animal fat and fish to less than 100 ppb.

The Occupational Safety and Health Administration (OSHA), the National Institute for Occupational Health and Safety (NIOSH), and the American Conference of Governmental Industrial Hygienists (ACGIH) set a maximum level of 0.5 milligrams of chlordane per cubic meter (mg/m³) in workplace air for an 8-hour workday, 40-hour workweek. These agencies have advised that eye and skin contact should be avoided because this may be a significant route of exposure.

Glossary

Carcinogenicity: Ability to cause cancer. Long-term: Lasting one year or longer. Milligram (mg): One thousandth of a gram. Pesticide: A substance that kills pests.

ppb: Parts per billion.

References

Agency for Toxic Substances and Disease Registry (ATSDR). 1994. Toxicological profile for chlordane (update). Atlanta, GA: U.S. Department of Health and Human Services, Public Health Service.

Where can I get more information? For more information, contact the Agency for Toxic Substances and Disease Registry, Division of Toxicology, 1600 Clifton Road NE, Mailstop F-32, Atlanta, GA 30333. Phone: 1-888-422-8737, FAX: 770-488-4178. ToxFAQs Internet address via WWW is http://www.atsdr.cdc.gov/toxfaq.html ATSDR can tell you where to find occupational and environmental health clinics. Their specialists can recognize, evaluate, and treat illnesses resulting from exposure to hazardous substances. You can also contact your community or state health or environmental quality department if you have any more questions or concerns.





CHROMIUM CAS # 7440-47-3

February 2001

Division of Toxicology ToxFAQsTM

This fact sheet answers the most frequently asked health questions (FAQs) about chromium. For more information, call the ATSDR Information Center at 1-888-422-8737. This fact sheet is one in a series of summaries about hazardous substances and their health effects. It's important you understand this information because this substance may harm you. The effects of exposure to any hazardous substance depend on the dose, the duration, how you are exposed, personal traits and habits, and whether other chemicals are present.

HIGHLIGHTS: Exposure to chromium occurs from ingesting contaminated food or drinking water or breathing contaminated workplace air. Chromium(VI) at high levels can damage the nose and can cause cancer. Chromium has been found at 1,036 of the 1,591 National Priority List sites identified by the Environmental Protection Agency (EPA).

What is chromium?

Chromium is a naturally occurring element found in rocks, animals, plants, soil, and in volcanic dust and gases. Chromium is present in the environment in several different forms. The most common forms are chromium(0), chromium(III), and chromium(VI). No taste or odor is associated with chromium compounds.

Chromium(III) occurs naturally in the environment and is an essential nutrient. Chromium(VI) and chromium(0) are generally produced by industrial processes.

The metal chromium, which is the chromium(0) form, is used for making steel. Chromium(VI) and chromium(III) are used for chrome plating, dyes and pigments, leather tanning, and wood preserving.

What happens to chromium when it enters the environment?

□ Chromium enters the air, water, and soil mostly in the chromium(III) and chromium(VI) forms.

In air, chromium compounds are present mostly as fine dust particles which eventually settle over land and water.
 Chromium can strongly attach to soil and only a small

amount can dissolve in water and move deeper in the soil to underground water.

□ Fish do not accumulate much chromium in their bodies from water.

How might I be exposed to chromium?

□ Eating food containing chromium(III).

□ Breathing contaminated workplace air or skin contact during use in the workplace.

□ Drinking contaminated well water.

□ Living near uncontrolled hazardous waste sites containing chromium or industries that use chromium.

How can chromium affect my health?

Chromium(III) is an essential nutrient that helps the body use sugar, protein, and fat.

Breathing high levels of chromium(VI) can cause irritation to the nose, such as runny nose, nosebleeds, and ulcers and holes in the nasal septum.

Ingesting large amounts of chromium(VI) can cause stomach upsets and ulcers, convulsions, kidney and liver damage, and even death.

U.S. DEPARTMENT OF HEALTH AND HUMAN SERVICES, Public Health Service Agency for Toxic Substances and Disease Registry

CHROMIUM CAS # 7440-47-3

ToxFAQs[™] Internet address is http://www.atsdr.cdc.gov/toxfaq.html

Skin contact with certain chromium(VI) compounds can cause skin ulcers. Some people are extremely sensitive to chromium(VI) or chromium(III). Allergic reactions consisting of severe redness and swelling of the skin have been noted.

How likely is chromium to cause cancer?

Several studies have shown that chromium(VI) compounds can increase the risk of lung cancer. Animal studies have also shown an increased risk of cancer.

The World Health Organization (WHO) has determined that chromium(VI) is a human carcinogen.

The Department of Health and Human Services (DHHS) has determined that certain chromium(VI) compounds are known to cause cancer in humans.

The EPA has determined that chromium(VI) in air is a human carcinogen.

How can chromium affect children?

We do not know if exposure to chromium will result in birth defects or other developmental effects in people. Birth defects have been observed in animals exposed to chromium(VI).

It is likely that health effects seen in children exposed to high amounts of chromium will be similar to the effects seen in adults.

How can families reduce the risk of exposure to chromium?

□ Children should avoid playing in soils near uncontrolled hazardous waste sites where chromium may have been discarded.

□ Although chromium(III) is an essential nutrient, you should avoid excessive use of dietary supplements containing chromium.

Is there a medical test to show whether I've been exposed to chromium?

Since chromium(III) is an essential element and naturally occurs in food, there will always be some level of chromium in your body. There are tests to measure the level of chromium in hair, urine, and blood. These tests are most useful for people exposed to high levels. These tests cannot determine the exact levels of chromium that you may have been exposed to or predict how the levels in your tissues will affect your health.

Has the federal government made recommendations to protect human health?

EPA has set a limit of 100 μ g chromium(III) and chromium(VI) per liter of drinking water (100 μ g/L).

The Occupational Safety and Health Administration (OSHA) has set limits of 500 μ g water soluble chromium(III) compounds per cubic meter of workplace air (500 μ g/m³), 1,000 μ g/m³ for metallic chromium(0) and insoluble chromium compounds, and 52 μ g/m³ for chromium(VI) compounds for 8-hour work shifts and 40-hour work weeks.

References

Agency for Toxic Substances and Disease Registry (ATSDR). 2000. Toxicological Profile for Chromium. Atlanta, GA: U.S. Department of Health and Human Services, Public Health Service.

Where can I get more information? For more information, contact the Agency for Toxic Substances and Disease Registry, Division of Toxicology, 1600 Clifton Road NE, Mailstop F-32, Atlanta, GA 30333. Phone: 1-888-422-8737, FAX: 770-488-4178. ToxFAQsTM Internet address is http://www.atsdr.cdc.gov/toxfaq.html . ATSDR can tell you where to find occupational and environmental health clinics. Their specialists can recognize, evaluate, and treat illnesses resulting from exposure to hazardous substances. You can also contact your community or state health or environmental quality department if you have any more questions or concerns.



COBALT CAS #7440-48-4

Division of Toxicology ToxFAQsTM

This fact sheet answers the most frequently asked health questions (FAQs) about cobalt. For more information, call the ATSDR Information Center at 1-888-422-8737. This fact sheet is one in a series of summaries about hazardous substances and their health effects. It is important you understand this information because this substance may harm you. The effects of exposure to any hazardous substance depend on the dose, the duration, how you are exposed, personal traits and habits, and whether other chemicals are present.

HIGHLIGHTS: The general population is exposed to low levels of cobalt in air, water, and food. Cobalt has both beneficial and harmful effects on health. At low levels, it is part of vitamin B12, which is essential for good health. At high levels, it may harm the lungs and heart. This chemical has been found in at least 426 of the 1,636 National Priorities List sites identified by the Environmental Protection Agency (EPA).

What is cobalt?

Cobalt is a naturally occurring element found in rocks, soil, water, plants, and animals. Cobalt is used to produce alloys used in the manufacture of aircraft engines, magnets, grinding and cutting tools, artificial hip and knee joints. Cobalt compounds are also used to color glass, ceramics and paints, and used as a drier for porcelain enamel and paints.

Radioactive cobalt is used for commercial and medical purposes. ⁶⁰Co (read as cobalt sixty) is used for sterilizing medical equipment and consumer products, radiation therapy for treating cancer patients, manufacturing plastics, and irradiating food. ⁵⁷Co is used in medical and scientific research. It takes about 5.27 years for half of ⁶⁰Co to give off its radiation and about 272 days for ⁵⁷Co; this is called the half-life.

What happens to cobalt when it enters the environment?

Cobalt enters the environment from natural sources and the burning of coal or oil or the production of cobalt alloys.
 In the air, cobalt will be associated with particles that settle to the ground within a few days.

□ Cobalt released into water or soil will stick to particles. Some cobalt compounds may dissolve.

 \Box Cobalt cannot be destroyed. It can change form or attach to or separate from particles. Radioactive decay is a way of

decreasing the amount of radioactive cobalt in the environment.

How might I be exposed to cobalt?

 \Box You can be exposed to low levels of cobalt by breathing air, eating food, or drinking water. Food and drinking water are the largest sources of exposure to cobalt for the general population.

□ Working in industries that make or use cutting or grinding tools; mine, smelt, refine, or process cobalt metal or ores; or that produce cobalt alloys or use cobalt.

□ The general population is rarely exposed to radioactive cobalt unless a person is undergoing radiation therapy. However, workers at nuclear facilities, irradiation facilities, or nuclear waste storage sites may be exposed to radiation from these sources.

How can cobalt affect my health?

Cobalt can benefit or harm human health. Cobalt is beneficial for humans because it is part of vitamin B12.

Exposure to high levels of cobalt can result in lung and heart effects and dermatitis. Liver and kidney effects have also been observed in animals exposed to high levels of cobalt.

Exposure to large amounts of radiation from radioactive cobalt can damage cells in your body from the radiation.

April 2004



COBALT CAS #7440-48-4

ToxFAQsTM Internet address is http://www.atsdr.cdc.gov/toxfaq.html

You might also experience acute radiation syndrome that includes nausea, vomiting, diarrhea, bleeding, coma, and even death. This would be a rare event.

How likely is cobalt to cause cancer?

Nonradioactive cobalt has not been found to cause cancer in humans or animals following exposure in food or water. Cancer has been shown, however, in animals that breathed cobalt or when cobalt was placed directly into the muscle or under the skin. Based on the laboratory animal data, the International Agency for Research on Cancer (IARC) has determined that cobalt and cobalt compounds are possibly carcinogenic to humans.

Exposure to high levels of cobalt radiation can cause changes in the genetic materials within cells and may result in the development of some types of cancer.

How can cobalt affect children?

We do not know whether children differ from adults in their susceptibility to cobalt. However, it is likely that health effects in children would be similar those in adults. Studies in animals suggest that children may absorb more cobalt than adults from foods and liquids containing cobalt.

We do not know if exposure to cobalt will result in birth defects or other developmental effects in people. Birth defects have been observed in animals exposed to nonradioactive cobalt. Exposure to cobalt radiation can also result in developmental effects.

How can families reduce the risk of exposure to cobalt?

Children should avoid playing in soils near hazardous waste sites where cobalt may be present.

Is there a medical test to show whether I've been exposed to cobalt?

Cobalt levels can be tested in the urine and blood within a couple of days of exposure. Your doctor can take samples,

but must send them to a laboratory to be tested. The amount of cobalt in your blood or urine can be used to estimate how much cobalt you were exposed to. However, these tests cannot predict whether you will experience any health effects.

Two types of tests are available for radioactive cobalt. One is to see if you have been exposed to a large dose of radiation, and the other is to see if radioactive cobalt is in your body. The first looks for changes in blood cell counts or in your chromosomes that occur at 3 to 5 times the annual occupational dose limit. It cannot tell if the radiation came from cobalt. The second type of test involves examining your blood, feces, saliva, urine, and even your entire body. It is to see if cobalt is being excreted from or remains inside your body. Either the doctor's office collects and sends the samples to a special lab for testing, or you must go to the lab for testing.

Has the federal government made recommendations to protect human health?

The Occupational Safety and Health Administration (OSHA) has set a limit of 0.1 milligrams of nonradioactive cobalt per cubic meter of workplace air (0.1 mg/m^3) for an 8-hour workday and 40-hour work week.

The Nuclear Regulatory Commission limits radioactive cobalt in workplace air to 1×10^{-5} microcurie per milliliter (μ Ci/mL) for ⁵⁷Co and $7 \times 10^{-8} \mu$ Ci/mL for ⁶⁰Co. EPA has set an average annual drinking water limit of 1000 picocurie per liter (pCi/L) for ⁵⁷Co or 100 pCi/L for ⁶⁰Co so the public radiation dose will not exceed 4 millirem.

Reference

Agency for Toxic Substances and Disease Registry (ATSDR). 2004. Toxicological Profile for Cobalt Atlanta, GA: U.S. Department of Health and Human Services, Public Health Service.

Where can I get more information? For more information, contact the Agency for Toxic Substances and Disease Registry, Division of Toxicology, 1600 Clifton Road NE, Mailstop F-32, Atlanta, GA 30333. Phone: 1-888-422-8737, FAX: 770-488-4178. ToxFAQs Internet address via WWW is http://www.atsdr.cdc.gov/toxfaq.html. ATSDR can tell you where to find occupational and environmental health clinics. Their specialists can recognize, evaluate, and treat illnesses resulting from exposure to hazardous substances. You can also contact your community or state health or environmental quality department if you have any more questions or concerns.



COPPER CAS # 7440-50-8

September 2002



AGENCY FOR TOXIC SUBSTANCES AND DISEASE BEGISTRY

Division of Toxicology ToxFAQsTM

This fact sheet answers the most frequently asked health questions (FAQs) about copper. For more information, call the ATSDR Information Center at 1-888-422-8737. This fact sheet is one in a series of summaries about hazardous substances and their health effects. It is important you understand this information because this substance may harm you. The effects of exposure to any hazardous substance depend on the dose, the duration, how you are exposed, personal traits and habits, and whether other chemicals are present.

HIGHLIGHTS: Copper is a reddish metal that occurs naturally in the environment. It also occurs naturally in plants and animals. Low levels of copper are essential for maintaining good health. High levels can cause harmful effects such as irritation of the nose, mouth and eyes, vomiting, diarrhea, stomach crumps, and nausea. Copper has been found in at least 884 of the 1,613 National Priorities List sites identified by the Environmental Protection Agency (EPA).

What is copper?

Copper is a reddish metal that occurs naturally in rocks, soil, water, and air. Copper also occurs naturally in plants and animals.

Metallic copper can be easily molded or shaped. Metallic copper can be found in the U.S. penny, electrical wiring, and some water pipes. Metallic copper is also found in mixtures (called alloys) with other metals such as brass and bronze. Copper is also found as part of other compounds forming salts. Copper salts occur naturally, but are also manufactured. The most common copper salt is copper sulfate. Most copper compounds are blue-green in color. Copper compounds are commonly used in agriculture to treat plant diseases like mildew, for water treatment and, as preservatives for wood, leather, and fabrics.

What happens to copper when it enters the environment?

□ Copper can enter the environment from the mining of copper and other metals and from factories that make or use metallic copper or copper compounds.

□ It can also enter the environment through domestic waste water, combustion of fossil fuels and wastes, wood production, phosphate fertilizer production, and natural sources (e.g., windblown dust from soils, volcanoes, decaying vegetation, forest fires, and sea spray). □ Copper in soil strongly attaches to organic material and minerals.

□ Copper that dissolves in water becomes rapidly bound to particles suspended in the water.

□ Copper does not typically enter groundwater.

□ Copper carried by particles emitted from smelters and ore processing plants is carried back to the ground by gravity or in rain or snow.

□ Copper does not break down in the environment.

How might I be exposed to copper?

□ Breathing air, drinking water, eating food, and by skin contact with soil, water, or other copper-containing substances.

 \Box Some copper in the environment can be taken up by plants and animals.

□ Higher exposure may occur if your water is corrosive and you have copper plumbing and brass water fixtures. □ You may be exposed to higher amounts of copper if you drink water or swim in lakes or reservoirs recently treated with copper to control algae or receive cooling water from a power plant that may have high amounts of dissolved copper.

Using some garden products (e.g., fungicides) to control plant diseases.

Living near bronze and brass production facilities may expose you to higher copper levels in soil.

□ You may breathe copper-containing dust or have skin contact if you work in the industry of mining copper or

U.S. DEPARTMENT OF HEALTH AND HUMAN SERVICES, Public Health Service Agency for Toxic Substances and Disease Registry

COPPER CAS # 7440-50-8

ToxFAQsTM Internet address is http://www.atsdr.cdc.gov/toxfaq.html

processing the ore. You may breathe high levels if you grind or weld copper metal.

How can copper affect my health?

Copper is essential for good health, but high amounts can be harmful. Long-term exposure to copper dust can irritate your nose, mouth, and eyes, and cause headaches, dizziness, nausea, and diarrhea.

Drinking water with higher than normal levels of copper may cause vomiting, diarrhea, stomach cramps, and nausea. Intentionally high intakes of copper can cause liver and kidney damage and even death.

How likely is copper to cause cancer?

We do not know whether copper can cause cancer in humans. The EPA has determined that copper is not classifiable as to carcinogenicity.

How can copper affect children?

Exposure to high levels of copper will result in the same type of effects in children and adults. Studies in animals suggest that the young children may have more severe effects than adults; we do not know if this would also be true in humans. There is a very small percentage of infants and children who are unusually sensitive to copper.

We do not know if copper can cause birth defects or other developmental effects in humans. Studies in animals suggest that ingestion of high levels of copper may cause a decrease in fetal growth.

How can families reduce the risk of exposure to copper?

□ The greatest potential source of copper exposure is through drinking water, especially in water that is first drawn in the morning after sitting in copper pipes and brass faucets overnight.

 \Box To reduce exposure, run the water for at least 15-30 seconds before using it.

□ If you are exposed to copper at work, you may carry

copper home on your skin, clothes, or tools. You can avoid this by showering, and changing clothing before leaving work, and your work clothes should be kept separate from other clothes and laundered separately.

Is there a medical test to show whether I've been exposed to copper?

Copper is normally found in all tissues of the body, blood, urine, feces, hair, and nails. High levels of copper in these samples can show that you have been exposed to higher than normal levels of copper. Tests to measure copper levels in the body are not routinely available at the doctor's office because they require special equipment. These tests cannot tell the extent of exposure or whether you will experience harmful effects.

Has the federal government made recommendations to protect human health?

The EPA has determined that drinking water should not contain more than 1.3 milligrams of copper per liter of water (1.3 mg/L).

The Occupational Safety and Health Administration (OSHA) has set a limit of 0.1 mg per cubic meter (0.1 mg/m³) of copper fumes (vapor generated from heating copper) and 1 mg/m³ of copper dusts (fine metallic copper particles) and mists (aerosol of soluble copper) in workroom air during an 8-hour work shift, 40-hour workweek.

The Food and Nutrition Board of the Institute of Medicine recommends dietary allowances (RDAs) of 340 micrograms (340 μ g) of copper per day for children aged 1-3 years, 440 μ g/day for children aged 4-8 years, 700 μ g/day for children aged 9-13 years, 890 μ g/day for children aged 14-18 years, and 900 μ g/day for adults.

References

Agency for Toxic Substances and Disease Registry (ATSDR). 2002. Toxicological Profile for Copper (Draft for Public Comment). Atlanta, GA: U.S. Department of Health and Human Services, Public Health Service.

Where can I get more information? For more information, contact the Agency for Toxic Substances and Disease Registry, Division of Toxicology, 1600 Clifton Road NE, Mailstop F-32, Atlanta, GA 30333. Phone: 1-888-422-8737, FAX: 770-488-4178. ToxFAQs Internet address via WWW is http://www.atsdr.cdc.gov/toxfaq.html. ATSDR can tell you where to find occupational and environmental health clinics. Their specialists can recognize, evaluate, and treat illnesses resulting from exposure to hazardous substances. You can also contact your community or state health or environmental quality department if you have any more questions or concerns.



DDT, DDE, AND DDD

CAS # 50-29-3, 72-55-9, 72-54-8

Division of Toxicology ToxFAQsTM

This fact sheet answers the most frequently asked health questions (FAQs) about DDT, DDE, and DDD. For more information, call the ATSDR Information Center at 1-888-422-8737. This fact sheet is one in a series of summaries about hazardous substances and their health effects. It is important you understand this information because this substance may harm you. The effects of exposure to any hazardous substance depend on the dose, the duration, how you are exposed, personal traits and habits, and whether other chemicals are present.

HIGHLIGHTS: Exposure to DDT, DDE, and DDD occurs mostly from eating foods containing small amounts of these compounds, particularly meat, fish and poultry. High levels of DDT can affect the nervous system causing excitability, tremors and seizures. In women, DDE can cause a reduction in the duration of lactation and an increased chance of having a premature baby. DDT, DDE, and DDD have been found in at least 441 of the 1,613 National Priorities List sites identified by the Environmental Protection Agency (EPA).

What are DDT, DDE, and DDD?

DDT (dichlorodiphenyltrichloroethane) is a pesticide once widely used to control insects in agriculture and insects that carry diseases such as malaria. DDT is a white, crystalline solid with no odor or taste. Its use in the U.S. was banned in 1972 because of damage to wildlife, but is still used in some countries.

DDE (dichlorodiphenyldichloroethylene) and DDD (dichlorodiphenyldichloroethane) are chemicals similar to DDT that contaminate commercial DDT preparations. DDE has no commercial use. DDD was also used to kill pests, but its use has also been banned. One form of DDD has been used medically to treat cancer of the adrenal gland.

What happens to DDT, DDE, and DDD when they enter the environment?

□ DDT entered the environment when it was used as a pesticide; it still enters the environment due to current use in other countries.

□ DDE enters the environment as contaminant or breakdown product of DDT; DDD also enters the environment as a breakdown product of DDT.

□ DDT, DDE, and DDD in air are rapidly broken down by sunlight. Half of what's in air breaks down within 2 days. □ They stick strongly to soil; most DDT in soil is broken down slowly to DDE and DDD by microorganisms; half the DDT in soil will break down in 2-15 years, depending on the type of soil.

Only a small amount will go through the soil into groundwater; they do not dissolve easily in water.
DDT, and especially DDE, build up in plants and in fatty tissues of fish, birds, and other animals.

How might I be exposed to DDT, DDE, and DDD?

□ Eating contaminated foods, such as root and leafy vegetables, fatty meat, fish, and poultry, but levels are very low.

□ Eating contaminated imported foods from countries that still allow the use of DDT to control pests.

□ Breathing contaminated air or drinking contaminated water near waste sites and landfills that may contain higher levels of these chemicals.

□ Infants fed on breast milk from mothers who have been exposed.

□ Breathing or swallowing soil particles near waste sites or landfills that contain these chemicals.

How can DDT, DDE, and DDD affect my health?

DDT affects the nervous system. People who accidentally swallowed large amounts of DDT became excitable and had tremors and seizures. These effects went away after the exposure stopped. No effects were seen in people who took small daily doses of DDT by capsule for 18 months. A study in humans showed that women who had high amounts of a form of DDE in their breast milk were unable to



September 2002

DDT, DDE, AND DDD CAS # 50-29-3, 72-55-9, 72-54-8

ToxFAQs[™] Internet address is http://www.atsdr.cdc.gov/toxfaq.html

breast feed their babies for as long as women who had little DDE in the breast milk. Another study in humans showed that women who had high amounts of DDE in breast milk had an increased chance of having premature babies. In animals, short-term exposure to large amounts of DDT in food affected the nervous system, while long-term exposure to smaller amounts affected the liver. Also in animals, shortterm oral exposure to small amounts of DDT or its breakdown products may also have harmful effects on reproduction.

How likely are DDT, DDE, and DDD to cause cancer?

Studies in DDT-exposed workers did not show increases in cancer. Studies in animals given DDT with the food have shown that DDT can cause liver cancer.

The Department of Health and Human Services (DHHS) determined that DDT may reasonable be anticipated to be a human carcinogen. The International Agency for Research on Cancer (IARC) determined that DDT may possibly cause cancer in humans. The EPA determined that DDT, DDE, and DDD are probable human carcinogens.

How can DDT, DDE, and DDD affect children?

There are no studies on the health effects of children exposed to DDT, DDE, or DDD. We can assume that children exposed to large amounts of DDT will have health effects similar to the effects seen in adults. However, we do not know whether children differ from adults in their susceptibility to these substances.

There is no evidence that DDT, DDE, or DDD cause birth defects in people. A study showed that teenage boys whose mothers had higher DDE amounts in the blood when they were pregnant were taller than those whose mothers had lower DDE levels. However, a different study found the opposite in preteen girls. The reason for the discrepancy between these studies is unknown.

Studies in rats have shown that DDT and DDE can mimic the action of natural hormones and in this way affect the development of the reproductive and nervous systems. Puberty was delayed in male rats given high amounts of DDE as juveniles. This could possibly happen in humans. A study in mice showed that exposure to DDT during the first weeks of life may cause neurobehavioral problems later in life.

How can families reduce the risk of exposure to DDT,DDE, and DDE?

Most families will be exposed to DDT by eating food or drinking liquids contaminated with small amounts of DDT.
 Cooking will reduce the amount of DDT in fish.
 Washing fruit and vegetables will remove most DDT from their surface.

□ Follow health advisories that tell you about consumption of fish and wildlife caught in contaminated areas.

Is there a medical test to show whether I've been exposed to DDT, DDE, and DDD?

Laboratory tests can detect DDT, DDE, and DDD in fat, blood, urine, semen, and breast milk. These tests may show low, moderate, or excessive exposure to these compounds, but cannot tell the exact amount you were exposed to, or whether you will experience adverse effects. These tests are not routinely available at the doctor's office because they require special equipment.

Has the federal government made

recommendations to protect human health?

The Occupational Safety and Health Administration (OSHA) sets a limit of 1 milligram of DDT per cubic meter of air (1 mg/m³) in the workplace for an 8-hour shift, 40-hour workweek.

The Food and Drug Administration (FDA) has set limits for DDT, DDE, and DDD in foodstuff at or above which the agency will take legal action to remove the products from the market.

References

Agency for Toxic Substances and Disease Registry (ATSDR). 2002. Toxicological Profile for DDT/DDE/DDD (Update). Atlanta, GA: U.S. Department of Health and Human Services, Public Health Service.

Where can I get more information? For more information, contact the Agency for Toxic Substances and Disease Registry, Division of Toxicology, 1600 Clifton Road NE, Mailstop F-32, Atlanta, GA 30333. Phone: 1-888-422-8737, FAX: 770-488-4178. ToxFAQs Internet address via WWW is http://www.atsdr.cdc.gov/toxfaq.html. ATSDR can tell you where to find occupational and environmental health clinics. Their specialists can recognize, evaluate, and treat illnesses resulting from exposure to hazardous substances. You can also contact your community or state health or environmental quality department if you have any more questions or concerns.



Agency for Toxic Substances and Disease Registry ToxFAQs

This fact sheet answers the most frequently asked health questions (FAQs) about endrin. For more information, call the ATSDR Information Center at 1-888-422-8737. This fact sheet is one in a series of summaries about hazardous substances and their health effects. This information is important because this substance may harm you. The effects of exposure to any hazardous substance depend on the dose, the duration, how you are exposed, personal traits and habits, and whether other chemicals are present.

HIGHLIGHTS: Exposure to endrin can cause various harmful effects including death and severe central nervous system injury. Swallowing very large amounts of endrin may cause convulsions and kill you in a few minutes or hours. Exposure to high doses may result in headaches, dizziness, nervousness, confusion, nausea, vomiting, and convulsions. No long-term health effects have been noted in workers. Endrin has been found in at least 120 of the 1,430 National Priorities List sites identified by the Environmental Protection Agency (EPA).

What is endrin?

(Pronounced ĕn' drĭn)

Endrin is a solid, white, almost odorless substance that was used as a pesticide to control insects, rodents, and birds. Endrin has not been produced or sold for general use in the United States since 1986.

Little is known about the properties of endrin aldehyde (an impurity and breakdown product of endrin) or endrin ketone (a product of endrin when it is exposed to light).

What happens to endrin when it enters the environment?

- Endrin does not dissolve very well in water. It has been found in groundwater and surface water, but only at very low levels. It is more likely to cling to the bottom sediments of rivers, lakes, and other bodies of water.
- □ Endrin is generally not found in the air except when it was applied to fields during agricultural applications.
- □ The persistence of endrin in the environment depends highly on local conditions. Some estimates indicate that endrin can stay in soil for over 10 years.

- □ Endrin may also be broken down by exposure to high temperatures or light to form primarily endrin ketone and endrin aldehyde.
- □ It is not known what happens to endrin aldehyde or endrin ketone once they are released to the environment. However, the amount of endrin broken down to endrin aldehyde or endrin ketone is very small.

How might I be exposed to endrin?

- □ You may be exposed to endrin in air, water, or soil if you live near a hazardous waste site.
- □ You may be exposed by eating foods that contain endrin.
- □ Children living near hazardous waste sites could be exposed to endrin in contaminated soils if they eat dirt.
- □ Endrin levels can build up in the tissues of organisms that live in water.
- □ Human breast milk may be a route of exposure for nursing infants.

How can endrin affect my health?

Exposure to endrin can cause various harmful effects including death and severe central nervous system (brain and spinal cord) injury. Swallowing large amounts of endrin may

September 1997

AGENCY FOR TOXIC SUBSTANCES AND DISEASE REGISTRY



ToxFAQs Internet address via WWW is http://www.atsdr.cdc.gov/toxfaq.html

cause convulsions and kill you in a few minutes or hours.

Symptoms that may result from endrin poisoning are headaches, dizziness, nervousness, confusion, nausea, vomiting, and convulsions.

No long-term health effects have been noted in workers who have been exposed to endrin by breathing or touching it.

Studies in animals confirm that endrin's main target is the nervous system.

Birth defects, especially abnormal bone formation, have been seen in some animal studies.

How likely is endrin to cause cancer?

In studies using rats, mice, and dogs, endrin did not produce cancer. However, most of these studies did not accurately evaluate the ability of endrin to cause cancer.

No significant excess of cancer has been found in exposed factory workers.

The EPA has determined that endrin is not classifiable as to its human carcinogenicity because there is not enough information to allow classification.

Is there a medical test to show whether I've been exposed to endrin?

If you are exposed to endrin, it can be detected in your blood, breast milk, or fatty tissue. Tests can measure endrin in the blood or fat of people recently exposed. These tests aren't available at most doctors' offices, but can be done at special laboratories that have the right equipment.

Although these tests can be used to confirm that a person has been exposed to endrin, it is not yet possible to use these tests to predict the type or severity of any health effects that might occur.

Has the federal government made recommendations to protect human health?

The EPA's maximum contaminant level (MCL) for endrin in drinking water is 0.0002 milligrams per liter (0.0002 mg/L).

The Occupational Safety and Health Administration (OSHA) has established a limit of 0.1 mg endrin per cubic meter of air (0.1 mg/m^3) for an 8-hour day in a 40-hour work-week.

Glossary

Carcinogenicity: Ability to cause cancer.

CAS: Chemical Abstracts Service.

Dissolve: To disappear gradually.

Long-term: 365 days or longer.

Milligram (mg): One thousandth of a gram.

Pesticide: A substance that kills pests.

Sediments: Mud and debris that have settled to the bottom of a body of water.

References

This ToxFAQs information is taken from the 1996 Toxicological Profile for Endrin produced by the Agency for Toxic Substances and Disease Registry, Public Health Service, U.S. Department of Health and Human Services, Public Health Service in Atlanta, GA.

Where can I get more information? For more information, contact the Agency for Toxic Substances and Disease Registry, Division of Toxicology, 1600 Clifton Road NE, Mailstop F-32, Atlanta, GA 30333. Phone: 1-888-422-8737, FAX: 770-488-4178. ToxFAQs Internet address via WWW is http://www.atsdr.cdc.gov/toxfaq.html ATSDR can tell you where to find occupational and environmental health clinics. Their specialists can recognize, evaluate, and treat illnesses resulting from exposure to hazardous substances. You can also contact your community or state health or environmental quality department if you have any more questions or concerns.



ETHYLBENZENE CAS # 100-41-4

Agency for Toxic Substances and Disease Registry ToxFAQs

This fact sheet answers the most frequently asked health questions (FAQs) about ethylbenzene. For more information, call the ATSDR Information Center at 1-888-422-8737. This fact sheet is one in a series of summaries about hazardous substances and their health effects. It's important you understand this information because this substance may harm you. The effects of exposure to any hazardous substance depend on the dose, the duration, how you are exposed, personal traits and habits, and whether other chemicals are present.

HIGHLIGHTS: Ethylbenzene is a colorless liquid found in a number of products including gasoline and paints. Breathing very high levels can cause dizziness and throat and eye irritation. Ethylbenzene has been found in at least 731 of the 1,467 National Priorities List sites identified by the Environmental Protection Agency (EPA).

What is ethylbenzene?

(Pronounced ĕth' əl bĕn' zēn')

AGENCY FOR TOXIC SUBSTANCES AND DISEASE REGISTRY

Ethylbenzene is a colorless, flammable liquid that smells like gasoline. It is found in natural products such as coal tar and petroleum and is also found in manufactured products such as inks, insecticides, and paints.

Ethylbenzene is used primarily to make another chemical, styrene. Other uses include as a solvent, in fuels, and to make other chemicals.

What happens to ethylbenzene when it enters the environment?

- Ethylbenzene moves easily into the air from water and soil.
- □ It takes about 3 days for ethylbenzene to be broken down in air into other chemicals.
- Ethylbenzene may be released to water from industrial discharges or leaking underground storage tanks.
- □ In surface water, ethylbenzene breaks down by reacting with other chemicals found naturally in water.
- □ In soil, it is broken down by soil bacteria.

How might I be exposed to ethylbenzene?

- □ Breathing air containing ethylbenzene, particularly in areas near factories or highways.
- Drinking contaminated tap water.
- □ Working in an industry where ethylbenzene is used or made.
- Using products containing it, such as gasoline, carpet glues, varnishes, and paints.

How can ethylbenzene affect my health?

Limited information is available on the effects of ethylbenzene on people's health. The available information shows dizziness, throat and eye irritation, tightening of the chest, and a burning sensation in the eyes of people exposed to high levels of ethylbenzene in air.

Animals studies have shown effects on the nervous system, liver, kidneys, and eyes from breathing ethylbenzene in air.

How likely is ethylbenzene to cause cancer?

The EPA has determined that ethylbenzene is not classifiable as to human carcinogenicity.

June 1999

ETHYLBENZENE CAS # 100-41-4

ToxFAQs Internet address via WWW is http://www.atsdr.cdc.gov/toxfaq.html

No studies in people have shown that ethylbenzene exposure can result in cancer. Two available animal studies suggest that ethylbenzene may cause tumors.

How can ethylbenzene affect children?

Children may be exposed to ethylbenzene through inhalation of consumer products, including gasoline, paints, inks, pesticides, and carpet glue. We do not know whether children are more sensitive to the effects of ethylbenzene than adults.

It is not known whether ethylbenzene can affect the development of the human fetus. Animal studies have shown that when pregnant animals were exposed to ethylbenzene in air, their babies had an increased number of birth defects.

How can families reduce the risk of exposure to ethylbenzene?

Exposure to ethylbenzene vapors from household products and newly installed carpeting can be minimized by using adequate ventilation.

Household chemicals should be stored out of reach of children to prevent accidental poisoning. Always store household chemicals in their original containers; never store them in containers children would find attractive to eat or drink from, such as old soda bottles. Gasoline should be stored in a gasoline can with a locked cap.

Sometimes older children sniff household chemicals, including ethylbenzene, in an attempt to get high. Talk with your children about the dangers of sniffing chemicals.

Is there a medical test to show whether I've been exposed to ethylbenzene?

Ethylbenzene is found in the blood, urine, breath, and

some body tissues of exposed people. The most common way to test for ethylbenzene is in the urine. This test measures substances formed by the breakdown of ethylbenzene. This test needs to be done within a few hours after exposure occurs, because the substances leave the body very quickly.

These tests can show you were exposed to ethylbenzene, but cannot predict the kind of health effects that might occur.

Has the federal government made recommendations to protect human health?

The EPA has set a maximum contaminant level of 0.7 milligrams of ethylbenzene per liter of drinking water (0.7 mg/L).

The EPA requires that spills or accidental releases into the environment of 1,000 pounds or more of ethylbenzene be reported to the EPA.

The Occupational Safety and Health Administration (OSHA) has set an occupational exposure limit of 100 parts of ethylbenzene per million parts of air (100 ppm) for an 8-hour workday, 40-hour workweek.

References

Agency for Toxic Substances and Disease Registry (ATSDR). 1999. Toxicological profile for ethylbenzene. Atlanta, GA: U.S. Department of Health and Human Services, Public Health Service.

Where can I get more information? For more information, contact the Agency for Toxic Substances and Disease Registry, Division of Toxicology, 1600 Clifton Road NE, Mailstop F-32, Atlanta, GA 30333. Phone: 1-888-422-8737, FAX: 770-488-4178. ToxFAQs Internet address via WWW is http://www.atsdr.cdc.gov/toxfaq.html ATSDR can tell you where to find occupational and environmental health clinics. Their specialists can recognize, evaluate, and treat illnesses resulting from exposure to hazardous substances. You can also contact your community or state health or environmental quality department if you have any more questions or concerns.





FUEL OILS CAS # 8008-20-6, 70892-10-3, 68476-30-2, 68476-34-6, 68476-31-3

Agency for Toxic Substances and Disease Registry ToxFAQs

September 1996

This fact sheet answers the most frequently asked health questions (FAQs) about fuel oils. For more information, call the ATSDR Information Center at 1-888-422-8737. This fact sheet is one in a series of summaries about hazardous substances and their health effects. It's important you understand this information because this substance may harm you. The effects of exposure to any hazardous substance depend on the dose, the duration, how you are exposed, personal traits and habits, and whether other chemicals are present.

SUMMARY: Fuel oils are liquid mixtures produced from petroleum, and their use mostly involves burning them as fuels. Drinking or breathing fuel oils may cause nausea or nervous system effects. However, exposure under normal use conditions is not likely to be harmful. Fuel oils have been found in at least 26 of the 1,430 National Priorities List sites identified by the Environmental Protection Agency (EPA).

What are fuel oils?

(Pronounced fyoo/əl oilz)

Fuel oils are a variety of yellowish to light brown liquid mixtures that come from crude petroleum. Some chemicals found in fuel oils may evaporate easily, while others may more easily dissolve in water.

Fuel oils are produced by different petroleum refining processes, depending on their intended uses. Fuel oils may be used as fuel for engines, lamps, heaters, furnaces, and stoves, or as solvents.

Some commonly found fuel oils include kerosene, diesel fuel, jet fuel, range oil, and home heating oil. These fuel oils differ from one another by their hydrocarbon compositions, boiling point ranges, chemical additives, and uses.

What happens to fuel oils when they enter the environment?

- □ Some chemicals found in fuel oils may evaporate into the air from open containers or contaminated soil or water.
- □ Some chemicals found in fuel oils may dissolve in water after spills to surface waters or leaks from underground storage tanks.

- □ Some chemicals found in fuel oils may stick to particles in water, which will eventually cause them to settle to the bottom sediment.
- □ Some of the chemicals found in fuel oils may be broken down slowly in air, water, and soil by sunlight or small organisms.
- □ Some of the chemicals found in fuel oils may build up significantly in plants and animals.

How might I be exposed to fuel oils?

- □ Using a home kerosene heater or stove, or using fuel oils at work.
- □ Breathing air in home or building basements that has been contaminated with fuel oil vapors entering from the soil.
- Drinking or swimming in water that has been contaminated with fuel oils from a spill or a leaking underground storage tank.
- □ Touching soil contaminated with fuel oils.
- □ Using fuel oils to wash paint or grease from skin or equipment.

How can fuel oils affect my health?

Little information is available about the health effects that may be caused by fuel oils. People who use kerosene

ToxFAQs Internet address via WWW is http://www.atsdr.cdc.gov/toxfaq.html

stoves for cooking do not seem to have any health problems related to their exposure.

Breathing some fuel oils for short periods may cause nausea, eye irritation, increased blood pressure, headache, lightheadedness, loss of appetite, poor coordination, and difficulty concentrating. Breathing diesel fuel vapors for long periods may cause kidney damage and lower your blood's ability to clot.

Drinking small amounts of kerosene may cause vomiting, diarrhea, coughing, stomach swelling and cramps, drowsiness, restlessness, painful breathing, irritability, and unconsciousness. Drinking large amounts of kerosene may cause convulsions, coma, or death. Skin contact with kerosene for short periods may cause itchy, red, sore, or peeling skin.

How likely are fuel oils to cause cancer?

The International Agency for Research on Cancer (IARC) has determined that some fuel oils (heavy) may possibly cause cancer in humans, but for other fuel oils (light) there is not enough information to make a determination. IARC has also determined that occupational exposures to fuel oils during petroleum refining are probably carcinogenic in humans.

Some studies with mice have suggested that repeated contact with fuel oils may cause liver or skin cancer. However, other mouse studies have found this not to be the case. No studies are available in other animals or in people on the carcinogenic effects of fuel oils.

Is there a medical test to show whether I've been exposed to fuel oils?

There is no medical test that shows if you have been exposed to fuel oils. Tests are available to determine if some of

the chemicals commonly found in fuel oils are in your blood. However, the presence of these chemicals in blood may not necessarily mean that you have been exposed to fuel oils.

Has the federal government made recommendations to protect human health?

The Occupational Safety and Health Administration (OSHA) and the Air Force Office of Safety and Health (AFOSH) have set a permissible exposure level (PEL) of 400 parts of petroleum distillates per million parts of air (400 ppm) for an 8-hour workday, 40-hour workweek.

The National Institute for Occupational Safety and Health (NIOSH) recommends that average workplace air levels not exceed 350 milligrams of petroleum distillates per cubic meter of air (350 mg/m³) for a 40-hour workweek.

The Department of Transportation (DOT) lists fuel oils as hazardous materials and, therefore, regulates their transportation.

Glossary

Carcinogenic: Able to cause cancer.

CAS: Chemical Abstracts Service.

Evaporate: To change into a vapor or a gas.

Hydrocarbon: Any compound made up of hydrogen and carbon.

Milligram (mg): One thousandth of a gram.

ppm: Parts per million.

Sediment: Mud and debris that have settled to the bottom of a body of water.

References

Agency for Toxic Substances and Disease Registry (ATSDR). 1995. Toxicological profile for fuel oils. Atlanta, GA: U.S. Department of Health and Human Services, Public Health Service.

Where can I get more information? For more information, contact the Agency for Toxic Substances and Disease Registry, Division of Toxicology, 1600 Clifton Road NE, Mailstop E-29, Atlanta, GA 30333. Phone:1-888-422-8737, FAX: 404-498-0093. ToxFAQs Internet address via WWW is http://www.atsdr.cdc.gov/toxfaq.html ATSDR can tell you where to find occupational and environmental health clinics. Their specialists can recognize, evaluate, and treat illnesses resulting from exposure to hazardous substances. You can also contact your community or state health or environmental quality department if you have any more questions or concerns.



Division of Toxicology and Environmental Medicine ToxFAQsTM

This fact sheet answers the most frequently asked health questions (FAQs) about lead. For more information, call the ATSDR Information Center at 1-800-232-4636. This fact sheet is one in a series of summaries about hazardous substances and their health effects. It is important you understand this information because this substance may harm you. The effects of exposure to any hazardous substance depend on the dose, the duration, how you are exposed, personal traits and habits, and whether other chemicals are present.

HIGHLIGHTS: Exposure to lead can happen from breathing workplace air or dust, eating contaminated foods, or drinking contaminated water. Children can be exposed from eating lead-based paint chips or playing in contaminated soil. Lead can damage the nervous system, kidneys, and reproductive system. Lead has been found in at least 1,272 of the 1,684 National Priority List sites identified by the Environmental Protection Agency (EPA).

What is lead?

Lead is a naturally occurring bluish-gray metal found in small amounts in the earth's crust. Lead can be found in all parts of our environment. Much of it comes from human activities including burning fossil fuels, mining, and manufacturing.

Lead has many different uses. It is used in the production of batteries, ammunition, metal products (solder and pipes), and devices to shield X-rays. Because of health concerns, lead from paints and ceramic products, caulking, and pipe solder has been dramatically reduced in recent years. The use of lead as an additive to gasoline was banned in 1996 in the United States.

What happens to lead when it enters the environment?

□ Lead itself does not break down, but lead compounds are changed by sunlight, air, and water.

□ When lead is released to the air, it may travel long distances before settling to the ground.

□ Once lead falls onto soil, it usually sticks to soil particles.

□ Movement of lead from soil into groundwater will depend on the type of lead compound and the characteristics of the soil.

How might I be exposed to lead?

□ Eating food or drinking water that contains lead. Water pipes in some older homes may contain lead solder. Lead can leach out into the water.

□ Spending time in areas where lead-based paints have been used and are deteriorating. Deteriorating lead paint can contribute to lead dust.

❑ Working in a job where lead is used or engaging in certain hobbies in which lead is used, such as making stained glass.

□ Using health-care products or folk remedies that contain lead.

How can lead affect my health?

The effects of lead are the same whether it enters the body through breathing or swallowing. Lead can affect almost every organ and system in your body. The main target for lead toxicity is the nervous system, both in adults and children. Long-term exposure of adults can result in decreased performance in some tests that measure functions of the nervous system. It may also cause weakness in fingers, wrists, or ankles. Lead exposure also causes small increases in blood pressure, particularly in middle-aged and older people and can cause anemia. Exposure to high lead levels can severely damage the brain and kidneys in adults or children and ultimately cause death. In pregnant women, high levels of exposure to lead may cause miscarriage. Highlevel exposure in men can damage the organs responsible for sperm production.

How likely is lead to cause cancer?

We have no conclusive proof that lead causes cancer in humans. Kidney tumors have developed in rats and mice that had been given large doses of some kind of lead compounds. The Department of Health and Human Services

August 2007



LEAD CAS # 7439-92-1

ToxFAQsTM Internet address is http://www.atsdr.cdc.gov/toxfaq.html

(DHHS) has determined that lead and lead compounds are reasonably anticipated to be human carcinogens and the EPA has determined that lead is a probable human carcinogen. The International Agency for Research on Cancer (IARC) has determined that inorganic lead is probably carcinogenic to humans and that there is insufficient information to determine whether organic lead compounds will cause cancer in humans.

How can lead affect children?

Small children can be exposed by eating lead-based paint chips, chewing on objects painted with lead-based paint, or swallowing house dust or soil that contains lead. Children are more vulnerable to lead poisoning than adults. A child who swallows large amounts of lead may develop blood anemia, severe stomachache, muscle weakness, and brain damage. If a child swallows smaller amounts of lead, much less severe effects on blood and brain function may occur. Even at much lower levels of exposure, lead can affect a child's mental and physical growth.

Exposure to lead is more dangerous for young and unborn children. Unborn children can be exposed to lead through their mothers. Harmful effects include premature births, smaller babies, decreased mental ability in the infant, learning difficulties, and reduced growth in young children. These effects are more common if the mother or baby was exposed to high levels of lead. Some of these effects may persist beyond childhood.

How can families reduce the risks of exposure to lead?

Avoid exposure to sources of lead.

□ Do not allow children to chew or mouth surfaces that may have been painted with lead-based paint.

□ If you have a water lead problem, run or flush water that has been standing overnight before drinking or cooking with it.

□ Some types of paints and pigments that are used as make-up or hair coloring contain lead. Keep these kinds of products away from children

□ If your home contains lead-based paint or you live in an area contaminated with lead, wash children's hands and faces

often to remove lead dusts and soil, and regularly clean the house of dust and tracked in soil.

Is there a medical test to determine whether I've been exposed to lead?

A blood test is available to measure the amount of lead in your blood and to estimate the amount of your recent exposure to lead. Blood tests are commonly used to screen children for lead poisoning. Lead in teeth or bones can be measured by X-ray techniques, but these methods are not widely available. Exposure to lead also can be evaluated by measuring erythrocyte protoporphyrin (EP) in blood samples. EP is a part of red blood cells known to increase when the amount of lead in the blood is high. However, the EP level is not sensitive enough to identify children with elevated blood lead levels below about 25 micrograms per deciliter (μ g/dL). These tests usually require special analytical equipment that is not available in a doctor's office. However, your doctor can draw blood samples and send them to appropriate laboratories for analysis.

Has the federal government made recommendations to protect human health?

The Centers for Disease Control and Prevention (CDC) recommends that states test children at ages 1 and 2 years. Children should be tested at ages 3–6 years if they have never been tested for lead, if they receive services from public assistance programs for the poor such as Medicaid or the Supplemental Food Program for Women, Infants, and Children, if they live in a building or frequently visit a house built before 1950; if they visit a home (house or apartment) built before 1978 that has been recently remodeled; and/or if they have a brother, sister, or playmate who has had lead poisoning. CDC considers a blood lead level of 10 μ g/dL to be a level of concern for children.

EPA limits lead in drinking water to 15 µg per liter.

References

Agency for Toxic Substances and Disease Registry (ATSDR). 2007. Toxicological Profile for lead (Update). Atlanta, GA: U.S. Department of Public Health and Human Services, Public Health Service.

Where can I get more information? For more information, contact the Agency for Toxic Substances and Disease Registry, Division of Toxicology and Environmental Medicine, 1600 Clifton Road NE, Mailstop F-32, Atlanta, GA 30333. Phone: 1-800-232-4636, FAX: 770-488-4178. ToxFAQs Internet address via WWW is http://www.atsdr.cdc.gov/toxfaq.html. ATSDR can tell you where to find occupational and environmental health clinics. Their specialists can recognize, evaluate, and treat illnesses resulting from exposure to hazardous substances. You can also contact your community or state health or environmental quality department if you have any more questions or concerns.



Division of Toxicology and Environmental Medicine $ToxFAQs^{\rm TM}$

This fact sheet answers the most frequently asked health questions (FAQs) about manganese. For more information, call the ATSDR Information Center at 1-800-232-4636. This fact sheet is one in a series of summaries about hazardous substances and their health effects. It is important you understand this information because this substance may harm you. The effects of exposure to any hazardous substance depend on the dose, the duration, how you are exposed, personal traits and habits, and whether other chemicals are present.

HIGHLIGHTS: Manganese is a trace element and eating a small amount from food or water is needed to stay healthy. Exposure to excess levels of manganese may occur from breathing air, particularly where manganese is used in manufacturing, and from drinking water and eating food. At high levels, it can cause damage to the brain. Manganese has been found in at least 869 of the 1,669 National Priorities List sites identified by the Environmental Protection Agency (EPA).

What is manganese?

Manganese is a naturally occurring metal that is found in many types of rocks. Pure manganese is silver-colored, but does not occur naturally. It combines with other substances such as oxygen, sulfur, or chlorine. Manganese occurs naturally in most foods and may be added to some foods.

Manganese is used principally in steel production to improve hardness, stiffness, and strength. It may also be used as an additive in gasoline to improve the octane rating of the gas.

What happens to manganese when it enters the environment?

□ Manganese can be released to the air, soil, and water from the manufacture, use, and disposal of manganese-based products.

□ Manganese cannot break down in the environment. It can only change its form or become attached to or separated from particles.

 \Box In water, manganese tends to attach to particles in the water or settle into the sediment.

 \Box The chemical state of manganese and the type of soil determine how fast it moves through the soil and how much is retained in the soil.

□ The manganese-containing gasoline additive may degrade in the environment quickly when exposed to sunlight, releasing manganese.

How might I be exposed to manganese?

□ The primary way you can be exposed to manganese is by eating food or manganese-containing nutritional supplements. Vegetarians who consume foods rich in manganese such as grains, beans and nuts, as well as heavy tea drinkers, may have a higher intake of manganese than the average person.

□ Certain occupations like welding or working in a factory where steel is made may increase your chances of being exposed to high levels of manganese.

□ Manganese is routinely contained in groundwater, drinking water, and soil at low levels. Drinking water containing manganese or swimming or bathing in water containing manganese may expose you to low levels of this chemical.

How can manganese affect my health?

Manganese is an essential nutrient, and eating a small amount of it each day is important to stay healthy.

The most common health problems in workers exposed to high levels of manganese involve the nervous system. These health effects include behavioral changes and other nervous system effects, which include movements that may become slow and clumsy. This combination of symptoms when sufficiently severe is referred to as "manganism". Other less severe nervous system effects such as slowed hand movements have been observed in

MANGANESE CAS # 7439-96-5



September 2008

MANGANESE CAS # 7439-96-5

ToxFAQs[™] Internet address is http://www.atsdr.cdc.gov/toxfaq.html

some workers exposed to lower concentrations in the work place.

Nervous system and reproductive effects have been observed in animals after high oral doses of manganese.

How likely is manganese to cause cancer?

The EPA concluded that existing scientific information cannot determine whether or not excess manganese can cause cancer.

How can manganese affect children?

Studies in children have suggested that extremely high levels of manganese exposure may produce undesirable effects on brain development, including changes in behavior and decreases in the ability to learn and remember. We do not know for certain that these changes were caused by manganese alone. We do not know if these changes are temporary or permanent. We do not know whether children are more sensitive than adults to the effects of manganese, but there is some indication from experiments in laboratory animals that they may be.

Studies of manganese workers have not found increases in birth defects or low birth weight in their offspring. No birth defects were observed in animals exposed to manganese.

How can families reduce the risks of exposure to manganese?

□ Children are not likely to be exposed to harmful amounts of manganese in the diet. However, higher-than-usual amounts of manganese may be absorbed if their diet is low in iron. It is important to provide your child with a wellbalanced diet.

□ Workers exposed to high levels of airborne manganese in certain occupational settings may accumulate manganese dust on their work clothes. Manganese-contaminated work

clothing should be removed before getting into your car or entering your home to help reduce the exposure hazard for yourself and your family.

Is there a medical test to determine whether I've been exposed to manganese?

Several tests are available to measure manganese in blood, urine, hair, or feces. Because manganese is normally present in our body, some is always found in tissues or fluids.

Because excess manganese is usually removed from the body within a few days, past exposures are difficult to measure with common laboratory tests.

Has the federal government made recommendations to protect human health?

The EPA has determined that exposure to manganese in drinking water at concentrations of 1 mg/L for up to 10 days is not expected to cause any adverse effects in a child.

The EPA has established that lifetime exposure to 0.3 mg/L manganese is not expected to cause any adverse effects.

The FDA has determined that the manganese concentration in bottled drinking water should not exceed 0.05 mg/L.

The Occupational Health and Safety Administration (OSHA) has established a ceiling limit (concentration that should not be exceeded at any time during exposure) of 5 mg/m³ for manganese in workplace air.

References

Agency for Toxic Substances and Disease Registry (ATSDR). 2008. Toxicological Profile for Manganese (Draft for Public Comment). Atlanta, GA: U.S. Department of Public Health and Human Services, Public Health Service.

Where can I get more information? For more information, contact the Agency for Toxic Substances and Disease Registry, Division of Toxicology and Environmental Medicine, 1600 Clifton Road NE, Mailstop F-32, Atlanta, GA 30333. Phone: 1-800-232-4636, FAX: 770-488-4178. ToxFAQs Internet address via WWW is http://www.atsdr.cdc.gov/toxfaq.html. ATSDR can tell you where to find occupational and environmental health clinics. Their specialists can recognize, evaluate, and treat illnesses resulting from exposure to hazardous substances. You can also contact your community or state health or environmental quality department if you have any more questions or concerns.



Agency for Toxic Substances and Disease Registry ToxFAQs

This fact sheet answers the most frequently asked health questions (FAQs) about mercury. For more information, call the ATSDR Information Center at 1-888-422-8737. This fact sheet is one in a series of summaries about hazardous substances and their health effects. It's important you understand this information because this substance may harm you. The effects of exposure to any hazardous substance depend on the dose, the duration, how you are exposed, personal traits and habits, and whether other chemicals are present.

HIGHLIGHTS: Exposure to mercury occurs from breathing contaminated air, ingesting contaminated water and food, and having dental and medical treatments. Mercury, at high levels, may damage the brain, kidneys, and developing fetus. This chemical has been found in at least 714 of 1,467 National Priorities List sites identified by the Environmental Protection Agency.

What is mercury?

(Pronounced mūr/kyə-rē)

Mercury is a naturally occurring metal which has several forms. The metallic mercury is a shiny, silver-white, odorless liquid. If heated, it is a colorless, odorless gas.

Mercury combines with other elements, such as chlorine, sulfur, or oxygen, to form inorganic mercury compounds or "salts," which are usually white powders or crystals. Mercury also combines with carbon to make organic mercury compounds. The most common one, methylmercury, is produced mainly by microscopic organisms in the water and soil. More mercury in the environment can increase the amounts of methylmercury that these small organisms make.

Metallic mercury is used to produce chlorine gas and caustic soda, and is also used in thermometers, dental fillings, and batteries. Mercury salts are sometimes used in skin lightening creams and as antiseptic creams and ointments.

What happens to mercury when it enters the environment?

- □ Inorganic mercury (metallic mercury and inorganic mercury compounds) enters the air from mining ore deposits, burning coal and waste, and from manufacturing plants.
- □ It enters the water or soil from natural deposits, disposal of wastes, and volcanic activity.

- □ Methylmercury may be formed in water and soil by small organisms called bacteria.
- □ Methylmercury builds up in the tissues of fish. Larger and older fish tend to have the highest levels of mercury.

How might I be exposed to mercury?

- **□** Eating fish or shellfish contaminated with methylmercury.
- □ Breathing vapors in air from spills, incinerators, and industries that burn mercury-containing fuels.
- □ Release of mercury from dental work and medical treatments.
- Breathing contaminated workplace air or skin contact during use in the workplace (dental, health services, chemical, and other industries that use mercury).
- □ Practicing rituals that include mercury.

How can mercury affect my health?

The nervous system is very sensitive to all forms of mercury. Methylmercury and metallic mercury vapors are more harmful than other forms, because more mercury in these forms reaches the brain. Exposure to high levels of metallic, inorganic, or organic mercury can permanently damage the brain, kidneys, and developing fetus. Effects on brain functioning may result in irritability, shyness, tremors, changes in vision or hearing, and memory problems.

Short-term exposure to high levels of metallic mercury vapors may cause effects including lung damage, nausea,

April 1999



MERCURY CAS # 7439-97-6

ToxFAQs Internet address via WWW is http://www.atsdr.cdc.gov/toxfaq.html

vomiting, diarrhea, increases in blood pressure or heart rate, skin rashes, and eye irritation.

How likely is mercury to cause cancer?

There are inadequate human cancer data available for all forms of mercury. Mercuric chloride has caused increases in several types of tumors in rats and mice, and methylmercury has caused kidney tumors in male mice. The EPA has determined that mercuric chloride and methylmercury are possible human carcinogens.

How can mercury affect children?

Very young children are more sensitive to mercury than adults. Mercury in the mother's body passes to the fetus and may accumulate there. It can also can pass to a nursing infant through breast milk. However, the benefits of breast feeding may be greater than the possible adverse effects of mercury in breast milk.

Mercury's harmful effects that may be passed from the mother to the fetus include brain damage, mental retardation, incoordination, blindness, seizures, and inability to speak. Children poisoned by mercury may develop problems of their nervous and digestive systems, and kidney damage.

How can families reduce the risk of exposure to mercury?

Carefully handle and dispose of products that contain mercury, such as thermometers or fluorescent light bulbs. Do not vacuum up spilled mercury, because it will vaporize and increase exposure. If a large amount of mercury has been spilled, contact your health department. Teach children not to play with shiny, silver liquids.

Properly dispose of older medicines that contain mercury. Keep all mercury-containing medicines away from children. rooms where liquid mercury has been used.

Learn about wildlife and fish advisories in your area from your public health or natural resources department.

Is there a medical test to show whether I've been exposed to mercury?

Tests are available to measure mercury levels in the body. Blood or urine samples are used to test for exposure to metallic mercury and to inorganic forms of mercury. Mercury in whole blood or in scalp hair is measured to determine exposure to methylmercury. Your doctor can take samples and send them to a testing laboratory.

Has the federal government made recommendations to protect human health?

The EPA has set a limit of 2 parts of mercury per billion parts of drinking water (2 ppb).

The Food and Drug Administration (FDA) has set a maximum permissible level of 1 part of methylmercury in a million parts of seafood (1 ppm).

The Occupational Safety and Health Administration (OSHA) has set limits of 0.1 milligram of organic mercury per cubic meter of workplace air (0.1 mg/m³) and 0.05 mg/m³ of metallic mercury vapor for 8-hour shifts and 40-hour work weeks.

References

Agency for Toxic Substances and Disease Registry (ATSDR). 1999. Toxicological profile for mercury. Atlanta, GA: U.S. Department of Health and Human Services, Public Health Service.

Pregnant women and children should keep away from

Where can I get more information? For more information, contact the Agency for Toxic Substances and Disease Registry, Division of Toxicology, 1600 Clifton Road NE, Mailstop F-32, Atlanta, GA 30333. Phone: 1-888-422-8737, FAX: 770-488-4178. ToxFAQs Internet address via WWW is http://www.atsdr.cdc.gov/toxfaq.html ATSDR can tell you where to find occupational and environmental health clinics. Their specialists can recognize, evaluate, and treat illnesses resulting from exposure to hazardous substances. You can also contact your community or state health or environmental quality department if you have any more questions or concerns.





METHYL TERT-BUTYL ETHER (MTBE) CAS # 1634-04-4

Agency for Toxic Substances and Disease Registry ToxFAQs

September 1997

This fact sheet answers the most frequently asked health questions (FAQs) about methyl *tert*-butyl ether (MTBE). For more information, call the ATSDR Information Center at 1-888-422-8737. This fact sheet is one in a series of summaries about hazardous substances and their health effects. This information is important because this substance may harm you. The effects of exposure to any hazardous substance depend on the dose, the duration, how you are exposed, personal traits and habits, and whether other chemicals are present.

HIGHLIGHTS: Methyl *tert*-butyl ether (MTBE) is a flammable liquid which is used as an additive in unleaded gasoline. Drinking or breathing MTBE may cause nausea, nose and throat irritation, and nervous system effects. MTBE has been found in at least 11 of the 1,430 National Priorities List sites identified by the Environmental Protection Agency (EPA).

What is methyl tert-butyl ether?

(Pronounced měth/əl tūr/shē-ĕr/ē byoot/l ē/thər)

Methyl *tert*-butyl ether (MTBE) is a flammable liquid with a distinctive, disagreeable odor. It is made from blending chemicals such as isobutylene and methanol, and has been used since the 1980s as an additive for unleaded gasolines to achieve more efficient burning.

MTBE is also used to dissolve gallstones. Patients treated in this way have MTBE delivered directly to their gall bladders through special tubes that are surgically inserted.

What happens to MTBE when it enters the environment?

- MTBE quickly evaporates from open containers and surface water, so it is commonly found as a vapor in the air.
- □ Small amounts of MTBE may dissolve in water and get into underground water.
- □ It remains in underground water for a long time.

- □ MTBE may stick to particles in water, which will cause it to eventually settle to the bottom sediment.
- □ MTBE may be broken down quickly in the air by sunlight.
- □ MTBE does not build up significantly in plants and animals.

How might I be exposed to MTBE?

- □ Touching the skin or breathing contaminated air while pumping gasoline.
- □ Breathing exhaust fumes while driving a car.
- □ Breathing air near highways or in cities.
- Drinking, swimming, or showering in water that has been contaminated with MTBE.
- □ Receiving MTBE treatment for gallstones.

How can MTBE affect my health?

Breathing small amounts of MTBE for short periods may cause nose and throat irritation. Some people exposed to MTBE while pumping gasoline, driving their cars, or working

U.S. DEPARTMENT OF HEALTH AND HUMAN SERVICES, Public Health Service Agency for Toxic Substances and Disease Registry

METHYL TERT-BUTYL ETHER (MTBE) CAS # 1634-04-4

ToxFAQs Internet address via WWW is http://www.atsdr.cdc.gov/toxfaq.html

in gas stations have reported having headaches, nausea, dizziness, and mental confusion. However, the actual levels of exposure in these cases are unknown. In addition, these symptoms may have been caused by exposure to other chemicals.

There are no data on the effects in people of drinking MTBE. Studies with rats and mice suggest that drinking MTBE may cause gastrointestinal irritation, liver and kidney damage, and nervous system effects.

How likely is MTBE to cause cancer?

There is no evidence that MTBE causes cancer in humans. One study with rats found that breathing high levels of MTBE for long periods may cause kidney cancer. Another study with mice found that breathing high levels of MTBE for long periods may cause liver cancer.

The Department of Health and Human Services (DHHS), the International Agency for Research on Cancer (IARC), and the EPA have not classified MTBE as to its carcinogenicity.

Is there a medical test to show whether I've been exposed to MTBE?

MTBE and its breakdown product, butyl alcohol, can be detected in your breath, blood, or urine for up to 1 or 2 days after exposure. These tests aren't available at most doctors' offices, but can be done at special laboratories that have the right equipment. There is no other test specific to determining MTBE exposure.

Has the federal government made recommendations to protect human health?

The EPA has issued guidelines recommending that, to protect children, drinking water levels of MTBE not exceed 4 milligrams per liter of water (4 mg/L) for an exposure of 1-10 days, and 3 mg/L for longer-term exposures.

The American Conference of Governmental Industrial Hygienists (ACGIH) has recommended an exposure limit of 40 parts of MTBE per million parts of air (40 ppm) for an 8hour workday, 40-hour workweek.

Glossary

Carcinogenicity: Ability to cause cancer.

CAS: Chemical Abstracts Service.

Evaporate: To change into a vapor or gas.

Milligram (mg): One thousandth of a gram.

ppm: Parts per million.

Sediment: Mud and debris that have settled to the bottom of a body of water.

References

This ToxFAQs information is taken from the 1996 Toxicological Profile for Methyl *tert*-Butyl Ether produced by the Agency for Toxic Substances and Disease Registry, Public Health Service, U.S. Department of Health and Human Services, Public Health Service in Atlanta, GA.

Where can I get more information? For more information, contact the Agency for Toxic Substances and Disease Registry, Division of Toxicology, 1600 Clifton Road NE, Mailstop F-32, Atlanta, GA 30333. Phone: 1-888-422-8737, FAX: 770-488-4178. ToxFAQs Internet address via WWW is http://www.atsdr.cdc.gov/toxfaq.html ATSDR can tell you where to find occupational and environmental health clinics. Their specialists can recognize, evaluate, and treat illnesses resulting from exposure to hazardous substances. You can also contact your community or state health or environmental quality department if you have any more questions or concerns.





NAPHTHALENE 1-METHYLNAPHTHALENE CAS # 91-20-3 CAS # 90-12-0

2-METHYLNAPHTHALENE CAS # 91-57-6

Division of Toxicology ToxFAQsTM

August 2005

This fact sheet answers the most frequently asked health questions (FAQs) about naphthalene, 1-methylnaphthalene, and 2-methylnaphthalene. For more information, call the ATSDR Information Center at 1-888-422-8737. This fact sheet is one in a series of summaries about hazardous substances and their health effects. It is important you understand this information because these substances may harm you. The effects of exposure to any hazardous substance depend on the dose, the duration, how you are exposed, personal traits and habits, and whether other chemicals are present.

HIGHLIGHTS: Exposure to naphthalene, 1-methylnaphthalene, or 2methylnaphthalene happens mostly from breathing air contaminated from the burning of wood, tobacco, or fossil fuels, industrial discharges, or moth repellents. Exposure to large amounts of naphthalene may damage or destroy some of your red blood cells. Naphthalene has caused cancer in animals. Naphthalene, 1-methylnaphthalene, and 2-methylnaphthalene have been found in at least 687, 36, and 412, respectively, of the 1,662 National Priority List sites identified by the Environmental Protection Agency (EPA).

What are naphthalene, 1-methylnaphthalene, and 2-methylnaphthalene?

Naphthalene is a white solid that evaporates easily. Fuels such as petroleum and coal contain naphthalene. It is also called white tar, and tar camphor, and has been used in mothballs and moth flakes. Burning tobacco or wood produces naphthalene. It has a strong, but not unpleasant smell. The major commercial use of naphthalene is in the manufacture of polyvinyl chloride (PVC) plastics. Its major consumer use is in moth repellents and toilet deodorant blocks.

1-Methylnaphthalene and 2-methylnaphthalene are naphthalenerelated compounds. 1-Methylnaphthalene is a clear liquid and 2methylnaphthalene is a solid; both can be smelled in air and in water at very low concentrations.

1-Methylnaphthalene and 2-methylnaphthalene are used to make other chemicals such as dyes and resins. 2-Methylnaphthalene is also used to make vitamin K.

What happens to naphthalene,

1-methylnaphthalene, and 2-methylnaphthalene when they enter the environment?

□ Naphthalene enters the environment from industrial and domestic sources, and from accidental spills.

□ Naphthalene can dissolve in water to a limited degree and may be present in drinking water from wells close to hazardous waste sites and landfills.

□ Naphthalene can become weakly attached to soil or pass through soil into underground water.

 \Box In air, moisture and sunlight break it down within 1 day. In water, bacteria break it down or it evaporates into the air.

□ Naphthalene does not accumulate in the flesh of animals or fish that you might eat.

□ 1-Methylnaphthalene and 2-methylnaphthalene are expected to act like naphthalene in air, water, or soil because they have similar chemical and physical properties.

How might I be exposed to naphthalene, 1-methylnaphthalene, and 2-methylnaphthalene?

□ Breathing low levels in outdoor air.

□ Breathing air contaminated from industrial discharges or smoke from burning wood, tobacco, or fossil fuels.

Using or making moth repellents, coal tar products, dyes or inks could expose you to these chemicals in the air.

Drinking water from contaminated wells.

D Touching fabrics that are treated with moth repellents containing naphthalene.

Exposure to naphthalene, 1-methylnaphthalene and

2-methylnaphthalene from eating foods or drinking beverages is unlikely.

How can naphthalene, 1-methylnaphthalene, and 2-methylnaphthalene affect my health?

Exposure to large amounts of naphthalene may damage or destroy some of your red blood cells. This could cause you to have too few red blood cells until your body replaces the destroyed cells. This condition is called hemolytic anemia. Some symptoms of hemolytic anemia are fatigue, lack of appetite, restlessness, and pale skin. Exposure to large amounts of naphthalene may also cause nausea, vomiting, diarrhea, blood in the urine, and a yellow color to the skin. Animals sometimes develop cloudiness in their eyes after swallowing high amounts of naphthalene. It is not clear whether this also develops in people. Rats and mice that breathed naphthalene vapors daily for a lifetime developed irritation and inflammation of their nose and lungs. It is unclear if naphthalene

Page 2

NAPHTHALENE CAS # 91-20-3

1-METHYLNAPHTHALENE CAS # 90-12-0 2-METHYLNAPHTHALENE CAS # 91-57-6

ToxFAQsTM Internet address is http://www.atsdr.cdc.gov/toxfaq.html

causes reproductive effects in animals; most evidence says it does not.

There are no studies of humans exposed to 1-methylnaphthalene or 2-methylnaphthalene.

Mice fed food containing 1-methylnaphthalene and 2-

methylnaphthalene for most of their lives had part of their lungs filled with an abnormal material.

How likely are naphthalene, 1-methylnaphthalene, or 2-methylnaphthalene to cause cancer?

There is no direct evidence in humans that naphthalene, 1methylnaphthalene, or 2-methylnaphthalene cause cancer. However, cancer from naphthalene exposure has been seen in animal studies. Some female mice that breathed naphthalene vapors daily for a lifetime developed lung tumors. Some male and female rats exposed to naphthalene in a similar manner also developed nose tumors.

Based on the results from animal studies, the Department of Health and Humans Services (DHHS) concluded that naphthalene is reasonably anticipated to be a human carcinogen. The International Agency for Research on Cancer (IARC) concluded that naphthalene is possibly carcinogenic to humans. The EPA determined that naphthalene is a possible human carcinogen (Group C) and that the data are inadequate to assess the human carcinogenic potential of 2-methylnaphthalene.

How can naphthalene, 1-methylnaphthalene, or 2-methylnaphthalene affect children?

Hospitals have reported many cases of hemolytic anemia in children, including newborns and infants, who either ate naphthalene mothballs or deodorants cakes or who were in close contact with clothing or blankets stored in naphthalene mothballs. Naphthalene can move from a pregnant woman's blood to the unborn baby's blood. Naphthalene has been detected in some samples of breast milk from the general U.S. population, but not at levels that are expected to be of concern.

There is no information on whether naphthalene has affected development in humans. No developmental abnormalities were observed in the offspring from rats, mice, and rabbits fed naphthalene during pregnancy.

We do not have any information on possible health effects of 1methylnaphthalene or 2-methylnaphthalene on children.

How can families reduce the risks of exposure to naphthalene, 1-methylnaphthalene, and 2-methylnaphthalene?

□ Families can reduce the risks of exposure to naphthalene, 1-methylnaphthalene, and 2-methylnaphthalene by avoiding smoking tobacco, generating smoke during cooking, or using fireplaces or heating appliances in the their homes.

□ If families use naphthalene-containing moth repellents, the material should be enclosed in containers that prevent vapors from escaping, and kept out of the reach from children.

□ Blankets and clothing stored with naphthalene moth repellents should be aired outdoors to remove naphthalene odors and washed before they are used.

□ Families should inform themselves of the contents of air deodorizers that are used in their homes and refrain from using deodorizers with naphthalene.

Is there a medical test to determine whether I've been exposed to naphthalene, 1-methylnaphthalene, and 2-methylnaphthalene?

Tests are available that measure levels of these chemicals and their breakdown products in samples of urine, feces, blood, maternal milk, or body fat. These tests are not routinely available in a doctor's office because they require special equipment, but samples can be sent to special testing laboratories. These tests cannot determine exactly how much naphthalene, 1-methylnaphthalene, or 2methylnaphthalene you were exposed to or predict whether harmful effects will occur. If the samples are collected within a day or two of exposure, then the tests can show if you were exposed to a large or small amount of naphthalene, 1-methylnaphthalene, or 2methylnaphthalene.

Has the federal government made recommendations to protect human health?

The EPA recommends that children not drink water with over 0.5 parts per million (0.5 ppm) naphthalene for more than 10 days or over 0.4 ppm for any longer than 7 years. Adults should not drink water with more than 1 ppm for more than 7 years. For water consumed over a lifetime (70 years), the EPA suggests that it contain no more than 0.1 ppm naphthalene.

The Occupational Safety and Health Administration (OSHA) set a limit of 10 ppm for the level of naphthalene in workplace air during an 8-hour workday, 40-hour workweek. The National Institute for Occupational Safety and Health (NIOSH) considers more than 500 ppm of naphthalene in air to be immediately dangerous to life or health. This is the exposure level of a chemical that is likely to impair a worker's ability to leave a contaminate area and therefore, results in permanent health problems or death.

References

Agency for Toxic Substances and Disease Registry (ATSDR). 2005. Toxicological Profile for Naphthalene, 1-Methylnaphthalene, and 2-Methylnaphthalene (Update). Atlanta, GA: U.S. Department of Health and Human Services, Public Health Service.

Where can I get more information? For more information, contact the Agency for Toxic Substances and Disease Registry, Division of Toxicology, 1600 Clifton Road NE, Mailstop F-32, Atlanta, GA 30333. Phone: 1-888-422-8737, FAX: 770-488-4178. ToxFAQs Internet address via WWW is http://www.atsdr.cdc.gov/toxfaq.html. ATSDR can tell you where to find occupational and environmental health clinics. Their specialists can recognize, evaluate, and treat illnesses resulting from exposure to hazardous substances. You can also contact your community or state health or environmental quality department if you have any more questions or concerns.



Agency for Toxic Substances and Disease Registry ToxFAQs

This fact sheet answers the most frequently asked health questions (FAQs) about nickel. For more information, call the ATSDR Information Center at 1-888-422-8737. This fact sheet is one in a series of summaries about hazardous substances and their health effects. This information is important because this substance may harm you. The effects of exposure to any hazardous substance depend on the dose, the duration, how you are exposed, personal traits and habits, and whether other chemicals are present.

HIGHLIGHTS: Nickel is a hard, silvery-white metal used to make stainless steel and other metal alloys. Skin effects are the most common effects in people who are sensitive to nickel. Workers who breathed very large amounts of nickel compounds have developed lung and nasal sinus cancers. Nickel has been found in at least 709 of the 1,430 National Priorities List sites identified by the Environmental Protection Agency (EPA).

What is nickel?

(Pronounced nĭk/əl)

Nickel is a very abundant element. In the environment, it is found primarily combined with oxygen (oxides) or sulfur (sulfides). It is found in all soils and is emitted from volcanos.

Pure nickel is a hard, silvery-white metal that is combined with other metals to form mixtures called alloys. Some of the metals that nickel can be alloyed with are iron, copper, chromium, and zinc. These alloys are used in the making of metal coins and jewelry and in industry for making metal items.

Nickel compounds are also used for nickel plating, to color ceramics, to make some batteries, and as substances known as catalysts that increase the rate of chemical reactions. Nickel and its compounds have no characteristic odor or taste.

What happens to nickel when it enters the environment?

- □ Small nickel particles in the air settle to the ground or are taken out of the air in rain.
- Much of the nickel in the environment is found with soil and sediments because nickel attaches to particles that contain iron or manganese, which are often present in soil and sediments.

□ Nickel does not appear to collect in fish, plants, or animals used for food.

How might I be exposed to nickel?

- □ By breathing air or smoking tobacco containing nickel.
- □ By eating food containing nickel, which is the major source of exposure for most people.
- □ By drinking water which contains small amounts of nickel.
- □ By handling coins and touching other metals containing nickel, such as jewelry.

How can nickel affect my health?

Nickel is required to maintain health in animals. A small amount of nickel is probably essential for humans, although a lack of nickel has not been found to affect the health of humans.

The most common adverse health effect of nickel in humans is an allergic reaction. People can become sensitive to nickel when jewelry or other things containing it are in direct contact with the skin. Once a person is sensitized to nickel, further contact with it will produce a reaction. The most common reaction is a skin rash at the site of contact.

Less frequently, some people who are sensitive to nickel

NICKEL CAS # 7440-02-0

September 1997

NICKEL CAS # 7440-02-0

ToxFAQs Internet address via WWW is http://www.atsdr.cdc.gov/toxfaq.html

have asthma attacks following exposure to nickel. People who are sensitive to nickel have reactions when it is in contact with the skin, and some sensitized persons react when they eat nickel in food, drink it in water, or breathe dust containing it.

Lung effects, including chronic bronchitis and reduced lung function, have been observed in workers who breathed large amounts of nickel. Current levels of nickel in workplace air are much lower than in the past, and today few workers show symptoms of nickel exposure.

People who are not sensitive to it must eat very large amounts of nickel to show adverse health effects. Workers who accidently drank water containing very high levels of nickel (100,000 times more than in normal drinking water) had stomachaches and effects on their blood and kidneys.

Animal studies show that breathing high levels of nickel compounds may result in inflammation of the respiratory tract. Eating or drinking large amounts of nickel has been reported to cause lung disease in dogs and rats and to affect the stomach, blood, liver, kidneys, immune system, and reproduction and development in rats and mice.

How likely is nickel to cause cancer?

The Department of Health and Human Services (DHHS) has determined that nickel and certain nickel compounds may reasonably be anticipated to be carcinogens. Cancers of the lung and nasal sinus have resulted when workers breathed dust containing high levels of nickel compounds while working in nickel refineries or nickel processing plants.

When rats and mice breathed nickel compounds for a lifetime, nickel compounds that were hard to dissolve caused cancer, while a soluble nickel compound did not cause cancer.

Is there a medical test to show whether I've been exposed to nickel?

Measurements of the amount of nickel in your blood, feces, and urine can be used to estimate your exposure to nickel. These measurements are most useful if the type of nickel compound you have been exposed to is known. However, these tests cannot predict whether you will experience any health effects.

Has the federal government made recommendations to protect human health?

The EPA recommends that children drink water containing no more than 0.04 milligrams of nickel per liter of water (0.04 mg/L) for 1-10 days of exposure.

The Occupational Safety and Health Administration (OSHA) has set an occupational exposure limit of 1 milligram of nickel per cubic meter of air (l mg/m³) for an 8-hour work-day, 40-hour workweek.

Glossary

Carcinogen: A substance with the ability to cause cancer.

CAS: Chemical Abstracts Service.

Milligram (mg): One thousandth of a gram.

Sediments: Mud and debris that have settled to the bottom of a body of water.

Soluble: Dissolves in water.

References

This ToxFAQs information is taken from the 1997 Toxicological Profile for Nickel (update) produced by the Agency for Toxic Substances and Disease Registry, Public Health Service, U.S. Department of Health and Human Services, Public Health Service in Atlanta, GA.

Where can I get more information? For more information, contact the Agency for Toxic Substances and Disease Registry, Division of Toxicology, 1600 Clifton Road NE, Mailstop F-32, Atlanta, GA 30333. Phone: 1-888-422-8737, FAX: 770-488-4178. ToxFAQs Internet address via WWW is http://www.atsdr.cdc.gov/toxfaq.html ATSDR can tell you where to find occupational and environmental health clinics. Their specialists can recognize, evaluate, and treat illnesses resulting from exposure to hazardous substances. You can also contact your community or state health or environmental quality department if you have any more questions or concerns.





POLYCYCLIC AROMATIC HYDROCARBONS (PAHs)

Agency for Toxic Substances and Disease Registry ToxFAQs

September 1996

This fact sheet answers the most frequently asked health questions (FAQs) about polycyclic aromatic hydrocarbons (PAHs). For more information, call the ATSDR Information Center at 1-888-422-8737. This fact sheet is one in a series of summaries about hazardous substances and their health effects. This information is important because this substance may harm you. The effects of exposure to any hazardous substance depend on the dose, the duration, how you are exposed, personal traits and habits, and whether other chemicals are present.

SUMMARY: Exposure to polycyclic aromatic hydrocarbons usually occurs by breathing air contaminated by wild fires or coal tar, or by eating foods that have been grilled. PAHs have been found in at least 600 of the 1,430 National Priorities List sites identified by the Environmental Protection Agency (EPA).

What are polycyclic aromatic hydrocarbons?

(Pronounced pŏl'ĭ-sī'klĭk ăr'ə-măt'ĭk hī'drəkar'bənz)

Polycyclic aromatic hydrocarbons (PAHs) are a group of over 100 different chemicals that are formed during the incomplete burning of coal, oil and gas, garbage, or other organic substances like tobacco or charbroiled meat. PAHs are usually found as a mixture containing two or more of these compounds, such as soot.

Some PAHs are manufactured. These pure PAHs usually exist as colorless, white, or pale yellow-green solids. PAHs are found in coal tar, crude oil, creosote, and roofing tar, but a few are used in medicines or to make dyes, plastics, and pesticides.

What happens to PAHs when they enter the environment?

- □ PAHs enter the air mostly as releases from volcanoes, forest fires, burning coal, and automobile exhaust.
- □ PAHs can occur in air attached to dust particles.
- □ Some PAH particles can readily evaporate into the air from soil or surface waters.
- □ PAHs can break down by reacting with sunlight and other chemicals in the air, over a period of days to weeks.

- □ PAHs enter water through discharges from industrial and wastewater treatment plants.
- □ Most PAHs do not dissolve easily in water. They stick to solid particles and settle to the bottoms of lakes or rivers.
- □ Microorganisms can break down PAHs in soil or water after a period of weeks to months.
- □ In soils, PAHs are most likely to stick tightly to particles; certain PAHs move through soil to contaminate underground water.
- □ PAH contents of plants and animals may be much higher than PAH contents of soil or water in which they live.

How might I be exposed to PAHs?

- Breathing air containing PAHs in the workplace of coking, coal-tar, and asphalt production plants; smokehouses; and municipal trash incineration facilities.
- Breathing air containing PAHs from cigarette smoke, wood smoke, vehicle exhausts, asphalt roads, or agricultural burn smoke.
- Coming in contact with air, water, or soil near hazardous waste sites.
- □ Eating grilled or charred meats; contaminated cereals, flour, bread, vegetables, fruits, meats; and processed or pickled foods.
- Drinking contaminated water or cow's milk.

U.S. DEPARTMENT OF HEALTH AND HUMAN SERVICES, Public Health Service Agency for Toxic Substances and Disease Registry

POLYCYCLIC AROMATIC HYDROCARBONS (PAHs)

ToxFAQs Internet address via WWW is http://www.atsdr.cdc.gov/toxfaq.html

Nursing infants of mothers living near hazardous waste sites may be exposed to PAHs through their mother's milk.

How can PAHs affect my health?

Mice that were fed high levels of one PAH during pregnancy had difficulty reproducing and so did their offspring. These offspring also had higher rates of birth defects and lower body weights. It is not known whether these effects occur in people.

Animal studies have also shown that PAHs can cause harmful effects on the skin, body fluids, and ability to fight disease after both short- and long-term exposure. But these effects have not been seen in people.

How likely are PAHs to cause cancer?

The Department of Health and Human Services (DHHS) has determined that some PAHs may reasonably be expected to be carcinogens.

Some people who have breathed or touched mixtures of PAHs and other chemicals for long periods of time have developed cancer. Some PAHs have caused cancer in laboratory animals when they breathed air containing them (lung cancer), ingested them in food (stomach cancer), or had them applied to their skin (skin cancer).

Is there a medical test to show whether I've been exposed to PAHs?

In the body, PAHs are changed into chemicals that can attach to substances within the body. There are special tests that can detect PAHs attached to these substances in body tissues or blood. However, these tests cannot tell whether any health effects will occur or find out the extent or source of your exposure to the PAHs. The tests aren't usually available in your doctor's office because special equipment is needed to conduct them.

Has the federal government made recommendations to protect human health?

The Occupational Safety and Health Administration (OSHA) has set a limit of 0.2 milligrams of PAHs per cubic meter of air (0.2 mg/m³). The OSHA Permissible Exposure Limit (PEL) for mineral oil mist that contains PAHs is 5 mg/m³ averaged over an 8-hour exposure period.

The National Institute for Occupational Safety and Health (NIOSH) recommends that the average workplace air levels for coal tar products not exceed 0.1 mg/m^3 for a 10-hour workday, within a 40-hour workweek. There are other limits for workplace exposure for things that contain PAHs, such as coal, coal tar, and mineral oil.

Glossary

Carcinogen: A substance that can cause cancer.

Ingest: Take food or drink into your body.

References

Agency for Toxic Substances and Disease Registry (ATSDR). 1995. Toxicological profile for polycyclic aromatic hydrocarbons. Atlanta, GA: U.S. Department of Health and Human Services, Public Health Service.

Where can I get more information? For more information, contact the Agency for Toxic Substances and Disease Registry, Division of Toxicology, 1600 Clifton Road NE, Mailstop E-29, Atlanta, GA 30333. Phone: 1-888-422-8737, FAX: 404-498-0093. ToxFAQs Internet address via WWW is http://www.atsdr.cdc.gov/toxfaq.html ATSDR can tell you where to find occupational and environmental health clinics. Their specialists can recognize, evaluate, and treat illnesses resulting from exposure to hazardous substances. You can also contact your community or state health or environmental quality department if you have any more questions or concerns.



Agency for Toxic Substances and Disease Registry ToxFAQs

This fact sheet answers the most frequently asked health questions (FAQs) about silver. For more information, call the ATSDR Information Center at 1-888-422-8737. This fact sheet is one in a series of summaries about hazardous substances and their health effects. It's important you understand this information because this substance may harm you. The effects of exposure to any hazardous substance depend on the dose, the duration, how you are exposed, personal traits and habits, and whether other chemicals are present.

HIGHLIGHTS: Silver is an element found naturally in the environment. At very high levels, it may cause argyria, a blue-gray discoloration of the skin and other organs. This chemical has been found in at least 27 of the 1,177 National Priorities List sites identified by the Environmental Protection Agency (EPA).

What is silver?

(Pronounced sĭl/vər)

Silver is a naturally occurring element. It is found in the environment combined with other elements such as sulfide, chloride, and nitrate. Pure silver is "silver" colored, but silver nitrate and silver chloride are powdery white and silver sulfide and silver oxide are dark-gray to black. Silver is often found as a by-product during the retrieval of copper, lead, zinc, and gold ores.

Silver is used to make jewelry, silverware, electronic equipment, and dental fillings. It is also used to make photographs, in brazing alloys and solders, to disinfect drinking water and water in swimming pools, and as an antibacterial agent. Silver has also been used in lozenges and chewing gum to help people stop smoking.

What happens to silver when is enters the environment?

- □ Silver may be released into the air and water through natural processes such as the weathering of rocks.
- Human activities such as the processing of ores, cement manufacture, and the burning of fossil fuel may release silver into the air.

- □ It may be released into water from photographic processing.
- **Rain** may wash silver out of soil into the groundwater.
- Silver does not appear to concentrate to a significant extent in aquatic animals.

How might I be exposed to silver?

- Breathing low levels in air.
- Swallowing it in food or drinking water.
- Carrying out activities such as jewelry-making, soldering, and photography.
- Using anti-smoking lozenges or other medicines containing it.

How can silver affect my health?

Exposure to high levels of silver for a long period of time may result in a condition called arygria, a blue-gray discoloration of the skin and other body tissues. Lower-level exposures to silver may also cause silver to be deposited in the skin and other parts of the body; however, this is not known to be harmful. Argyria is a permanent effect, but it appears to be a cosmetic problem that may not be otherwise harmful to health.

July 1999



SILVER

CAS # 7440-22-4

ToxFAQs Internet home page via WWW is http://www.atsdr.cdc.gov/toxfaq.html

Exposure to high levels of silver in the air has resulted in breathing problems, lung and throat irritation, and stomach pains. Skin contact with silver can cause mild allergic reactions such as rash, swelling, and inflammation in some people.

Animal studies have shown that swallowing silver results in the deposit of silver in the skin. One study in mice found that the animals exposed to silver in drinking water were less active than unexposed animals.

No studies are available on whether silver affects reproduction or causes developmental problems in people.

How likely is silver to cause cancer?

No studies are available on whether silver may cause cancer in people. The only available animal studies showed both positive and negative results when silver was implanted under the skin.

The EPA has determined that silver is not classifiable as to human carcinogenicity.

Is there a medical test to show whether I've been exposed to silver?

Silver can be measured in the blood, urine, feces, and body tissues of exposed people. Silver builds up in the body, and the best way to learn if past exposure has occurred is to look for silver in samples of skin. Tests for silver are not commonly done at a doctor's office because they require special equipment. Although doctors can find out if a person has been exposed to silver by doing these tests, they cannot tell whether any health effects will occur.

Has the federal government made recommendations to protect human health?

drinking water not exceed 0.10 milligrams per liter of water (0.10 mg/L) because of the skin discoloration that may occur.

The EPA requires that spills or accidental releases of 1,000 pounds or more of silver be reported to the EPA.

The Occupational Safety and Health Administration (OSHA) limits silver in workplace air to 0.01 milligrams per cubic meter (0.01 mg/m³) for an 8-hour workday, 40-hour workweek. The National Institute of Occupational Safety and Health (NIOSH) also recommends that workplace air contain no more that 0.01 mg/m³ silver.

The American Conference of Governmental Industrial Hygienists (ACGIH) recommends that workplace air contain no more than 0.1 mg/m³ silver metal and 0.01 mg/m³ soluble silver compounds.

The federal recommendations have been updated as of July 1999.

Glossary

Carcinogenicity: Ability to cause cancer.

CAS: Chemcial Abstracts Service.

Milligram (mg): One thousandth of a gram.

National Priorities List: A list of the nation's worst hazardous waste sites.

Soluble: Capable of being dissolved in water.

References

Agency for Toxic Substances and Disease Registry (ATSDR). 1990. Toxicological profile for silver. Atlanta, GA: U.S. Department of Health and Human Services, Public Health Service.

The EPA recommends that the concentration of silver in

Where can I get more information? For more information, contact the Agency for Toxic Substances and Disease Registry, Division of Toxicology, 1600 Clifton Road NE, Mailstop F-32, Atlanta, GA 30333. Phone:1-888-422-8737, FAX: 770-488-4178. ToxFAQs Internet address via WWW is http://www.atsdr.cdc.gov/toxfaq.html ATSDR can tell you where to find occupational and environmental health clinics. Their specialists can recognize, evaluate, and treat illnesses resulting from exposure to hazardous substances. You can also contact your community or state health or environmental quality department if you have any more questions or concerns.



Agency for Toxic Substances and Disease Registry ToxFAQs

This fact sheet answers the most frequently asked health questions (FAQs) about thallium. For more information, call the ATSDR Information Center at 1-888-422-8737. This fact sheet is one in a series of summaries about hazardous substances and their health effects. This information is important because this substance may harm you. The effects of exposure to any hazardous substance depend on the dose, the duration, how you are exposed, personal traits and habits, and whether other chemicals are present.

SUMMARY: Exposure to thallium occurs mainly from eating food. Exposure to higher levels of thallium may occur in the workplace. Breathing high levels of thallium may result in effects on the nervous system, while ingesting high levels of it results in vomiting, diarrhea, temporary hair loss, and other effects. This chemical has been found in at least 210 of 1,416 National Priorities List sites identified by the Environmental Protection Agency.

What is thallium?

(Pronounced thăl/ē-əm)

Pure thallium is a bluish-white metal that is found in trace amounts in the earth's crust. In the past, thallium was obtained as a by-product from smelting other metals; however, it has not been produced in the United States since 1984. Currently, all the thallium is obtained from imports and from thallium reserves.

In its pure form, thallium is odorless and tasteless. It can also be found combined with other substances such as bromine, chlorine, fluorine, and iodine. When it's combined, it appears colorless-to-white or yellow.

Thallium is used mostly in manufacturing electronic devices, switches, and closures, primarily for the semiconductor industry. It also has limited use in the manufacture of special glass and for certain medical procedures.

What happens to thallium when it enters the environment?

- □ Thallium enters the environment primarily from coalburning and smelting, in which it is a trace contaminant of the raw materials.
- □ It stays in the air, water, and soil for a long time and is not broken down.

- □ Some thallium compounds are removed from the atmosphere in rain and snow.
- □ It's absorbed by plants and enters the food chain.
- □ It builds up in fish and shellfish.

How might I be exposed to thallium?

- □ Eating food contaminated with thallium may be a major source of exposure for most people.
- □ Breathing workplace air in industries that use thallium
- □ Smoking cigarettes.
- □ Living near hazardous waste sites containing thallium (may result in higher than normal exposures).
- □ Touching or, for children, eating soil contaminated with thallium.
- □ Breathing low levels in air and water.

How can thallium affect my health?

Exposure to high levels of thallium can result in harmful health effects. A study on workers exposed on the job over several years reported nervous system effects, such as numbness of fingers and toes, from breathing thallium.

Studies in people who ingested large amounts of thallium over a short time have reported vomiting, diarrhea, temporary hair loss, and effects on the nervous system, lungs, heart, liver,

September 1995

THALLIUM

CAS # 7440-28-0



THALLIUM CAS # 7440-28-0

ToxFAQs Internet address via WWW is http://www.atsdr.cdc.gov/toxfaq.html

and kidneys. It has caused death. It is not known what the effects are from ingesting low levels of thallium over a long time.

Birth defects were not reported in the children of mothers exposed to low levels from eating vegetables and fruits contaminated with thallium. Studies in rats, however, exposed to high levels of thallium, showed adverse developmental effects.

It is not known if breathing or ingesting thallium affects human reproduction. Studies showed that rats that ingested thallium for several weeks had some adverse reproductive effects. Animal data suggest that the male reproductive system may be susceptible to damage by low levels of thallium.

There is no information available on the health effects of skin contact with thallium in people or animals.

How likely is thallium to cause cancer?

The Department of Health and Human Services, the International Agency for Research on Cancer, and the Environmental Protection Agency (EPA) have not classified thallium as to its human carcinogenicity.

No studies are available in people or animals on the carcinogenic effects of breathing, ingesting, or touching thallium.

Is there a medical test to show whether I've been exposed to thallium?

There are medical tests available to measure levels of thallium in urine and hair. In addition, thallium can also be measured in blood; however, this is not a good indicator of exposure since thallium only stays in blood a very short time. These tests require special equipment that is not usually available in most doctor's offices. In addition, these tests cannot determine if adverse health effects will occur from the exposure to thallium.

Has the federal government made recommendations to protect human health?

The EPA requires that discharges or accidental spills into the environment of 1,000 pounds or more of thallium be reported.

The Occupational Safety and Health Administration (OSHA) has set an exposure limit of 0.1 milligrams per cubic meter (0.1 mg/m³) for thallium in workplace air. The American Conference of Governmental Industrial Hygienists (ACGIH) has established the same guidelines as OSHA for the workplace.

The National Institute for Occupational Safety and Health (NIOSH) has recommended that 15 mg/m³ of thallium be considered immediately dangerous to life and health. This is the exposure level of a chemical that is likely to cause permanent health problems or death.

Glossary

Carcinogenicity: Ability to cause cancer. Ingesting: Taking food or drink into your body. Milligram (mg): One thousandth of a gram.

References

Agency for Toxic Substances and Disease Registry (ATSDR). 1992. Toxicological profile for thallium. Atlanta, GA: U.S. Department of Health and Human Services, Public Health Service.

Where can I get more information? For more information, contact the Agency for Toxic Substances and Disease Registry, Division of Toxicology, 1600 Clifton Road NE, Mailstop F-32, Atlanta, GA 30333. Phone: 1-888-422-8737, FAX: 770-488-4178. ToxFAQs Internet address via WWW is http://www.atsdr.cdc.gov/toxfaq.html ATSDR can tell you where to find occupational and environmental health clinics. Their specialists can recognize, evaluate, and treat illnesses resulting from exposure to hazardous substances. You can also contact your community or state health or environmental quality department if you have any more questions or concerns.





Division of Toxicology ToxFAQsTM

This fact sheet answers the most frequently asked health questions (FAOs) about toluene. For more information, call the ATSDR Information Center at 1-888-422-8737. This fact sheet is one in a series of summaries about hazardous substances and their health effects. It's important you understand this information because this substance may harm you. The effects of exposure to any hazardous substance depend on the dose, the duration, how you are exposed, personal traits and habits, and whether other chemicals are present.

HIGHLIGHTS: Exposure to toluene occurs from breathing contaminated workplace air, in automobile exhaust, some consumer products paints, paint thinners, fingernail polish, lacquers, and adhesives. Toluene affects the nervous system. Toluene has been found at 959 of the 1,591 National Priority List sites identified by the Environmental Protection Agency

What is toluene?

Toluene is a clear, colorless liquid with a distinctive smell. Toluene occurs naturally in crude oil and in the tolu tree. It is also produced in the process of making gasoline and other fuels from crude oil and making coke from coal.

Toluene is used in making paints, paint thinners, fingernail polish, lacquers, adhesives, and rubber and in some printing and leather tanning processes.

What happens to toluene when it enters the environment?

□ Toluene enters the environment when you use materials that contain it. It can also enter surface water and groundwater from spills of solvents and petrolieum products as well as from leasking underground storage tanks at gasoline stations and other facilities.

U When toluene-containing products are placed in landfills or waste disposal sites, the toluene can enter the soil or water near the waste site.

□ Toluene does not usually stay in the environment long.

□ Toluene does not concentrate or buildup to high levels in animals.

How might I be exposed to toluene?

Breathing contaminated workplace air or automobile exhaust.

U Working with gasoline, kerosene, heating oil, paints, and lacquers.

Drinking contaminated well-water.

Living near uncontrolled hazardous waste sites containing toluene products.

How can toluene affect my health?

Toluene may affect the nervous system. Low to moderate levles can cause tiredness, confusion, weakness, drunkentype actions, memory loss, nausea, loss of appetite, and

February 2001

TOLUENE

CAS # 108-88-3

AGENCY FOR TOXIC SUBSTANCES



TOLUENE CAS # 108-88-3

ToxFAQs[™] Internet address is http://www.atsdr.cdc.gov/toxfaq.html

hearing and color vision loss. These symptoms usually disappear when exposure is stopped.

Inhaling High levels of toluene in a short time can make you feel light-headed, dizzy, or sleepy. It can also cause unconsciousness, and even death.

High levels of toluene may affect your kidneys.

How likely is toluene to cause cancer?

Studies in humans and animals generally indicate that toluene does not cause cancer.

The EPA has determined that the carcinogenicity of toluene can not be classified.

How can toluene affect children?

It is likely that health effects seen in children exposed to toluene will be similar to the effects seen in adults. Some studies in animals suggest that babies may be more sensitive than adults.

Breathing very high levels of toluene during pregnancy can result in children with birth defects and retard mental abilities, and growth. We do not know if toluene harms the unborn child if the mother is exposed to low levels of toluene during pregnancy.

How can families reduce the risk of exposure to toluene?

Use toluene-containing products in well-ventilated areas.

□ When not in use, toluene-containing products should be tightly covered to prevent evaporation into the air.

Is there a medical test to show whether I've been exposed to toluene?

There are tests to measure the level of toluene or its breakdown products in exhaled air, urine, and blood. To determine if you have been exposed to toluene, your urine or blood must be checked within 12 hours of exposure. Several other chemicals are also changed into the same breakdown products as toluene, so some of these tests are not specific for toluene.

Has the federal government made recommendations to protect human health?

EPA has set a limit of 1 milligram per liter of drinking water (1 mg/L).

Discharges, releases, or spills of more than 1,000 pounds of toluene must be reported to the National Response Center.

The Occupational Safety and Health Administration has set a limit of 200 parts toluene per million of workplace air (200 ppm).

References

Agency for Toxic Substances and Disease Registry (ATSDR). 2000. Toxicological Profile for Toluene. Atlanta, GA: U.S. Department of Health and Human Services, Public Health Service.

Where can I get more information? For more information, contact the Agency for Toxic Substances and Disease Registry, Division of Toxicology, 1600 Clifton Road NE, Mailstop F-32, Atlanta, GA 30333. Phone: 1-888-422-8737, FAX: 770-488-4178. ToxFAQsTM Internet address is http://www.atsdr.cdc.gov/toxfaq.html . ATSDR can tell you where to find occupational and environmental health clinics. Their specialists can recognize, evaluate, and treat illnesses resulting from exposure to hazardous substances. You can also contact your community or state health or environmental quality department if you have any more questions or concerns.



TOTAL PETROLEUM HYDROCARBONS (TPH)

Agency for Toxic Substances and Disease Registry ToxFAQs

AGENCY FOR TOXIC SUBSTANCES AND DISEASE REGISTRY

August 1999

This fact sheet answers the most frequently asked health questions (FAQs) about total petroleum hydrocarbons (TPH). For more information, call the ATSDR Information Center at 1-888-422-8737. This fact sheet is one in a series of summaries about hazardous substances and their health effects. It's important you understand this information because this substance may harm you. The effects of exposure to any hazardous substance depend on the dose, the duration, how you are exposed, personal traits and habits, and whether other chemicals are present.

HIGHLIGHTS: TPH is a mixture of many different compounds. Everyone is exposed to TPH from many sources, including gasoline pumps, spilled oil on pavement, and chemicals used at home or work. Some TPH compounds can affect your nervous system, causing headaches and dizziness. TPH has been found in at least 23 of the 1,467 National Priorities List sites identified by the Environmental Protection Agency (EPA).

What are total petroleum hydrocarbons?

(Pronounced tot'l pə-tro'le-əm hī'drə-kär'bənz)

Total petroleum hydrocarbons (TPH) is a term used to describe a large family of several hundred chemical compounds that originally come from crude oil. Crude oil is used to make petroleum products, which can contaminate the environment. Because there are so many different chemicals in crude oil and in other petroleum products, it is not practical to measure each one separately. However, it is useful to measure the total amount of TPH at a site.

TPH is a mixture of chemicals, but they are all made mainly from hydrogen and carbon, called hydrocarbons. Scientists divide TPH into groups of petroleum hydrocarbons that act alike in soil or water. These groups are called petroleum hydrocarbon fractions. Each fraction contains many individual chemicals.

Some chemicals that may be found in TPH are hexane, jet fuels, mineral oils, benzene, toluene, xylenes, naphthalene, and fluorene, as well as other petroleum products and gasoline components. However, it is likely that samples of TPH will contain only some, or a mixture, of these chemicals.

What happens to TPH when it enters the environment?

- □ TPH may enter the environment through accidents, from industrial releases, or as byproducts from commercial or private uses.
- TPH may be released directly into water through spills or leaks.
- □ Some TPH fractions will float on the water and form surface films.
- Other TPH fractions will sink to the bottom sediments.
- Bacteria and microorganisms in the water may break down some of the TPH fractions.
- Some TPH fractions will move into the soil where they may stay for a long time.

How might I be exposed to TPH?

- Everyone is exposed to TPH from many sources.
- Breathing air at gasoline stations, using chemicals at home or work, or using certain pesticides.
- Drinking water contaminated with TPH.
- □ Working in occupations that use petroleum products.
- Living in an area near a spill or leak of petroleum products.
- **D** Touching soil contaminated with TPH.

ToxFAQs Internet address via WWW is http://www.atsdr.cdc.gov/toxfaq.html

How can TPH affect my health?

Some of the TPH compounds can affect your central nervous system. One compound can cause headaches and dizziness at high levels in the air. Another compound can cause a nerve disorder called "peripheral neuropathy," consisting of numbness in the feet and legs. Other TPH compounds can cause effects on the blood, immune system, lungs, skin, and eyes.

Animal studies have shown effects on the lungs, central nervous system, liver, and kidney from exposure to TPH compounds. Some TPH compounds have also been shown to affect reproduction and the developing fetus in animals.

How likely is TPH to cause cancer?

The International Agency for Research on Cancer (IARC) has determined that one TPH compound (benzene) is carcinogenic to humans. IARC has determined that other TPH compounds (benzo[a]pyrene and gasoline) are probably and possibly carcinogenic to humans. Most of the other TPH compounds are considered not to be classifiable by IARC.

Is there a medical test to show whether I've been exposed to TPH?

There is no medical test that shows if you have been exposed to TPH. However, there are methods to determine if you have been exposed to some TPH compounds. Exposure to kerosene can be determined by its smell on the breath or clothing. Benzene can be measured in exhaled air and a breakdown product of benzene can be measured in urine. Other TPH compounds can be measured in blood, urine, breath, and some body tissues.

Has the federal government made recommendations to protect human health?

There are no regulations or advisories specific to TPH. The following are recommendations for some of the TPH fractions and compounds:

The EPA requires that spills or accidental releases into the environment of 10 pounds or more of benzene be reported to the EPA.

The Occupational Safety and Health Administration has set an exposure limit of 500 parts of petroleum distillates per million parts of air (500 ppm) for an 8-hour workday, 40-hour workweek.

Glossary

Carcinogenicity: Ability to cause cancer.

CAS: Chemical Abstracts Service.

Immune system: Body organs and cells that fight disease.

Pesticides: Chemicals used to kill pests.

References

Agency for Toxic Substances and Disease Registry (ATSDR). 1999. Toxicological profile for total petroleum hydrocarbons (TPH). Atlanta, GA: U.S. Department of Health and Human Services, Public Health Service.

Where can I get more information? For more information, contact the Agency for Toxic Substances and Disease Registry, Division of Toxicology, 1600 Clifton Road NE, Mailstop E-29, Atlanta, GA 30333. Phone: 1-888-422-8737, FAX: 404-498-0093. ToxFAQs Internet address via WWW is http://www.atsdr.cdc.gov/toxfaq.html ATSDR can tell you where to find occupational and environmental health clinics. Their specialists can recognize, evaluate, and treat illnesses resulting from exposure to hazardous substances. You can also contact your community or state health or environmental quality department if you have any more questions or concerns.



Agency for Toxic Substances and Disease Registry ToxFAQs

This fact sheet answers the most frequently asked health questions (FAQs) about vanadium. For more information, call the ATSDR Information Center at 1-888-422-8737. This fact sheet is one in a series of summaries about hazardous substances and their health effects. It's important you understand this information because this substance may harm you. The effects of exposure to any hazardous substance depend on the dose, the duration, how you are exposed, personal traits and habits, and whether other chemicals are present.

SUMMARY: Everyone is exposed to low levels of vanadium in air, water, and food; however, most people are exposed mainly from food. Breathing high levels of vanadium may cause lung irritation, chest pain, coughing, and other effects. This chemical has been found in at least 385 of 1,416 National Priorities List sites identified by the Environmental Protection Agency.

What is vanadium?

(Pronounced və-nā/dē-əm)

Vanadium is a compound that occurs in nature as a whiteto-gray metal, and is often found as crystals. Pure vanadium has no smell. It usually combines with other elements such as oxygen, sodium, sulfur, or chloride. Vanadium and vanadium compounds can be found in the earth's crust and in rocks, some iron ores, and crude petroleum deposits.

Vanadium is mostly combined with other metals to make special metal mixtures called alloys. Vanadium in the form of vanadium oxide is a component in special kinds of steel that is used for automobile parts, springs, and ball bearings. Most of the vanadium used in the United States is used to make steel. Vanadium oxide is a yellow-orange powder, dark-gray flakes, or yellow crystals. Vanadium is also mixed with iron to make important parts for aircraft engines.

Small amounts of vanadium are used in making rubber, plastics, ceramics, and other chemicals.

What happens to vanadium when it enters the environment?

- □ Vanadium mainly enters the environment from natural sources and from the burning of fuel oils.
- □ It stays in the air, water, and soil for a long time.

- □ It does not dissolve well in water.
- □ It combines with other elements and particles.
- □ It sticks to soil sediments.
- □ Low levels have been found in plants, but it is not likely to build up in the tissues of animals.

How might I be exposed to vanadium?

- **□** Exposure to very low levels in air, water, and food.
- **□** Eating higher levels of it in certain foods.
- □ Breathing air near an industry that burns fuel oil or coal; these industries release vanadium oxide into the air.
- □ Working in industries that process it or make products containing it.
- □ Breathing contaminated air or drinking contaminated water near waste sites or landfills containing vanadium.
- □ Vanadium is not readily absorbed by the body from the stomach, gut, or contact with the skin.

How can vanadium affect my health?

Exposure to high levels of vanadium can cause harmful health effects. The major effects from breathing high levels of vanadium are on the lungs, throat, and eyes. Workers who breathed it for short and long periods sometimes had lung irritation, coughing, wheezing, chest pain, runny nose, and a

September 1995

VANADIUM

CAS # 7440-62-2



ToxFAQs Internet address via WWW is http://www.atsdr.cdc.gov/toxfaq.html

sore throat. These effects stopped soon after they stopped breathing the contaminated air. Similar effects have been observed in animal studies. No other significant health effects of vanadium have been found in people.

We do not know the health effects in people of ingesting vanadium. Animals that ingested very large doses have died. Lower, but still high levels of vanadium in the water of pregnant animals resulted in minor birth defects. Some animals that breathed or ingested vanadium over a long term had minor kidney and liver changes.

The amounts of vanadium given in these animal studies that resulted in harmful effects are much higher than those likely to occur in the environment.

How likely is vanadium to cause cancer?

The Department of Health and Human Services, the International Agency for Research on Cancer, and the Environmental Protection Agency (EPA) have not classified vanadium as to its human carcinogenicity.

No human studies are available on the carcinogenicity of vanadium. No increase in tumors was noted in a long-term animal study where the animals were exposed to vanadium in the drinking water.

Is there a medical test to show whether I've been exposed to vanadium?

There are medical tests available to measure levels of vanadium in urine and blood. These tests are not routinely performed at doctors' offices because they require special equipment, but your doctor can take samples and send them to a testing laboratory. These tests can't determine if harmful health effects will occur from the exposure to vanadium. Another indicator of high vanadium exposure in people is that their tongues may have a green color on top.

Has the federal government made recommendations to protect human health?

The EPA requires discharges or spills of 1,000 pounds or more of vanadium into the environment to be reported.

The Occupational Safety and Health Administration (OSHA) has set an exposure limit of 0.05 milligrams per cubic meter (0.05 mg/m³) for vanadium pentoxide dust and 0.1 mg/m³ for vanadium pentoxide fumes in workplace air for an 8-hour workday, 40-hour workweek.

The American Conference of Governmental Industrial Hygienists (ACGIH) has recommended an occupational exposure limit of 0.05 mg/m³ for vanadium pentoxide.

The National Institute for Occupational Safety and Health (NIOSH) has recommended that 35 mg/m³ of vanadium be considered immediately dangerous to life and health. This is the exposure level of a chemical that is likely to cause permanent health problems or death.

Glossary

Carcinogenicity: Ability to cause cancer. Ingesting: Taking food or drink into your body. Long-term: Lasting one year or longer. Milligram (mg): One thousandth of a gram.

References

Agency for Toxic Substances and Disease Registry (ATSDR). 1992. Toxicological profile for vanadium. Atlanta, GA: U.S. Department of Health and Human Services, Public Health Service.

Where can I get more information? For more information, contact the Agency for Toxic Substances and Disease Registry, Division of Toxicology, 1600 Clifton Road NE, Mailstop F-32, Atlanta, GA 30333. Phone:1-888-422-8737, FAX: 770-488-4178. ToxFAQs Internet address via WWW is http://www.atsdr.cdc.gov/toxfaq.html ATSDR can tell you where to find occupational and environmental health clinics. Their specialists can recognize, evaluate, and treat illnesses resulting from exposure to hazardous substances. You can also contact your community or state health or environmental quality department if you have any more questions or concerns.



Agency for Toxic Substances and Disease Registry ToxFAQs

This fact sheet answers the most frequently asked health questions (FAQs) about xylene. For more information, call the ATSDR Information Center at 1-888-422-8737. This fact sheet is one in a series of summaries about hazardous substances and their health effects. It's important you understand this information because this substance may harm you. The effects of exposure to any hazardous substance depend on the dose, the duration, how you are exposed, personal traits and habits, and whether other chemicals are present.

SUMMARY: Exposure to xylene occurs in the workplace and when you use paint, gasoline, paint thinners and other products that contain it. People who breathe high levels may have dizziness, confusion, and a change in their sense of balance. This substance has been found in at least 658 of the 1,430 National Priorities List sites identified by the Environmental Protection Agency (EPA).

What is xylene?

(Pronounced zī/lēn)

Xylene is a colorless, sweet-smelling liquid that catches on fire easily. It occurs naturally in petroleum and coal tar and is formed during forest fires. You can smell xylene in air at 0.08–3.7 parts of xylene per million parts of air (ppm) and begin to taste it in water at 0.53–1.8 ppm.

Chemical industries produce xylene from petroleum. It's one of the top 30 chemicals produced in the United States in terms of volume.

Xylene is used as a solvent and in the printing, rubber, and leather industries. It is also used as a cleaning agent, a thinner for paint, and in paints and varnishes. It is found in small amounts in airplane fuel and gasoline.

What happens to xylene when it enters the environment?

- □ Xylene has been found in waste sites and landfills when discarded as used solvent, or in varnish, paint, or paint thinners.
- □ It evaporates quickly from the soil and surface water into the air.

- □ In the air, it is broken down by sunlight into other less harmful chemicals.
- □ It is broken down by microorganisms in soil and water.
- □ Only a small amount of it builds up in fish, shellfish, plants, and animals living in xylene-contaminated water.

How might I be exposed to xylene?

- □ Breathing xylene in workplace air or in automobile exhaust.
- □ Breathing contaminated air.
- □ Touching gasoline, paint, paint removers, varnish, shellac, and rust preventatives that contain it.
- □ Breathing cigarette smoke that has small amounts of xylene in it.
- Drinking contaminated water or breathing air near waste sites and landfills that contain xylene.
- $\hfill\square$ The amount of xylene in food is likely to be low.

How can xylene affect my health?

Xylene affects the brain. High levels from exposure for short periods (14 days or less) or long periods (more than 1 year) can cause headaches, lack of muscle coordination, dizziness, confusion, and changes in one's sense of balance. Exposure of

XYLENE CAS # 1330-20-7



September 1996

ToxFAQs Internet home page via WWW is http://www.atsdr.cdc.gov/toxfaq.html

people to high levels of xylene for short periods can also cause irritation of the skin, eyes, nose, and throat; difficulty in breathing; problems with the lungs; delayed reaction time; memory difficulties; stomach discomfort; and possibly changes in the liver and kidneys. It can cause unconsciousness and even death at very high levels.

Studies of unborn animals indicate that high concentrations of xylene may cause increased numbers of deaths, and delayed growth and development. In many instances, these same concentrations also cause damage to the mothers. We do not know if xylene harms the unborn child if the mother is exposed to low levels of xylene during pregnancy.

How likely is xylene to cause cancer?

The International Agency for Research on Cancer (IARC) has determined that xylene is not classifiable as to its carcinogenicity in humans.

Human and animal studies have not shown xylene to be carcinogenic, but these studies are not conclusive and do not provide enough information to conclude that xylene does not cause cancer.

Is there a medical test to show whether I've been exposed to xylene?

Laboratory tests can detect xylene or its breakdown products in exhaled air, blood, or urine. There is a high degree of agreement between the levels of exposure to xylene and the levels of xylene breakdown products in the urine. However, a urine sample must be provided very soon after exposure ends because xylene quickly leaves the body. These tests are not routinely available at your doctor's office.

Has the federal government made recommendations to protect human health?

The EPA has set a limit of 10 ppm of xylene in drinking water.

The EPA requires that spills or accidental releases of xylenes into the environment of 1,000 pounds or more must be reported.

The Occupational Safety and Health Administration (OSHA) has set a maximum level of 100 ppm xylene in workplace air for an 8-hour workday, 40-hour workweek.

The National Institute for Occupational Safety and Health (NIOSH) and the American Conference of Governmental Industrial Hygienists (ACGIH) also recommend exposure limits of 100 ppm in workplace air.

NIOSH has recommended that 900 ppm of xylene be considered immediately dangerous to life or health. This is the exposure level of a chemical that is likely to cause permanent health problems or death.

Glossary

Evaporate: To change from a liquid into a vapor or a gas.Carcinogenic: Having the ability to cause cancer.CAS: Chemical Abstracts Service.ppm: Parts per million.Solvent: A liquid that can dissolve other substances.

References

Agency for Toxic Substances and Disease Registry (ATSDR). 1995. Toxicological profile for xylenes (update). Atlanta, GA: U.S. Department of Health and Human Services, Public Health Service.

Where can I get more information? For more information, contact the Agency for Toxic Substances and Disease Registry, Division of Toxicology, 1600 Clifton Road NE, Mailstop E-29, Atlanta, GA 30333. Phone:1-888-422-8737, FAX: 404-498-0093. ToxFAQs Internet address via WWW is http://www.atsdr.cdc.gov/toxfaq.html ATSDR can tell you where to find occupational and environmental health clinics. Their specialists can recognize, evaluate, and treat illnesses resulting from exposure to hazardous substances. You can also contact your community or state health or environmental quality department if you have any more questions or concerns.



ATTACHMENT B

WEST NILE VIRUS/ST. LOUIS ENCEPHALITIS PREVENTION

WEST NILE VIRUS/ST. LOUIS ENCEPHALITIS PREVENTION

The following section is based upon information provided by the CDC Division of Vector-Borne Infectious Diseases. Symptoms of West Nile Virus include fever, headache, and body aches, occasionally with skin rash and swollen lymph glands, with most infections being mild. More severe infection may be marked by headache, high fever, neck stiffness, stupor, disorientation, coma, tremors, convulsions, muscle weakness, paralysis, and, rarely, death. Most infections of St. Louis encephalitis are mild without apparent symptoms other than fever with headache. More severe infection is marked by headache, high fever, neck stiffness, stupor, disorientation, coma, tremors, occasional convulsions (especially infants) and spastic (but rarely flaccid) paralysis. The only way to avoid infection of West Nile Virus and St. Louis encephalitis is to avoid mosquito bites. To reduce the chance of mosquito contact:

- Stay indoors at dawn, dusk, and in the early evening.
- Wear long-sleeved shirts and long pants whenever you are outdoors.
- Spray clothing with repellents containing permethrin or DEET (N, N-diethyl-meta-toluamide), since mosquitoes may bite through thin clothing.
- Apply insect repellent sparingly to exposed skin. An effective repellent will contain 35% DEET. DEET in high concentrations (greater than 35%) provides no additional protection.
- Repellents may irritate the eyes and mouth.
- Whenever you use an insecticide or insect repellent, be sure to read and follow the manufacturer's directions for use, as printed on the product.

ATTACHMENT C REPORT FORMS

WEEKLY SAFETY REPORT FORM

Week Ending:	Project Name/Number:
Report Date:	Project Manager Name:
	of procedures occurring that week:
Summary of any job relate	d injuries, illnesses, or near misses that week:
	g data that week (include and sample analyses, action levels exceeded, and
Comments:	
Name:	Company:
Signature:	Title:

INCIDENT REPORT FORM

Date of Report:		
Injured:		
Employer:		
Site:	Site Loc	eation:
0	ature	Title
ACCIDENT/INCIDENT	CATEGORY (check all	that applies)
Injury	Illness	Near Miss
Property Damage	Fire	Chemical Exposure
On-site Equipment	Motor Vehicle	Electrical
Mechanical	Spill	Other
WITNESS TO ACCIDEN	T/INCIDENT:	
Name:	(Company:
Address:		Address:
Phone No.:	F	Phone No.:
Name:		Company:
Address:		Address:
Phone No :		Phone No.:
	1	· · · · · ·

SSN:	
Age:	
Time on Pre	esent Job:
	Fotolity
C C	Fatality
J RY: Dislocations	Punctures
	Punctures Radiation Burns
Dislocations	
DislocationsFaint/Dizziness	Radiation Burns
DislocationsFaint/DizzinessFractures	Radiation Burns Respiratory Allergy
 Dislocations Faint/Dizziness Fractures Frostbite 	Radiation Burns Respiratory Allergy Sprains
 Dislocations Faint/Dizziness Fractures Frostbite Heat Burns 	Radiation Burns Respiratory Allergy Sprains Toxic Resp. Exposure
 Dislocations Faint/Dizziness Fractures Frostbite Heat Burns Heat Exhaustion 	Radiation Burns Respiratory Allergy Sprains Toxic Resp. Exposure Toxic Ingestion
 Dislocations Faint/Dizziness Fractures Frostbite Heat Burns Heat Exhaustion Heat Stroke 	Radiation Burns Respiratory Allergy Sprains Toxic Resp. Exposure Toxic Ingestion Dermal Allergy
 Dislocations Faint/Dizziness Fractures Frostbite Heat Burns Heat Exhaustion Heat Stroke 	Radiation Burns Respiratory Allergy Sprains Toxic Resp. Exposure Toxic Ingestion Dermal Allergy
 Dislocations Faint/Dizziness Fractures Frostbite Heat Burns Heat Exhaustion Heat Stroke 	Radiation Burns Respiratory Allergy Sprains Toxic Resp. Exposure Toxic Ingestion Dermal Allergy
 Dislocations Faint/Dizziness Fractures Frostbite Heat Burns Heat Exhaustion Heat Stroke 	Radiation Burns Respiratory Allergy Sprains Toxic Resp. Exposure Toxic Ingestion Dermal Allergy
	Age:

PROPERTY DAMAGE:

Description of Damage:	
Cost of Damage:	\$
ACCIDENT/INCIDE	NT LOCATION:
ACCIDENT/INCIDE	NT ANALYSIS: Causative agent most directly related to accident/inciden terial, machinery, equipment, conditions)
Was weather a factor?:	
Unsafe mechanical/phy	vsical/environmental condition at time of accident/incident (Be specific):
Personal factors (Attitu	de, knowledge or skill, reaction time, fatigue):
ON-SITE ACCIDENT	TS/INCIDENTS:
Level of personal protect	ction equipment required in Site Safety Plan:
Modifications:	
Was injured using requi	ired equipment?:

If not, how did actual equipment use differ from plan?:

ACTION TAKEN TO PREVENT RECURRENCE: (Be specific. What has or will be done? When will it be done? Who is the responsible party to insure that the correction is made?

ACCIDENT/INCIDENT REPORT R	REVIEWED BY	·	
SSO Name Printed		SSO Signature	
OTHERS PARTICIPATING IN INV	ESTIGATION	:	
Signature		Title	
Signature		Title	
Signature		Title	
ACCIDENT/INCIDENT FOLLOW-	UP: Date:		
Outcome of accident/incident:			
Physician's recommendations:			
Date injured returned to work: Follow-up performed by:			
Signature	Title		

ATTACH ANY ADDITIONAL INFORMATION TO THIS FORM

ATTACHMENT D EMERGENCY HAND SIGNALS

EMERGENCY SIGNALS

In most cases, field personnel will carry portable radios for communication. If this is the case, a transmission that indicates an emergency will take priority over all other transmissions. All other site radios will yield the frequency to the emergency transmissions.

Where radio communications is not available, the following air-horn and/or hand signals will be used:

EMERGENCY HAND SIGNALS

OUT OF AIR, CAN'T BREATH!



LEAVE AREA IMMEDIATELY, NO DEBATE!

(No Picture) Grip partner's wrist or place both hands around waist

NEED ASSISTANCE!



Hands on top of head

OKAY! – I'M ALL RIGHT! - I UNDERSTAND!



Thumbs up

NO! - NEGATIVE!



APPENDIX C Schedule of Work

	MONTHS	Mar-10	Apr-10	May-10	Jun-10	Jul-10	Aug-10	Sep-10	Oct-10	Nov-10	Dec-10
TASK DESCRIPTION											
NYSDEC approval of revised RIWP											
Mobilize and conduct utility mark-outs											
Conduct soil borings, soil vapor study and deep well installations											
Well stabilization period											
Laboratory analysis of soil and soil gas samples											
Laboratory analysis of groundwater samples											
Prepare RIR											
NYSDEC comment period											
RIR revisions											
NYSDEC review and approval											
Prepare SMP; Obtain approval for excavation											
Site excavation and monitoring											

LEGEND Applicant Project Work NYSDEC Review Laboratory Analysis

AKRF, Inc. ENVIRONMENTAL CONSULTANTS

Timeline for

2477 Third Avenue, Bronx Site (BCP No. C203047)